

		OVERAL L	REG. VOTER		PARTY ID		GEN	DER		AGE CAT	EGORIES	
		Overall	Register ed	Davis	Dan	Ind /	Mala	Faala	40 += 00	20 15 44	45 to 50	CO .
UNWEIGHTED COUNT	Unweighted count	Overall 660	Voters 551	Dem 193	Rep 76	Other 324	Male 342	Female 318	18 to 29 73		45 to 59 259	60+ 194
Overall, do you think things in	Right Direction	58%		66%	32%	60%	57%	58%			54%	53%
Massachusetts are headed in the	Wrong Track	32%		25%	63%	28%	34%	31%		27%	35%	34%
right direction, or are they off on	Don't Know / Refused	10%		9%	6%	12%	9%	11%			11%	13%
the wrong track?	Total	660		208	86	300	314	346				178
Favorables - Charlie Baker	Favorable	66%	66%	64%	57%	69%	68%	65%	58%	69%	67%	69%
	Unfavorable	15%		12%	31%	12%	18%	13%		16%	16%	12%
	Heard of / Undecided	14%	14%	19%	8%	12%	10%	16%	18%	11%	15%	11%
	Never heard of	5%	3%	5%	4%	6%	3%	6%	4%	5%	2%	7%
	Refused	%	0%	0%	0%	%	0%	%	0%	0%	1%	0%
	Total	660	491	208	86	300	314	346	145	158	178	178
Favorables - Elizabeth Warren	Favorable	43%	43%	78%	8%	31%	38%	48%	47%	47%	37%	43%
	Unfavorable	42%	45%	12%	91%	48%	48%	37%	35%	38%	50%	43%
	Heard of / Undecided	12%	9%	7%	1%	17%	11%	12%	16%	13%	9%	11%
	Never heard of	3%	3%	2%	0%	4%	2%	3%	2%	2%	4%	3%
	Refused	0%	0%	0%	0%	0%	0%	0%	0%	0%	0%	0%
	Total	660	491	208	86	300	314	346	145	158	178	178
Favorables - Bill Weld	Favorable	33%	32%	31%	25%	34%	37%	29%	13%	19%	42%	52%
	Unfavorable	15%	18%	12%	24%	15%	17%	13%	10%	10%	18%	21%
	Heard of / Undecided	19%	18%	17%	16%	20%	14%	23%	12%	27%	20%	15%
	Never heard of	33%	32%	41%	35%	31%	31%	35%	64%	44%	20%	12%
	Refused	%	%	0%	0%	%	1%	0%	1%	1%	0%	0%
	Total	660	491	208	86	300	314	346	145	158	178	178
Favorables - Donald Trump	Favorable	26%	29%	6%	74%	26%	36%	16%	18%	18%	34%	31%
	Unfavorable	65%	64%	91%	19%	61%	51%	77%	73%	72%	56%	61%
	Heard of / Undecided	9%	6%	3%	8%	13%	12%	6%	9%	10%	10%	6%
	Never heard of	0%	0%	0%	0%	0%	0%	0%	0%	0%	0%	0%
	Refused	1%		%	0%	%	1%	1%		1%	1%	1%
	Total	660	491	208	86	300	314	346	145	158	178	178

		OVERAL L		PART	Y AND GE	NDER			AGE AND) GENDER	
		Overall	Dem men	Dem women	Republic ans	Ind men	Ind women	Men age 18-44	Women age 18- 44	Men age 45+	Women age 45+
UNWEIGHTED COUNT	Unweighted count	660	87	106	76	167	146	44	162		<u> </u>
Overall, do you think things in	Right Direction	58%	68%	64%	32%	65%	56%	57%	65%	63%	51%
Massachusetts are headed in the	Wrong Track	32%	23%	27%	63%	25%	30%	36%	27%	32%	35%
right direction, or are they off on	Don't Know / Refused	10%	9%	9%	6%	10%	14%	6%	8%	5%	14%
the wrong track?	Total	660	85	123	86	142	152	71	232	84	272
Favorables - Charlie Baker	Favorable	66%	66%	63%	57%	73%	65%	62%	64%	70%	67%
	Unfavorable	15%	12%	12%	31%	14%	11%	23%	16%	16%	13%
	Heard of / Undecided	14%	16%	21%	8%	9%	16%	15%	14%	11%	13%
	Never heard of	5%	6%	4%	4%	4%	8%	0%	6%	3%	6%
	Refused	%	0%	0%	0%	0%	1%	0%	0%	0%	%
	Total	660	85	123	86	142	152	71	232	84	272
Favorables - Elizabeth Warren	Favorable	43%	71%	83%	8%	35%	26%	36%	50%	30%	43%
	Unfavorable	42%	13%	12%	91%	49%	47%	39%	36%	57%	43%
	Heard of / Undecided	12%	13%	3%	1%	13%	21%	25%	11%	7%	11%
	Never heard of	3%	4%	2%	0%	3%	6%	1%	3%	6%	3%
	Refused	0%	0%	0%	0%	0%	0%	0%	0%	0%	0%
	Total	660	85	123	86	142	152	71	232	84	272
Favorables - Bill Weld	Favorable	33%	37%	26%	25%	38%	29%	19%	16%	56%	44%
	Unfavorable	15%	13%	11%	24%	16%	14%	8%	10%	19%	20%
	Heard of / Undecided	19%	9%	23%	16%	18%	22%	7%	24%	12%	19%
	Never heard of	33%	41%	41%	35%	28%	35%	66%	50%	12%	17%
	Refused	%	0%	0%	0%	1%	0%	1%	%	0%	0%
	Total	660	85	123	86	142	152	71	232	84	272
Favorables - Donald Trump	Favorable	26%	9%	3%	74%	32%	19%	27%	15%	44%	29%
	Unfavorable	65%	83%	96%	19%	51%	70%	55%	77%	43%	63%
	Heard of / Undecided	9%	8%	0%	8%	17%	10%	18%	7%	12%	7%
	Never heard of	0%	0%	0%	0%	0%	0%	0%	0%	0%	0%
	Refused	1%	0%	1%	0%	1%	0%	0%	%	1%	1%
	Total	660	85	123	86	142	152	71	232	84	272



		1	Ĭ		Ī							
		OVERAL										
		L		CE		EDUCATION	ON LEVEL	_		INCOME	RANGES	
			White /		High	Some college,	College					
		Overall	Caucasia n	All others	School or less	no degree		Advance d degree	< \$25k	\$25k to < \$75k	\$75k to < \$150k	\$150k +
UNWEIGHTED COUNT	Unweighted count	660		103		<u> </u>		165				135
Overall, do you think things in	Right Direction	58%	59%	57%	50%	52%	70%	70%			61%	63%
Massachusetts are headed in the	Wrong Track	32%	32%	32%	38%	40%	22%	19%	29%	31%	31%	31%
right direction, or are they off on	Don't Know / Refused	10%	9%	11%	12%	8%	9%	11%	16%	11%	8%	7%
the wrong track?	Total	660	489	148	232	173	146	104	112	193	175	103
Favorables - Charlie Baker	Favorable	66%	69%	60%	61%	70%	67%	73%	66%	65%	70%	70%
	Unfavorable	15%	16%	11%	18%	13%	15%	14%	7%	16%	12%	22%
	Heard of / Undecided	14%	12%	19%	13%	14%	15%	11%	18%	13%	16%	8%
	Never heard of	5%	3%	10%	8%	3%	3%	3%	9%	6%	2%	%
	Refused	%	%	0%	0%	0%	1%	0%	0%	%	0%	0%
	Total	660	489	148	232	173	146	104	112	193	175	103
Favorables - Elizabeth Warren	Favorable	43%	39%	60%	38%	38%	50%	54%	51%	49%	40%	42%
	Unfavorable	42%	48%	20%	40%	50%	42%	34%	25%	37%	49%	52%
	Heard of / Undecided	12%	12%	12%	18%	10%	7%	9%	20%	12%	9%	3%
	Never heard of	3%	1%	7%	5%	2%	1%	2%	4%	3%	1%	3%
	Refused	0%	0%	0%	0%	0%	0%	0%	0%	0%	0%	0%
	Total	660	489	148	232	173	146	104	112	193	175	103
Favorables - Bill Weld	Favorable	33%	37%	21%	34%	33%	31%	34%	34%	31%	37%	32%
	Unfavorable	15%	17%	7%	16%	14%	12%	20%	5%	15%	19%	15%
	Heard of / Undecided	19%	18%	21%	15%	16%	21%	27%	9%	22%	18%	23%
	Never heard of	33%	28%	52%	36%	37%	36%	18%	51%	32%	26%	29%
	Refused	%	%	0%	0%	0%	1%	1%	0%	0%	0%	1%
	Total	660	489	148	232	173	146	104	112	193	175	103
Favorables - Donald Trump	Favorable	26%	30%	9%	31%	26%	20%	22%	26%	16%	27%	36%
	Unfavorable	65%	61%	82%	60%	62%	75%	66%	61%	74%	63%	60%
	Heard of / Undecided	9%	9%	9%	8%	11%	4%	12%	12%	10%	8%	
	Never heard of	0%	0%	0%	0%	0%	0%	0%	0%	0%	0%	
	Refused	1%	1%	%	1%	0%	1%	0%	1%	%	2%	
	Total	660	489	148	232	173	146	104	112	193	175	103

		OVERAL L		REG	IONS		FAV - TRUMP	FAV - BAKER	FAV - WARRE N
		Overall		Southeas	Outer Boston Suburbs	Boston / Inner	Total	Total	Total
UNWEIGHTED COUNT	Unweighted count	Overall 660	MA 179	t MA 96	228	Suburbs 157	favorable 193	467	favorable 271
Overall, do you think things in	Right Direction	58%	54%	52%	63%	58%	35%	67%	
Massachusetts are headed in the	Wrong Track	32%	33%	40%	28%	32%	56%	23%	
right direction, or are they off on	Don't Know / Refused	10%	13%	8%	9%	10%	9%	9%	
the wrong track?	Total	660	168	84	219	189	170	437	286
Favorables - Charlie Baker	Favorable	66%	68%	67%	68%	62%	60%	100%	73%
	Unfavorable	15%	13%	10%	16%	20%	26%	0%	
	Heard of / Undecided	14%	11%	16%	13%	16%	11%	0%	
	Never heard of	5%	8%	6%	3%	2%	3%	0%	3%
	Refused	%	1%	0%	0%	0%	0%	0%	%
	Total	660	168	84	219	189	170	437	286
Favorables - Elizabeth Warren	Favorable	43%	38%	26%	41%	58%	13%	47%	100%
	Unfavorable	42%	44%	54%	45%	31%	82%	44%	0%
	Heard of / Undecided	12%	13%	17%	12%	8%	3%	8%	0%
	Never heard of	3%	5%	3%	1%	3%	2%	1%	0%
	Refused	0%	0%	0%	0%	0%	0%	0%	0%
	Total	660	168	84	219	189	170	437	286
Favorables - Bill Weld	Favorable	33%	33%	29%	33%	34%	25%	43%	41%
	Unfavorable	15%	11%	19%	16%	16%	36%	12%	10%
	Heard of / Undecided	19%	17%	17%	23%	17%	13%	18%	19%
	Never heard of	33%	40%	34%	28%	33%	26%	27%	30%
	Refused	%	0%	1%	0%	1%	0%	%	0%
	Total	660	168	84	219	189	170	437	286
Favorables - Donald Trump	Favorable	26%	26%	29%	28%	22%	100%	23%	8%
	Unfavorable	65%	65%	57%	64%	69%	0%	67%	87%
	Heard of / Undecided	9%	9%	12%	8%	8%	0%	9%	5%
	Never heard of	0%	0%	0%	0%	0%	0%	0%	
	Refused	1%	%	1%	1%	%	0%	1%	%
	Total	660	168	84	219	189	170	437	286



		OVERAL L	HAVE COVER		TAKE DR	UG NOW	ADDIC KNO SOME	_	-	OS: HOW
			COVER	KAGE!	/ RECE	INTLT?	SOME	ONE?	Crisis /	Minor / not really a
		Overall	Yes	No	Yes	No	Yes	No	problem	problem
UNWEIGHTED COUNT	Unweighted count	660	579	73		_	352	305		
Overall, do you think things in	Right Direction	58%	59%	51%		58%	56%	61%		
Massachusetts are headed in the right direction, or are they off on	Wrong Track	32%	31%	41%		33%	36%	27%		
the wrong track?	Don't Know / Refused	10%	10%	7%	10%	9%	8%	12%	10%	8%
and wrong adox:	Total	660	549	96	508	150	376	280	603	46
Favorables - Charlie Baker	Favorable	66%	67%	57%	66%	67%	65%	69%	66%	66%
	Unfavorable	15%	16%	13%	16%	13%	16%	14%	16%	7%
	Heard of / Undecided	14%	13%	18%	12%	17%	15%	12%	14%	11%
	Never heard of	5%	4%	12%	5%	2%	5%	5%	4%	16%
	Refused	%	%	0%	%	0%	%	0%	%	0%
	Total	660	549	96	508	150	376	280	603	3 46
Favorables - Elizabeth Warren	Favorable	43%	44%	36%	43%	44%	39%	50%	43%	50%
	Unfavorable	42%	43%	37%	43%	39%	46%	37%	44%	27%
	Heard of / Undecided	12%	10%	21%	11%	15%	13%	9%	11%	15%
	Never heard of	3%	2%	7%	3%	1%	2%	4%	2%	9%
	Refused	0%	0%	0%	0%	0%	0%	0%	0%	0%
	Total	660	549	96	508	150	376	280	603	46
Favorables - Bill Weld	Favorable	33%	35%	17%	35%	27%	30%	36%	33%	33%
	Unfavorable	15%	15%	19%	16%	12%	15%	16%	16%	6%
	Heard of / Undecided	19%	21%	10%	20%	14%	19%	18%	19%	12%
	Never heard of	33%	29%	53%	29%	47%	36%	30%	31%	50%
	Refused	%	%	0%	%	0%	1%	0%	%	0%
	Total	660	549	96	508	150	376	280	603	3 46
Favorables - Donald Trump	Favorable	26%	25%	33%	25%	28%	26%	26%	25%	30%
	Unfavorable	65%	66%	57%	67%	58%	65%	65%	66%	57%
	Heard of / Undecided	9%	8%	10%	7%	14%	8%	9%	8%	14%
	Never heard of	0%	0%	0%	0%	0%	0%	0%	0%	0%
	Refused	1%	1%	0%	1%	%	1%	%	1%	0%
	Total	660	549	96	508	150	376	280		3 46



		OVERAL L	REG. VOTER		PARTY ID		GEN	DER		AGE CAT	EGORIES	
		Overall	Register ed Voters	Dem	Rep	Ind / Other	Male	Female	18 to 20	30 to 44	45 to 59	60+
UNWEIGHTED COUNT	Unweighted count	660		193	76		342	318			259	194
Favorables - Seth Moulton	Favorable	20%	20%	26%	14%	16%	21%	20%			20%	24%
	Unfavorable	13%		6%	32%	13%	15%	12%	13%	8%	16%	15%
	Heard of / Undecided	20%	22%	22%	16%	21%	15%	25%	12%	19%	29%	18%
	Never heard of	45%	42%	44%	38%	49%	47%	43%	55%	54%	34%	40%
	Refused	1%	1%	1%	1%	1%	2%	%	0%	1%	1%	3%
	Total	660	491	208	86	300	314	346	145	158	178	178
Favorables - Pharmaceutical	Favorable	19%	18%	19%	20%	20%	22%	16%	30%	11%	18%	18%
companies	Unfavorable	61%	62%	61%	58%	60%	62%	60%	53%	64%	66%	60%
	Heard of / Undecided	16%	17%	18%	17%	16%	14%	18%	14%	25%	11%	17%
	Never heard of	2%	2%	2%	2%	2%	1%	3%	1%	0%	3%	4%
	Refused	2%	2%	1%	3%	2%	1%	3%	2%	1%	2%	2%
	Total	660	491	208	86	300	314	346	145	158	178	178
Do you believe that President	Yes he should	47%	48%	70%	8%	42%	31%	62%	54%	51%	37%	49%
Trump should be impeached and	No he should not	46%	47%	21%	91%	50%	60%	33%	36%	42%	56%	47%
removed from office, or not?	Don't Know / Refused	7%	5%	9%	1%	8%	9%	5%	10%	8%	7%	4%
	Total	660	491	208	86	300	314	346	145	158	178	178
PROBLEMS WITH HEALTH	Major problem	74%	73%	74%	65%	75%	70%	77%	68%	74%	79%	73%
CARE: The cost of health	Minor problem	16%	16%	18%	19%	15%	19%	14%	22%	18%	14%	13%
insurance	Not a problem	8%	9%	6%	15%	8%	10%	6%	7%	6%	6%	11%
	Don't Know / Refused	2%	2%	2%	1%	2%	1%	3%	3%	1%	1%	3%
	Total	660	491	208	86	300	314	346	145	158	178	178
PROBLEMS WITH HEALTH	Major problem	57%	58%	63%	53%	53%	52%	61%	58%	59%	63%	48%
CARE: The complexity of	Minor problem	25%	26%	25%	27%	26%	27%	23%	34%	27%	21%	18%
navigating the health care system	Not a problem	14%	13%	8%	17%	16%	18%	9%	8%	11%	13%	21%
	Don't Know / Refused	5%	3%	4%	2%	5%	3%	7%	0%		3%	12%
	Total	660	491	208	86	300	314	346	145	158	178	178

		OVERAL									
		L		PART	Y AND GE	NDER			AGE AND	GENDER	
		Overall	Dem men	Dem women	Republic ans	Ind men	Ind women	Men age 18-44	Women age 18-	Men age 45+	Women age 45+
UNWEIGHTED COUNT	Unweighted count	660	87	106	76	167	146	44	162		314
Favorables - Seth Moulton	Favorable	20%	27%	25%	14%	20%	12%	21%	18%	26%	21%
	Unfavorable	13%	7%	6%	32%	11%	15%	6%	12%	19%	15%
	Heard of / Undecided	20%	13%	29%	16%	17%	25%	11%	17%	18%	25%
	Never heard of	45%	52%	39%	38%	50%	48%	63%	52%	35%	38%
	Refused	1%	2%	%	1%	1%	0%	0%	%	2%	2%
	Total	660	85	123	86	142	152	71	232	84	272
Favorables - Pharmaceutical	Favorable	19%	23%	16%	20%	22%	19%	28%	18%	23%	16%
companies	Unfavorable	61%	58%	63%	58%	64%	56%	53%	60%	63%	63%
	Heard of / Undecided	16%	18%	18%	17%	13%	18%	16%	20%	13%	14%
	Never heard of	2%	1%	3%	2%	0%	4%	2%	0%	1%	4%
	Refused	2%	0%	1%	3%	1%	3%	1%	2%	0%	2%
	Total	660	85	123	86	142	152	71	232	84	272
Do you believe that President	Yes he should	47%	59%	78%	8%	27%	56%	31%	59%	20%	50%
Trump should be impeached and	No he should not	46%	27%	16%	91%	64%	37%	48%	36%	75%	44%
removed from office, or not?	Don't Know / Refused	7%	14%	6%	1%	9%	7%	20%	5%	5%	5%
	Total	660	85	123	86	142	152	71	232	84	272
	Major problem	74%	67%	79%	65%	75%	75%	73%	70%	75%	76%
CARE: The cost of health	Minor problem	16%	28%	12%	19%	14%	15%	18%	20%	19%	12%
insurance	Not a problem	8%	5%	6%	15%	9%	7%	7%	7%	6%	9%
	Don't Know / Refused	2%	0%	3%	1%	1%	4%	1%	3%	1%	2%
	Total	660	85	123	86	142	152	71	232	84	272
PROBLEMS WITH HEALTH	Major problem	57%	54%	70%	53%	50%	56%	44%	63%	57%	55%
CARE: The complexity of	Minor problem	25%	31%	20%	27%	28%	24%	43%	26%	25%	18%
navigating the health care system	Not a problem	14%	13%	5%	17%	19%	14%	13%	9%	16%	17%
i No	Don't Know / Refused	5%	2%	5%	2%	4%	6%	0%	2%	2%	10%
	Total	660	85	123	86	142	152	71	232	84	272



		OVERAL L		\CE		EDUCATI	ON LEVEL			INCOME	RANGES	
			White / Caucasia		High School or		U	Advance			\$75k to <	
LINIME IOUTED COUNT	<u> </u>	Overall	n	All others		degree	(BA/BS)	d degree	< \$25k	\$75k	\$150k	\$150k +
UNWEIGHTED COUNT	Unweighted count	660		103			207	165				135
Favorables - Seth Moulton	Favorable	20%		13%	14%	23%	20%	33%	21%		19%	28%
	Unfavorable	13%		11%	11%		13%	20%	3%		13%	20%
	Heard of / Undecided	20%		15%	20%	17%	21%	25%	10%		24%	
	Never heard of	45%		61%	53%	49%	45%	22%	64%		41%	
	Refused	1%		1%			1%	1%	2%		2%	
	Total	660		148		173	146	104	112		175	
Favorables - Pharmaceutical	Favorable	19%	17%	25%	21%	16%	18%	19%	27%	18%	14%	
companies	Unfavorable	61%	65%	52%	56%	65%	65%	61%	47%	68%	66%	61%
	Heard of / Undecided	16%	15%	21%	16%	18%	14%	19%	15%	13%	17%	16%
	Never heard of	2%	1%	1%	5%	%	1%	%	7%	%	1%	0%
	Refused	2%	2%	1%	3%	%	2%	1%	4%	1%	1%	0%
	Total	660	489	148	232	173	146	104	112	193	175	103
Do you believe that President	Yes he should	47%	45%	58%	52%	40%	50%	43%	53%	58%	41%	39%
Trump should be impeached and	No he should not	46%	49%	31%	47%	52%	40%	44%	46%	32%	54%	55%
removed from office, or not?	Don't Know / Refused	7%	6%	11%	1%	8%	11%	13%	1%	10%	5%	6%
	Total	660	489	148	232	173	146	104	112	193	175	103
PROBLEMS WITH HEALTH	Major problem	74%	74%	74%	72%	76%	78%	69%	74%	74%	74%	79%
CARE: The cost of health	Minor problem	16%	16%	18%	17%	17%	11%	22%	13%	19%	12%	15%
insurance	Not a problem	8%	8%	5%	9%	6%	8%	8%	11%	6%	11%	6%
	Don't Know / Refused	2%	2%	2%	2%	1%	4%	1%	2%	1%	4%	0%
	Total	660	489	148	232	173	146	104	112	193	175	103
PROBLEMS WITH HEALTH	Major problem	57%	55%	67%	54%	55%	60%	60%	58%	59%	56%	57%
CARE: The complexity of	Minor problem	25%		24%	22%	26%	29%	22%	20%	25%	28%	26%
navigating the health care system	Not a problem	14%		7%	16%	15%	9%	12%	17%		15%	
	Don't Know / Refused	5%		2%			1%	6%	6%		2%	
	Total	660				173		104	112			



Favorables - Seth Moulton Fa Ur He Ne Re To Favorables - Pharmaceutical Favorables - Seth Moulton Favorables - Seth Moul	Inweighted count avorable Infavorable leard of / Undecided lever heard of tefused	OVERAL L Overall 660 20% 13% 20% 45% 1%	Western / Central MA 179 11% 9% 16% 64%	REG Southeas t MA 96 19% 9%	ONS Outer Boston Suburbs 228 25%	Boston / Inner Suburbs 157 24%	FAV - TRUMP Total favorable 193 13%	FAV - BAKER Total favorable	FAV - WARRE N Total favorable
Favorables - Seth Moulton Fa Ur He Ne Re To Favorables - Pharmaceutical Favorables - Favorables - Favorables	avorable Infavorable Ideard of / Undecided Ideard of Ideard of Ideard of Ideard of Ideard of Ideard of	Coverall 660 20% 13% 20% 45%	/ Central MA 179 11% 9% 16%	Southeas t MA 96 19% 9%	Outer Boston Suburbs 228 25%	Inner Suburbs 157	TRUMP Total favorable 193	Total favorable 467	N Total favorable
Favorables - Seth Moulton Fa Ur He Ne Re To Favorables - Pharmaceutical Favorables - Favorables - Favorables	avorable Infavorable Ideard of / Undecided Ideard of Ideard of Ideard of Ideard of Ideard of Ideard of	660 20% 13% 20% 45%	/ Central MA 179 11% 9% 16%	Southeas t MA 96 19% 9%	Outer Boston Suburbs 228 25%	Inner Suburbs 157	favorable 193	favorable 467	favorable
Favorables - Seth Moulton Fa Ur He Ne Re To Favorables - Pharmaceutical Favorables - Favorables - Favorables	avorable Infavorable Ideard of / Undecided Ideard of Ideard of Ideard of Ideard of Ideard of Ideard of	660 20% 13% 20% 45%	/ Central MA 179 11% 9% 16%	t MA 96 19% 9%	Boston Suburbs 228 25%	Inner Suburbs 157	favorable 193	favorable 467	favorable
Favorables - Seth Moulton Fa Ur He Ne Re To Favorables - Pharmaceutical Favorables - Favorables - Favorables	avorable Infavorable Ideard of / Undecided Ideard of Ideard of Ideard of Ideard of Ideard of Ideard of	660 20% 13% 20% 45%	MA 179 11% 9% 16%	t MA 96 19% 9%	Suburbs 228 25%	Suburbs 157	favorable 193	favorable 467	favorable
Favorables - Seth Moulton Fa Ur He Ne Re To Favorables - Pharmaceutical Favorables - Favorables - Favorables	avorable Infavorable Ideard of / Undecided Ideard of Ideard of Ideard of Ideard of Ideard of Ideard of	660 20% 13% 20% 45%	179 11% 9% 16%	96 19% 9%	228 25%	157	193	467	
Favorables - Seth Moulton Fa Ur He Ne Re To Favorables - Pharmaceutical Favorables - Favorables - Favorables	avorable Infavorable Ideard of / Undecided Ideard of Ideard of Ideard of Ideard of Ideard of Ideard of	20% 13% 20% 45%	11% 9% 16%	19% 9%	25%				271
Un He Ne Re To Favorables - Pharmaceutical Fa	Infavorable leard of / Undecided lever heard of Refused Total	13% 20% 45%	9% 16%	9%		24%	13%	0501	
He Ne Re To Favorables - Pharmaceutical Fa	leard of / Undecided lever heard of defused fotal	20% 45%	16%		470/		,.	25%	31%
Re To Favorables - Pharmaceutical Fa	lever heard of Refused Total	45%		22%	17%	14%	29%	9%	7%
Re To Favorables - Pharmaceutical Fa	Refused otal		64%	70 کے	23%	19%	17%	23%	19%
To Favorables - Pharmaceutical Fa	otal	1%	5 170	50%	33%	41%	40%	42%	43%
Favorables - Pharmaceutical Fa			0%	1%	2%	2%	1%	2%	1%
		660	168	84	219	189	170	437	286
	avorable	19%	22%	14%	17%	21%	22%	20%	19%
companies	Infavorable	61%	62%	61%	61%	61%	62%	59%	63%
He	leard of / Undecided	16%	12%	19%	20%	15%	11%	17%	15%
Ne	lever heard of	2%	3%	2%	1%	2%	2%	2%	2%
Re	Refused	2%	1%	5%	2%	1%	3%	1%	1%
То	otal	660	168	84	219	189	170	437	286
Do you believe that President Ye	es he should	47%	48%	35%	47%	52%	2%	46%	70%
	lo he should not	46%	46%	60%	46%	40%	96%	47%	20%
removed from office, or not?	on't Know / Refused	7%	6%	5%	7%	9%	3%	7%	9%
То	otal	660	168	84	219	189	170	437	286
PROBLEMS WITH HEALTH Ma	lajor problem	74%	70%	67%	79%	74%	69%	71%	75%
CARE: The cost of health Mi	linor problem	16%	16%	22%	15%	17%	17%	18%	17%
insurance No	lot a problem	8%	12%	9%	6%	6%	13%	10%	6%
Do	Oon't Know / Refused	2%	2%	1%	1%	3%	2%	2%	2%
То	otal	660	168	84	219	189	170	437	286
PROBLEMS WITH HEALTH Ma	lajor problem	57%	54%	54%	58%	59%	49%	53%	60%
CARE: The complexity of Mi	linor problem	25%	19%	34%	27%	23%	23%	27%	26%
navigating the health care system No	lot a problem	14%	22%	9%	11%	10%	24%	16%	9%
	on't Know / Refused	5%	5%	4%	4%	7%	4%	4%	5%
То	otal	660	168	84	219	189	170	437	286

		OVERAL L	HAVE COVEF		TAKE DR / RECE		ADDIC KNO SOME	WC	OPIOID SERI	
									Crisis /	Minor / not really a
		Overall	Yes	No	Yes	No	Yes	No	problem	problem
UNWEIGHTED COUNT	Unweighted count	660	579	73	513	143	352	305	607	42
Favorables - Seth Moulton	Favorable	20%	22%	16%	21%	17%	19%	22%	21%	12%
	Unfavorable	13%	14%	13%	13%	12%	13%	14%	13%	10%
	Heard of / Undecided	20%	23%	3%	22%	13%	18%	23%	20%	20%
	Never heard of	45%	40%	66%	42%	58%	49%	39%	44%	54%
	Refused	1%	1%	2%	1%	0%	1%	1%	1%	3%
	Total	660	549	96	508	150	376	280	603	46
Favorables - Pharmaceutical	Favorable	19%	19%	16%	18%	21%	17%	21%	17%	34%
companies	Unfavorable	61%	63%	51%	63%	55%	64%	57%	63%	40%
	Heard of / Undecided	16%	15%	24%	15%	22%	15%	18%	17%	15%
	Never heard of	2%	2%	4%	2%	2%	2%	2%	1%	11%
	Refused	2%	1%	5%	2%	1%	1%	2%	2%	0%
	Total	660	549	96	508	150	376	280	603	46
Do you believe that President	Yes he should	47%	48%	44%	52%	31%	48%	46%	48%	45%
Trump should be impeached and	No he should not	46%	46%	49%	44%	52%	46%	46%	46%	37%
removed from office, or not?	Don't Know / Refused	7%	6%	8%	4%	17%	6%	9%	6%	18%
	Total	660	549	96	508	150	376	280	603	46
PROBLEMS WITH HEALTH	Major problem	74%	72%	81%	74%	73%	76%	70%	76%	54%
CARE: The cost of health	Minor problem	16%	18%	9%	16%	19%	16%	18%	15%	30%
insurance	Not a problem	8%	8%	10%	8%	7%	7%	9%	7%	14%
	Don't Know / Refused	2%	2%	%	2%	1%	1%	3%	2%	2%
	Total	660	549	96	508	150	376	280	603	46
PROBLEMS WITH HEALTH	Major problem	57%	57%	52%	57%	56%	60%	53%	58%	47%
CARE: The complexity of	Minor problem	25%	25%	23%	23%	30%	25%	25%	24%	32%
navigating the health care system	Not a problem	14%	14%	13%	14%	12%	13%	15%	13%	14%
	Don't Know / Refused	5%	4%	12%	6%	2%	2%	8%	4%	7%
	Total	660	549	96	508	150	376	280	603	46

In general, do you think the cost

reasonable or unreasonable?

of prescription drugs is

OVERAL REG. **VOTER** PARTY ID **GENDER** AGE CATEGORIES Register ed Ind / Overall Voters Dem Other 18 to 29 30 to 44 45 to 59 60+ Rep Male Female UNWEIGHTED COUNT Unweighted count 660 551 193 76 324 342 318 73 133 259 194 61% 72% 59% 73% PROBLEMS WITH HEALTH Major problem 67% 66% 68% 61% 65% 71% 62% CARE: The cost of prescription Minor problem 19% 19% 20% 18% 20% 22% 17% 35% 14% 14% 16% drugs Not a problem 11% 12% 9% 21% 11% 14% 9% 4% 13% 10% 17% Don't Know / Refused 3% 3% 3% 1% 3% 4% 2% 2% 2% 2% 5% Total 660 491 208 86 300 314 346 145 158 178 178 PROBLEMS WITH HEALTH 38% 41% 41% 41% 37% 34% 42% 45% 35% 42% 31% Major problem CARE: Long waits to see a Minor problem 31% 32% 36% 21% 30% 30% 32% 38% 38% 31% 18% specialist Not a problem 23% 22% 18% 35% 23% 29% 17% 10% 17% 22% 39% Don't Know / Refused 6% 5% 4% 11% 7% 9% 8% 10% 5% 11% 8% Total 660 491 208 86 300 314 346 145 158 178 178 PROBLEMS WITH HEALTH Major problem 56% 55% 60% 51% 54% 52% 60% 57% 52% 58% 58% CARE: Health insurance is too Minor problem 23% 23% 20% 25% 27% 26% 21% 19% 31% 25% 18% confusing Not a problem 18% 20% 18% 23% 16% 20% 16% 21% 15% 16% 20% 5% Don't Know / Refused 3% 2% 2% 3% 2% 3% 3% 2% % Total 660 491 208 86 300 314 346 145 158 178 178 PROBLEMS WITH HEALTH Major problem 57% 58% 61% 55% 55% 49% 63% 51% 64% 57% 54% CARE: Not enough things are 27% 26% 25% 24% 26% 32% 22% 39% 24% 24% 22% Minor problem covered by insurance 17% 12% Not a problem 12% 12% 8% 15% 15% 10% 7% 10% 19% Don't Know / Refused 4% 3% 6% 4% 3% 3% 5% 4% 3% 6% 4% Total 660 491 208 86 300 314 346 145 158 178 178

20%

76%

4%

660

19%

77%

4%

491

14%

81%

5%

208

32%

67%

1%

86

22%

74%

4%

300

21%

75%

4%

314

19%

77%

5%

346

22%

73%

5%

145

18%

78%

3%

158

21%

77%

3%

178

Reasonable

Total

Unreasonable

Don't Know / Refused

19%

74%

6%

178



		1									
		OVERAL									
				PART	Y AND GE	NDER			AGE AND	GENDER	ı
		Overall	Dem men	Dem women	Republic ans	Ind men	Ind women	Men age 18-44	Women age 18- 44	Men age 45+	Women age 45+
UNWEIGHTED COUNT	Unweighted count	660	87	106	76	167	146	44	162	139	314
PROBLEMS WITH HEALTH	Major problem	67%	67%	68%	61%	59%	71%	59%	68%	65%	68%
CARE: The cost of prescription	Minor problem	19%	20%	21%	18%	25%	16%	29%	22%	18%	14%
drugs	Not a problem	11%	8%	10%	21%	13%	10%	8%	9%	14%	14%
	Don't Know / Refused	3%	6%	1%	1%	4%	3%	4%	1%	3%	4%
	Total	660	85	123	86	142	152	71	232	84	272
PROBLEMS WITH HEALTH	Major problem	38%	39%	43%	41%	33%	41%	43%	38%	32%	38%
CARE: Long waits to see a	Minor problem	31%	36%	36%	21%	30%	30%	32%	40%	32%	22%
specialist	Not a problem	23%	23%	15%	35%	29%	16%	17%	12%	29%	31%
	Don't Know / Refused	8%	3%	7%	4%	8%	13%	7%	9%	6%	8%
	Total	660	85	123	86	142	152	71	232	84	272
PROBLEMS WITH HEALTH	Major problem	56%	52%	66%	51%	54%	54%	43%	57%	61%	57%
CARE: Health insurance is too	Minor problem	23%	31%	13%	25%	24%	29%	25%	25%	20%	22%
confusing	Not a problem	18%	17%	19%	23%	18%	14%	25%	16%	18%	18%
	Don't Know / Refused	3%	1%	2%	%	4%	3%	7%	1%	1%	3%
	Total	660	85	123	86	142	152	71	232	84	272
PROBLEMS WITH HEALTH	Major problem	57%	57%	64%	55%	50%	61%	40%	63%	47%	59%
CARE: Not enough things are	Minor problem	27%	32%	21%	24%	29%	23%	50%	25%	32%	21%
covered by insurance	Not a problem	12%	10%	7%	17%	18%	12%	10%	8%	15%	16%
	Don't Know / Refused	4%	1%	8%	4%	3%	4%	0%	4%	6%	5%
	Total	660	85	123	86	142	152	71	232	84	272
In general, do you think the cost	Reasonable	20%	14%	13%	32%	18%	25%	30%	17%	19%	20%
prescription drugs is	Unreasonable	76%	81%	81%	67%	80%	69%	67%	78%	79%	74%
reasonable or unreasonable?	Don't Know / Refused	4%	5%	6%	1%	2%	6%	3%	5%	1%	6%
	Total	660	85	123	86	142	152	71	232	84	272

			1		I							
		OVERAL										
		L	R.A	CE		EDUCATION	ON LEVEL	_		INCOME	RANGES	
						Some						
			White /		High	college,	College					
		l	Caucasia		School or		J	Advance		\$25k to <		
UNWEIGHTED COUNT	Il lavori alata di cavort	Overall 660	n 528	All others		degree 144	(BA/BS) 207	d degree 165	< \$25k	\$75k 164	\$150k	\$150k +
	Unweighted count			103							197	135
PROBLEMS WITH HEALTH CARE: The cost of prescription	Major problem	67%		62%	65%		68%	66%			67%	
drugs	Minor problem	19%	18%	22%	20%	18%	20%	17%	21%	16%	21%	
	Not a problem	11%		12%	13%		8%	13%	18%	7%	11%	
	Don't Know / Refused	3%		4%	1%			5%	3%		1%	
	Total	660		148	232	173	146	104	112	193	175	
PROBLEMS WITH HEALTH	Major problem	38%	36%	45%	38%	43%	33%	37%	43%	46%	35%	30%
CARE: Long waits to see a	Minor problem	31%	32%	31%	27%	24%	41%	36%	30%	27%	36%	32%
specialist	Not a problem	23%	23%	17%	26%	24%	18%	21%	20%	20%	24%	25%
	Don't Know / Refused	8%	9%	8%	9%	9%	9%	6%	8%	6%	5%	13%
	Total	660	489	148	232	173	146	104	112	193	175	103
PROBLEMS WITH HEALTH	Major problem	56%	56%	58%	56%	52%	62%	55%	53%	61%	56%	60%
CARE: Health insurance is too	Minor problem	23%	22%	25%	24%	26%	20%	24%	28%	22%	21%	20%
confusing	Not a problem	18%	18%	16%	17%	20%	17%	19%	14%	17%	21%	17%
	Don't Know / Refused	3%	3%	%	3%	3%	1%	3%	5%	1%	2%	3%
	Total	660	489	148	232	173	146	104	112	193	175	103
PROBLEMS WITH HEALTH	Major problem	57%	56%	60%	63%	55%	54%	49%	61%	64%	53%	46%
CARE: Not enough things are	Minor problem	27%	27%	25%	27%	24%	29%	28%	22%	21%	31%	28%
covered by insurance	Not a problem	12%	13%	10%	10%	13%	12%	17%	12%	12%	11%	18%
	Don't Know / Refused	4%	4%	5%	1%	8%	4%	6%	4%	3%	5%	8%
	Total	660	489	148	232	173	146	104	112	193	175	103
In general, do you think the cost	Reasonable	20%	20%	17%	19%	19%	19%	23%	28%	13%	21%	
of prescription drugs is	Unreasonable	76%	76%	76%	77%	79%	75%	70%	70%	82%	74%	78%
reasonable or unreasonable?	Don't Know / Refused	4%	4%	7%	4%	2%	6%	7%	3%	5%	5%	
	Total	660	489	148	232	173	146	104	112	193	175	



		OVERAL L		REG	IONS		FAV - TRUMP	FAV - BAKER	FAV - WARRE N
		Overall	Western / Central MA	Southeas t MA	Outer Boston Suburbs	Boston / Inner Suburbs	Total favorable	Total favorable	Total favorable
UNWEIGHTED COUNT	Unweighted count	660				157	193		271
PROBLEMS WITH HEALTH	Major problem	67%	70%	69%	68%	61%	58%	63%	68%
CARE: The cost of prescription drugs	Minor problem	19%	14%	22%	18%	23%	21%	21%	20%
	Not a problem	11%	14%	5%	12%	11%	18%	13%	10%
	Don't Know / Refused	3%	1%	3%	1%	5%	3%	3%	2%
	Total	660	168	84	219	189	170	437	286
PROBLEMS WITH HEALTH	Major problem	38%	31%	41%	41%	39%	37%	39%	40%
CARE: Long waits to see a specialist	Minor problem	31%	25%	34%	35%	30%	27%	29%	36%
	Not a problem	23%	33%	15%	18%	22%	31%	23%	18%
	Don't Know / Refused	8%	10%	10%	6%	8%	5%	9%	7%
	Total	660	168	84	219	189	170	437	286
PROBLEMS WITH HEALTH	Major problem	56%	49%	60%	58%	59%	47%	56%	61%
CARE: Health insurance is too	Minor problem	23%	29%	23%	24%	18%	27%	23%	22%
confusing	Not a problem	18%	20%	15%	15%	20%	25%	18%	14%
	Don't Know / Refused	3%	2%	3%	3%	3%	2%	4%	3%
	Total	660	168	84	219	189	170	437	286
PROBLEMS WITH HEALTH	Major problem	57%	57%	58%	55%	58%	51%	51%	58%
CARE: Not enough things are	Minor problem	27%	28%	27%	27%	25%	32%	28%	28%
covered by insurance	Not a problem	12%	11%	14%	11%	14%	16%	16%	11%
	Don't Know / Refused	4%	3%	1%	7%	3%	1%	5%	3%
	Total	660	168	84	219	189	170	437	286
In general, do you think the cost of prescription drugs is	Reasonable	20%	22%	18%	18%	20%	32%	22%	17%
	Unreasonable	76%	74%	79%	79%	71%	65%	73%	79%
reasonable or unreasonable?	Don't Know / Refused	4%	3%	2%	3%	8%	3%	5%	4%
	Total	660	168	84	219	189	170	437	286



		OVERAL L	HAVE COVER		TAKE DR / RECE		ADDICTION: KNOW SOMEONE?			OS: HOW IOUS?	
		Overall	Yes	No	Yes	No	Yes	No	Crisis / major problem	Minor / not really a problem	
UNWEIGHTED COUNT	Unweighted count	660	579	73	513	143	352	305	607	42	
PROBLEMS WITH HEALTH	Major problem	67%	65%	77%	69%	60%	71%	61%	68%	54%	
drugs	Minor problem	19%	20%	13%	18%	23%	19%	19%	19%	22%	
	Not a problem	11%	12%	7%	11%	12%	9%	15%	10%	22%	
	Don't Know / Refused	3%	3%	3%	2%	5%	1%	5%	3%	2%	
	Total	660	549	96	508	150	376	280	603	46	
0.4.0.5.1	Major problem	38%	36%	45%	38%	40%	40%	36%	38%	44%	
	Minor problem	31%	32%	28%	30%	34%	30%	32%	31%	30%	
	Not a problem	23%	24%	15%	25%	16%	23%	21%	22%	24%	
	Don't Know / Refused	8%	8%	11%	8%	10%	7%	11%	9%	2%	
	Total	660	549	96	508	150	376	280	603	46	
PROBLEMS WITH HEALTH	Major problem	56%	56%	52%	58%	52%	58%	54%	57%	53%	
CARE: Health insurance is too	Minor problem	23%	23%	26%	23%	25%	22%	25%	23%	28%	
confusing	Not a problem	18%	19%	17%	18%	19%	18%	18%	18%	19%	
	Don't Know / Refused	3%	2%	5%	2%	4%	2%	4%	2%	0%	
	Total	660	549	96	508	150	376	280	603	46	
PROBLEMS WITH HEALTH	Major problem	57%	55%	68%	60%	47%	61%	51%	58%	49%	
CARE: Not enough things are	Minor problem	27%	28%	24%	23%	39%	26%	28%	27%	26%	
covered by insurance	Not a problem	12%	13%	7%	13%	11%	10%	15%	11%	25%	
	Don't Know / Refused	4%	5%	1%	5%	3%	3%	6%	5%	0%	
	Total	660	549	96	508	150	376	280	603	46	
of prescription drugs is treasonable or unreasonable?	Reasonable	20%	21%	9%	20%	21%	18%	23%	17%	47%	
	Unreasonable	76%	74%	87%	76%	75%	78%	72%	78%	52%	
	Don't Know / Refused	4%	4%	4%	4%	4%	4%	5%	5%	1%	
	Total	660	549	96	508	150	376	280	603	46	

			REG. VOTER		PARTY ID		GEN	DER		AGE CAT	EGORIES	
		Overall	Register ed Voters	Dem	Rep	Ind / Other	Male	Female	18 to 29	30 to 44	45 to 59	60+
UNWEIGHTED COUNT	Unweighted count	660		193	76		342	318			259	194
Compared to people in other developed countries do you think	Higher prices for prescription drugs	72%	70%	80%	58%	67%	73%	70%	73%	76%	68%	71%
people in the United States pay	Lower prices for prescription drugs	6%		3%	16%	7%	7%	5%		6%	6%	4%
	About the same amount for prescription drugs	8%		5%	11%	11%	7%	10%			9%	10%
	Don't Know / Refused	14%		12%	16%	15%	13%	14%			16%	16%
	Total	660		208	86		314	346	-		178	178
TO DRUG PRICES: The cost of	A great deal	41%		41%	41%	39%	41%	40%		38%	46%	38%
	A fair amount	38%		36%	33%	40%	37%	38%			34%	40%
research and development for new drugs	Not too much	11%	12%	11%	14%	11%	11%	11%	15%	10%	11%	9%
inon arago	Not at all	4%		6%	3%	4%	6%	3%	4%	6%	3%	5%
	Don't Know / Refused	6%	7%	6%	9%	7%	5%	7%	4%	8%	6%	7%
	Total	660	491	208	86	300	314	346	145	158	178	178
HOW MUCH CONTRIBUTING	A great deal	44%	46%	39%	45%	48%	39%	49%	33%	44%	50%	49%
TO DRUG PRICES: The cost of	A fair amount	32%	30%	32%	37%	31%	35%	30%	39%	30%	32%	30%
marketing and advertising	Not too much	14%	15%	17%	14%	13%	16%	13%	22%	12%	13%	11%
	Not at all	4%	4%	6%	3%	4%	5%	4%	4%	7%	2%	5%
	Don't Know / Refused	5%	5%	6%	1%	4%	5%	5%	2%	7%	3%	6%
	Total	660	491	208	86	300	314	346	145	158	178	178
HOW MUCH CONTRIBUTING	A great deal	77%	74%	76%	78%	77%	75%	79%	73%	79%	81%	75%
TO DRUG PRICES: Drug	A fair amount	15%	17%	15%	11%	17%	16%	13%	21%	12%	13%	13%
companies trying to maximize N	Not too much	4%	5%	5%	7%	2%	4%	5%	3%	3%	4%	6%
	Not at all	2%	2%	1%	4%	2%	3%	1%	1%	4%	1%	3%
	Don't Know / Refused	2%	3%	3%	%	2%	3%	2%	1%	3%	%	4%
	Total	660	491	208	86	300	314	346	145	158	178	178

OVERAL L PARTY AND GENDER AGE AND GENDER Women Men age Women Dem Republic Ind age 18-Men age Dem Overall 18-44 45+ age 45+ men women ans Ind men women UNWEIGHTED COUNT Unweighted count 660 87 106 76 167 146 162 139 314 69% Compared to people in other Higher prices for prescription 72% 83% 78% 58% 74% 61% 79% 73% 70% developed countries do you think people in the United States pay... Lower prices for prescription 2% 16% 7% 4% 6% 4% 4% 10% 10% 8% drugs About the same amount for 8% 1% 7% 11% 10% 12% 3% 8% 10% 9% prescription drugs Don't Know / Refused 14% 12% 13% 16% 12% 18% 8% 12% 12% 17% Total 660 85 123 86 142 152 71 232 84 272 HOW MUCH CONTRIBUTING A great deal 41% 43% 40% 41% 36% 41% 35% 40% 45% 41% TO DRUG PRICES: The cost of A fair amount 38% 32% 39% 33% 43% 38% 35% 39% 32% 39% research and development for Not too much 11% 10% 11% 14% 12% 9% 15% 11% 12% 9% new drugs 2% 4% 4% 6% 6% 3% 6% 8% 4% 3% Not at all Don't Know / Refused 6% 9% 4% 9% 3% 10% 8% 6% 8% 6% 272 Total 660 85 123 86 142 152 71 232 84 HOW MUCH CONTRIBUTING 44% 39% 38% 45% 39% 56% 23% 44% 45% 51% A great deal TO DRUG PRICES: The cost of 32% 38% 28% 37% 35% 28% 31% 39% 28% A fair amount 44% marketing and advertising 7% 25% 14% 20% 6% 22% 15% 14% 11% Not too much 14% Not at all 4% 5% 6% 3% 5% 3% 7% 5% 1% 4% 6% Don't Know / Refused 5% 11% 4% 1% 1% 7% 4% 5% 1% 123 86 152 232 272 Total 660 85 142 71 84 HOW MUCH CONTRIBUTING A great deal 77% 74% 77% 78% 76% 78% 80% 75% 77% 78% TO DRUG PRICES: Drug A fair amount 15% 19% 13% 11% 17% 16% 15% 17% 17% 12% companies trying to maximize Not too much 4% 1% 8% 7% 3% 2% 4% 3% 4% 6% profits 3% 2% Not at all 2% 0% 1% 4% 3% 1% 1% 2% Don't Know / Refused 2% 6% 1% % 2% 3% 0% 3% 3% Total 660 85 123 86 142 152 71 232 84 272



		OVERAL	RA	CE		EDUCATION	ON LEVEL			INCOME	8% 7% 4% 16% 13% 9% 193 175 103 34% 43% 49% 43% 31% 30% 9% 19% 11% 4% 3% 5% 9% 4% 5% 193 175 103 45% 45% 49% 26% 35% 30% 16% 14% 12% 6% 2% 5% 8% 3% 3% 193 175 103	
		-	10			Some				INCOME	10111020	
			White /		High	college,	College					
		Overall	Caucasia n	All others	School or less	_	J	Advance d degree	< \$25k	*	*	
UNWEIGHTED COUNT	Unweighted count	660				degree 144	207	165		<u> </u>		
Compared to people in other	Higher prices for prescription	72%	71%			73%	80%	78%	66%			
developed countries do you think	drugs	,	1	. 070	0070	, .	0070	. 0 / 0	0070	,	,	0.70
people in the United States pay	Lower prices for prescription drugs	6%	7%	5%	6%	8%	6%	6%	10%	5%	9%	5%
	About the same amount for prescription drugs	8%	9%	5%	14%	5%	7%	5%	12%	8%	7%	4%
	Don't Know / Refused	14%	13%	15%	18%	14%	8%	12%	12%	16%	13%	
	Total	660	489	148	232	173	146	104	112	193	175	
TO DRUG PRICES: The cost of	A great deal	41%	37%	50%	42%	38%	41%	40%	43%	34%	43%	49%
	A fair amount	38%	40%	30%	38%	37%	36%	41%	45%	43%	31%	30%
research and development for new drugs	Not too much	11%	11%	11%	4%	15%	16%	13%	2%	9%	19%	11%
liew drugs	Not at all	4%	5%	3%	5%	5%	4%	2%	4%	4%	3%	5%
	Don't Know / Refused	6%	7%	5%	10%	5%	3%	4%	5%	9%	4%	5%
	Total	660	489	148	232	173	146	104	112	193	175	103
HOW MUCH CONTRIBUTING	A great deal	44%	46%	41%	46%	48%	35%	46%	46%	45%	45%	
TO DRUG PRICES: The cost of	A fair amount	32%	34%	26%	31%	32%	36%	31%	36%	26%	35%	30%
marketing and advertising	Not too much	14%	12%	22%	13%	12%	22%	11%	11%	16%	14%	12%
	Not at all	4%	5%	5%	3%	5%	5%	4%	5%	6%	2%	
	Don't Know / Refused	5%				3%	1%	8%	2%			
	Total	660	489	_		173	146	104	112	193	175	
HOW MUCH CONTRIBUTING	A great deal	77%	80%	71%	76%	81%	78%	72%	79%	77%	79%	78%
	A fair amount	15%	13%	21%	16%	12%	12%	20%	15%	15%	14%	15%
companies trying to maximize profits	Not too much	4%				3%	4%	3%	5%			
Promo	Not at all	2%	2%	1%	1%	2%	4%	3%	1%	1%	3%	
	Don't Know / Refused	2%				2%	2%	2%	1%			
	Total	660	489	148	232	173	146	104	112	193	175	103



									FAV -
		OVERAL					FAV -	FAV -	WARRE
		L		REG	IONS		TRUMP	BAKER	N
			Western		Outer	Boston /			
			/ Central	Southeas	Boston	Inner	Total	Total	Total
		Overall	MA	t MA	Suburbs			favorable	
UNWEIGHTED COUNT	Unweighted count	660	179	96	228	157	193	467	271
Compared to people in other	Higher prices for prescription	72%	72%	75%	68%	74%	59%	70%	78%
developed countries do you think	drugs								
people in the United States pay	Lower prices for prescription drugs	6%	6%	10%	7%	4%	8%	8%	6%
	About the same amount for	8%	8%	6%	12%	6%	15%	10%	7%
	prescription drugs								
	Don't Know / Refused	14%			12%	16%		12%	9%
	Total	660		84	219	189		437	286
HOW MUCH CONTRIBUTING	A great deal	41%	43%	20%	47%	40%	38%	42%	39%
TO DRUG PRICES: The cost of	A fair amount	38%	39%	50%	34%	35%	38%	37%	39%
research and development for new drugs	Not too much	11%	10%	10%	10%	13%	12%	12%	11%
new drugs	Not at all	4%	4%	5%	3%	7%	5%	4%	4%
	Don't Know / Refused	6%	4%	14%	5%	6%	7%	5%	6%
	Total	660	168	84	219	189	170	437	286
HOW MUCH CONTRIBUTING	A great deal	44%	40%	53%	46%	43%	43%	44%	44%
TO DRUG PRICES: The cost of	A fair amount	32%	35%	36%	35%	26%	32%	34%	32%
marketing and advertising	Not too much	14%	19%	5%	10%	18%	15%	14%	15%
	Not at all	4%	3%	1%	5%	6%	4%	5%	5%
	Don't Know / Refused	5%	3%	5%	4%	6%	6%	3%	4%
	Total	660	168	84	219	189	170	437	286
HOW MUCH CONTRIBUTING	A great deal	77%	82%	79%	77%	72%	72%	76%	80%
TO DRUG PRICES: Drug companies trying to maximize	A fair amount	15%	11%	18%	15%	16%	14%	17%	15%
	Not too much	4%	5%	1%	5%	4%	7%	5%	3%
profits	Not at all	2%	1%	1%	2%	4%	3%	2%	1%
	Don't Know / Refused	2%	1%	2%	1%	4%	4%	1%	2%
	Total	660	168	84	219	189	170	437	286



		OVERAL L	HAVE I		TAKE DRI		ADDIC KNO SOME	WC		S: HOW OUS?
		Overall	Yes	No	Yes	No	Yes	No	Crisis / major problem	Minor / not really a problem
UNWEIGHTED COUNT	Unweighted count	660	579	73		143	352	305	•	42
people in the United States pay	Higher prices for prescription drugs	72%	71%	77%		76%	73%	69%	73%	60%
	Lower prices for prescription drugs	6%	7%	4%	7%	5%	8%	4%	6%	13%
	About the same amount for prescription drugs	8%	9%	4%	8%	10%	7%	10%	8%	11%
	Don't Know / Refused	14%	14%	15%	15%	8%	11%	17%	13%	15%
	Total	660	549	96	508	150	376	280	603	46
HOW MUCH CONTRIBUTING TO DRUG PRICES: The cost of research and development for new drugs	A great deal	41%	40%	38%	41%	39%	44%	36%	41%	33%
	A fair amount	38%	38%	35%	38%	36%	36%	39%	38%	34%
	Not too much	11%	11%	9%	9%	16%	11%	10%	11%	11%
new drugs	Not at all	4%	5%	4%	5%	3%	3%	6%	4%	14%
	Don't Know / Refused	6%	5%	14%	7%	6%	5%	8%	6%	8%
	Total	660	549	96	508	150	376	280	603	46
HOW MUCH CONTRIBUTING	A great deal	44%	47%	28%	46%	39%	47%	42%	46%	37%
TO DRUG PRICES: The cost of	A fair amount	32%	32%	36%	33%	29%	29%	37%	33%	25%
marketing and advertising	Not too much	14%	14%	13%	12%	20%	18%	10%	14%	14%
	Not at all	4%	3%	14%	3%	8%	5%	4%	4%	14%
	Don't Know / Refused	5%	4%	9%	5%	4%	3%	7%	4%	10%
	Total	660	549	96	508	150	376	280	603	46
HOW MUCH CONTRIBUTING TO DRUG PRICES: Drug	A great deal	77%	77%	72%	78%	73%	82%	71%	79%	63%
	A fair amount	15%	15%	13%	13%	18%	12%	18%	15%	7%
companies trying to maximize profits	Not too much	4%	4%	4%	4%	3%	3%	5%	3%	13%
pronto	Not at all	2%	2%	2%	2%	3%	2%	2%	2%	8%
	Don't Know / Refused	2%	1%	9%	2%	2%	1%	3%	1%	9%
<u> </u>	Total	660	549	96	508	150	376	280	603	46

OVERAL REG. **VOTER** PARTY ID **GENDER** AGE CATEGORIES Register Ind / ed Voters Other 18 to 29 30 to 44 45 to 59 60+ Overall Dem Rep Male Female UNWEIGHTED COUNT Unweighted count 660 551 193 76 324 342 318 73 133 259 194 HOW MUCH CONTRIBUTING A great deal 43% 45% 38% 48% 46% 43% 42% 33% 43% 54% 39% TO DRUG PRICES: Doctors 29% 28% 30% 25% 30% 29% 29% 38% 28% 23% 30% A fair amount getting incentives from drug 11% 12% 16% 10% 8% 12% 11% 15% 13% 10% 8% Not too much companies to prescribe brand Not at all 9% 8% 12% 11% 6% 8% 10% 12% 10% 7% 8% names Don't Know / Refused 8% 7% 4% 7% 9% 8% 7% 3% 6% 5% 15% 145 178 178 Total 660 491 208 86 300 314 346 158 HOW MUCH CONTRIBUTING 48% 48% 47% 54% 47% 45% 50% 38% 51% 53% 48% A great deal TO DRUG PRICES: It is difficult A fair amount 27% 27% 25% 23% 29% 24% 30% 34% 22% 24% 31% for consumers to shop around 10% 11% 10% 14% 10% 15% 6% 14% 11% 11% 5% Not too much and compare prices for drugs 9% 8% 12% 7% 8% 10% 8% 13% 8% 7% 8% Not at all Don't Know / Refused 6% 6% 6% 2% 6% 6% 5% 7% 5% 8% 1% Total 660 491 208 86 300 314 346 145 158 178 178 HOW MUCH CONTRIBUTING A great deal 63% 59% 60% 66% 64% 60% 66% 61% 68% 63% 61% TO DRUG PRICES: Insurance 18% 17% 20% 21% 22% 16% 17% 17% A fair amount 20% 19% 16% companies making deals with 7% 9% 5% 10% 5% Not too much 6% 5% 6% 8% 4% 6% drug companies that keep prices Not at all 4% 4% 4% 5% 4% 4% 3% 3% 4% 5% 3% high 9% Don't Know / Refused 9% 10% 11% 4% 8% 8% 10% 3% 7% 13% 660 491 208 86 300 314 346 145 158 178 178 Total WOULD HELP BRING DOWN 60% 57% 63% 57% 58% 61% 60% 53% 61% 64% 62% A great deal DRUG PRICES: Making it easier A fair amount 28% 30% 28% 29% 30% 27% 29% 36% 26% 25% 27% for lower cost generic drugs to get Not too much 6% 7% 4% 9% 6% 6% 5% 7% 6% 6% 3% approval 3% 2% 6% 2% 5% 2% 4% 2% 4% Not at all 3% 3% Don't Know / Refused 3% 3% 3% 0% 4% 1% 4% % 3% 3% 4% Total 660 491 208 86 300 314 346 145 158 178 178 WOULD HELP BRING DOWN 39% 39% 38% 31% 41% 32% 45% 34% 42% 44% 35% A great deal DRUG PRICES: Taxing 27% 30% 31% 23% 23% 29% 42% 22% A fair amount 26% 20% 22% companies whose prices are too Not too much 11% 10% 10% 15% 8% 12% 9% 9% 9% 13% 10% high 18% 16% 22% 26% 14% 17% 19% 20% 13% 24% 20% Not at all 6% 6% 6% 1% 7% 7% 5% 1% 5% 4% 12% Don't Know / Refused 660 491 208 86 300 314 346 145 158 178 178 Total

Field Dates: May 9-13, 2019	
-----------------------------	--

								1			
		OVERAL									
		L		PART	Y AND GE	NDER			AGE AND	GENDER	
			Dem	Dem	Dopublic		Ind	Mon ogo	Women	Men age	Women
		Overall	men	women	Republic ans	Ind men	women	Men age 18-44	age 18- 44	45+	age 45+
UNWEIGHTED COUNT	Unweighted count	660	87	106	76	167	146	44	162	139	314
HOW MUCH CONTRIBUTING	A great deal	43%	43%	35%	48%	45%	48%	36%	39%	54%	44%
TO DRUG PRICES: Doctors	A fair amount	29%	24%	33%	25%	35%	27%	36%	32%	20%	29%
getting incentives from drug companies to prescribe brand	Not too much	11%	17%	16%	10%	7%	9%	9%	16%	9%	9%
names	Not at all	9%	8%	14%	11%	5%	7%	13%	10%	10%	7%
	Don't Know / Refused	8%	7%	2%	7%	9%	9%	6%	4%	7%	11%
	Total	660	85	123	86	142	152	71	232	84	272
HOW MUCH CONTRIBUTING	A great deal	48%	42%	51%	54%	45%	50%	34%	48%	48%	51%
TO DRUG PRICES: It is difficult for consumers to shop around	A fair amount	27%	25%	25%	23%	27%	30%	24%	29%	28%	27%
	Not too much	10%	10%	10%	14%	15%	6%	24%	9%	12%	7%
and compare prices for drugs	Not at all	9%	12%	11%	7%	7%	9%	15%	9%	6%	8%
	Don't Know / Refused	6%	10%	3%	2%	7%	6%	3%	5%	6%	7%
	Total	660	85	123	86	142	152	71	232	84	272
HOW MUCH CONTRIBUTING	A great deal	63%	55%	63%	66%	63%	64%	48%	70%	56%	64%
TO DRUG PRICES: Insurance	A fair amount	18%	18%	17%	20%	20%	18%	32%	15%	20%	16%
companies making deals with drug companies that keep prices	Not too much	6%	13%	5%	5%	6%	5%	14%	5%	9%	5%
high	Not at all	4%	4%	4%	5%	4%	3%	1%	4%	7%	3%
	Don't Know / Refused	9%	10%	11%	4%	7%	9%	4%	6%	9%	12%
	Total	660	85	123	86	142	152	71	232	84	272
WOULD HELP BRING DOWN	A great deal	60%	66%	60%	57%	60%	56%	60%	57%	65%	62%
DRUG PRICES: Making it easier	A fair amount	28%	26%	30%	29%	30%	29%	23%	33%	26%	26%
for lower cost generic drugs to get approval	Not too much	6%	3%	5%	9%	6%	6%	8%	6%	5%	5%
appiovai	Not at all	3%	2%	2%	6%	3%	1%	8%	2%	2%	3%
	Don't Know / Refused	3%	3%	3%	0%	1%	7%	1%	2%	1%	4%
	Total	660	85	123	86	142	152	71	232	84	272
	A great deal	39%	30%	44%	31%	33%	50%	32%	40%	43%	39%
DRUG PRICES: Taxing	A fair amount	26%	32%	29%	31%	22%	25%	37%	29%	13%	25%
companies whose prices are too high	Not too much	11%	8%	11%	15%	11%	6%	13%	8%	18%	10%
	Not at all	19%	19%	14%	22%	28%	12%	15%	20%	20%	18%
	Don't Know / Refused	6%	11%	2%	1%	6%	8%	3%	3%	6%	9%
	Total	660	85	123	86	142	152	71	232	84	272



		1	1		I							
		OVERAL										
		L		CE		EDUCATION	ON LEVEL	_		INCOME	RANGES	
			White /		High	Some college,	College	Advance		COEL to	\$75k to <	
		Overall	Caucasia n	All others	School or less	no degree	graduate (BA/BS)	Advance d degree	< \$25k	\$25k to < \$75k	\$150k	\$150k +
UNWEIGHTED COUNT	Unweighted count	660	528	103	139	144	207	165	79	164	197	135
HOW MUCH CONTRIBUTING	A great deal	43%	44%	41%	48%	49%	37%	29%	48%	47%	43%	35%
TO DRUG PRICES: Doctors	A fair amount	29%	31%	25%	27%	32%	26%	33%	29%	29%	29%	33%
getting incentives from drug	Not too much	11%	10%	15%	8%	5%	20%	16%	3%	10%	14%	15%
companies to prescribe brand names	Not at all	9%	9%	9%	7%	8%	12%	11%	13%	8%	9%	8%
lianes	Don't Know / Refused	8%	6%	10%	10%	5%	5%	11%	6%	6%	5%	9%
	Total	660	489	148	232	173	146	104	112	193	175	103
HOW MUCH CONTRIBUTING	A great deal	48%	51%	37%	50%	43%	52%	43%	50%	44%	51%	51%
TO DRUG PRICES: It is difficult	A fair amount	27%	26%	35%	30%	28%	26%	22%	26%	32%	30%	24%
for consumers to shop around	Not too much	10%	11%	6%	8%	11%	9%	18%	10%	11%	7%	13%
and compare prices for drugs	Not at all	9%	8%	12%	5%	11%	9%	13%	10%	9%	8%	6%
	Don't Know / Refused	6%	4%	11%	7%	7%	3%	4%	5%	4%	4%	5%
	Total	660	489	148	232	173	146	104	112	193	175	103
HOW MUCH CONTRIBUTING	A great deal	63%	64%	61%	69%	67%	64%	43%	68%	73%	63%	52%
TO DRUG PRICES: Insurance	A fair amount	18%	18%	18%	19%	15%	15%	25%	21%	15%	18%	23%
companies making deals with	Not too much	6%	6%	8%	4%	7%	7%	10%	8%	3%	8%	3%
drug companies that keep prices high	Not at all	4%	3%	6%	2%	3%	6%	7%	1%	4%	2%	8%
9	Don't Know / Refused	9%	9%	8%	6%	9%	8%	15%	3%	5%	9%	14%
	Total	660	489	148	232	173	146	104	112	193	175	103
WOULD HELP BRING DOWN	A great deal	60%	63%	54%	60%	63%	59%	59%	61%	61%	58%	66%
DRUG PRICES: Making it easier	A fair amount	28%	26%	38%	27%	28%	28%	29%	21%	30%	31%	25%
for lower cost generic drugs to get	Not too much	6%	5%	5%	5%	6%	7%	7%	9%	5%	3%	5%
approval	Not at all	3%	3%	2%	3%	3%	3%	2%	4%	2%	4%	2%
	Don't Know / Refused	3%	3%	2%	5%	1%	3%	2%	5%	2%	3%	2%
	Total	660	489	148	232	173	146	104	112	193	175	103
WOULD HELP BRING DOWN	A great deal	39%	40%	34%	47%	37%	36%	31%	52%	44%	38%	32%
DRUG PRICES: Taxing	A fair amount	26%	27%	25%	24%	32%	25%	22%	27%	25%	24%	24%
companies whose prices are too	Not too much	11%	11%	10%	9%	9%	12%	13%	3%	11%	13%	14%
high	Not at all	19%	16%	26%	13%	20%	23%	23%	11%	17%	21%	22%
	Don't Know / Refused	6%	6%	5%	7%	2%	4%	12%	6%	4%	5%	8%
	Total	660	489	148	232	173	146	104	112	193	175	103

		OVERAL L		REG	IONS		FAV - TRUMP	FAV - BAKER	FAV - WARRE N
		Overall	Western / Central MA	Southeas t MA	Outer Boston Suburbs	Boston / Inner Suburbs	Total favorable	Total favorable	Total favorable
UNWEIGHTED COUNT	Unweighted count	660	179	96	228	157	193	467	271
HOW MUCH CONTRIBUTING TO DRUG PRICES: Doctors getting incentives from drug companies to prescribe brand	A great deal	43%	45%	52%	39%	39%	41%	44%	40%
	A fair amount	29%	31%	29%	31%	26%	25%	31%	34%
	Not too much	11%	10%	5%	15%	10%	13%	9%	13%
names	Not at all	9%	8%	4%	9%	13%	13%	8%	9%
names	Don't Know / Refused	8%	6%	9%	5%	11%	8%	7%	5%
	Total	660	168	84	219	189	170	437	286
HOW MUCH CONTRIBUTING	A great deal	48%	46%	42%	53%	46%	51%	48%	48%
TO DRUG PRICES: It is difficult for consumers to shop around and compare prices for drugs	A fair amount	27%	24%	38%	28%	25%	26%	30%	27%
	Not too much	10%	11%	8%	9%	12%	10%	11%	9%
	Not at all	9%	12%	7%	6%	10%	10%	8%	9%
	Don't Know / Refused	6%	7%	4%	4%	6%	4%	4%	7%
	Total	660	168	84	219	189	170	437	286
HOW MUCH CONTRIBUTING	A great deal	63%	71%	70%	58%	58%	62%	63%	62%
TO DRUG PRICES: Insurance	A fair amount	18%	13%	20%	22%	17%	19%	19%	18%
companies making deals with	Not too much	6%	6%	3%	6%	9%	8%	7%	5%
drug companies that keep prices high	Not at all	4%	4%	2%	4%	5%	4%	3%	3%
ingri	Don't Know / Refused	9%	7%	6%	10%	11%	8%	8%	12%
	Total	660	168	84	219	189	170	437	286
WOULD HELP BRING DOWN	A great deal	60%	62%	52%	63%	60%	65%	60%	58%
DRUG PRICES: Making it easier	A fair amount	28%	25%	33%	28%	30%	21%	28%	31%
for lower cost generic drugs to get	Not too much	6%	7%	9%	5%	4%	7%	5%	7%
approval	Not at all	3%	3%	2%	3%	4%	6%	3%	2%
	Don't Know / Refused	3%	3%	4%	2%	3%	1%	4%	3%
	Total	660	168	84	219	189	170	437	286
WOULD HELP BRING DOWN	A great deal	39%	46%	44%	35%	35%	37%	38%	40%
DRUG PRICES: Taxing companies whose prices are too high	A fair amount	26%	21%	30%	30%	24%	21%	27%	26%
	Not too much	11%	8%	9%	12%	12%	12%	10%	11%
	Not at all	19%	21%	13%	18%	22%	26%	18%	17%
	Don't Know / Refused	6%	5%	5%	6%	8%	4%	7%	6%
	Total	660	168	84	219	189	170	437	286

Field Dates: N	∕lay 9-13, 2019

		OVERAL L	HAVE COVEF		TAKE DR / RECE		ADDIC KNO SOME	WC		S: HOW OUS?
									Crisis / major	Minor / not really a
		Overall	Yes	No	Yes	No	Yes	No	problem	problem
UNWEIGHTED COUNT	Unweighted count	660	579	73	513	143	352	305	607	42
HOW MUCH CONTRIBUTING	A great deal	43%	42%	48%	42%	44%	50%	33%	44%	
TO DRUG PRICES: Doctors	A fair amount	29%	31%	21%	31%	24%	27%	33%	31%	16%
getting incentives from drug companies to prescribe brand	Not too much	11%	11%	11%	10%	15%	10%	13%	11%	23%
names	Not at all	9%	9%	11%	9%	11%	10%	8%	8%	21%
	Don't Know / Refused	8%	8%	8%	8%	6%	4%	12%	7%	8%
	Total	660	549	96	508	150	376	280	603	46
HOW MUCH CONTRIBUTING	A great deal	48%	49%	42%	48%	47%	54%	39%	50%	26%
TO DRUG PRICES: It is difficult	A fair amount	27%	26%	37%	28%	26%	21%	36%	27%	32%
for consumers to shop around	Not too much	10%	11%	5%	10%	12%	12%	8%	10%	9%
and compare prices for drugs	Not at all	9%	10%	7%	9%	8%	9%	9%	8%	22%
	Don't Know / Refused	6%	5%	9%	6%	6%	4%	7%	5%	12%
	Total	660	549	96	508	150	376	280	603	46
HOW MUCH CONTRIBUTING	A great deal	63%	62%	63%	65%	56%	68%	57%	64%	56%
TO DRUG PRICES: Insurance	A fair amount	18%	18%	21%	18%	18%	17%	19%	19%	10%
companies making deals with	Not too much	6%	7%	4%	5%	10%	5%	8%	5%	18%
drug companies that keep prices high	Not at all	4%	4%	5%	3%	6%	3%	4%	3%	12%
	Don't Know / Refused	9%	9%	7%	9%	9%	7%	11%	9%	4%
	Total	660	549	96	508	150	376	280	603	46
WOULD HELP BRING DOWN	A great deal	60%	59%	68%	61%	59%	69%	50%	61%	62%
DRUG PRICES: Making it easier	A fair amount	28%	28%	26%	28%	30%	23%	35%	28%	27%
for lower cost generic drugs to get	Not too much	6%	7%	%	6%	5%	4%	8%	6%	5%
approval	Not at all	3%	3%	2%	2%	6%	3%	3%	3%	3%
	Don't Know / Refused	3%	3%	4%	3%	1%	2%	4%	3%	4%
	Total	660	549	96	508	150	376	280	603	46
WOULD HELP BRING DOWN	A great deal	39%	38%	46%	40%	37%	45%	31%	40%	29%
DRUG PRICES: Taxing	A fair amount	26%	26%	26%		20%	25%	28%	27%	20%
companies whose prices are too	Not too much	11%	11%	7%		13%	10%	11%	11%	12%
high	Not at all	19%	19%	17%		24%	17%	21%	18%	33%
	Don't Know / Refused	6%	6%	4%		6%	3%	8%	5%	6%
	Total	660	549	96		150	376	280	603	46



·						1			ı			
		OVERAL	REG.									
		L	VOTER		PARTY ID		GEN	DER		AGE CAT	EGORIES	
		O. co mall	Register ed	Dam	Dan	Ind /	Mala	Faala	40 += 00	20 15 44	45 += 50	60.
UNWEIGHTED COUNT	Unweighted count	Overall 660	Voters 551	Dem 193	Rep 76	Other 324	Male 342	Female 318		30 to 44 133	45 to 59 259	60+ 194
WOULD HELP BRING DOWN	A great deal	44%	42%	46%	38%	45%	46%				50%	39%
DRUG PRICES: Making it legal	A fair amount	24%	27%	22%	27%	27%	25%	24%				27%
for consumers to purchase	Not too much	12%	12%	9%	16%	12%	12%	13%	19%		7%	15%
prescription drugs from Canada or	Not too much	14%	12%	9% 18%	16%	12%		16%	19%		11%	15%
Mexico			,.				12%					
	Don't Know / Refused	5%	5%	5%	3%	5%	5%	5%	2%	6%	7%	5%
	Total	660	491	208	86	300	314	346			178	178
WOULD HELP BRING DOWN	A great deal	40%	38%	51%	30%	35%	40%	41%	29%		46%	46%
DRUG PRICES: Allowing the government to limit what it has to	A fair amount	30%	31%	29%	29%	33%	31%	30%	48%		22%	25%
pay for prescription drugs	Not too much	9%	10%	5%	13%	10%	7%	10%	10%		10%	8%
	Not at all	12%	12%	9%	16%	12%	12%	12%	12%		11%	10%
	Don't Know / Refused	8%	9%	6%	11%	10%	10%	7%	1%		12%	11%
	Total	660	491	208	86	300	314	346			178	178
WOULD HELP BRING DOWN	A great deal	49%	49%	61%	42%	44%	49%	50%	37%		60%	53%
DRUG PRICES: Allowing the	A fair amount	30%	31%	27%	32%	33%	29%	31%	47%	32%	19%	26%
government to negotiate with drug companies for better prices for	Not too much	8%	9%	4%	15%	8%	8%	7%	9%	9%	7%	7%
people with Medicare and	Not at all	8%	7%	6%	8%	9%	9%	7%	6%	9%	6%	11%
Medicaid	Don't Know / Refused	5%	4%	2%	4%	6%	4%	5%	1%	5%	7%	4%
	Total	660	491	208	86	300	314	346	145	158	178	178
WOULD HELP BRING DOWN	A great deal	40%	42%	39%	46%	41%	40%	41%	34%	44%	42%	42%
DRUG PRICES: Requiring drug	A fair amount	32%	30%	34%	28%	32%	28%	35%	43%	28%	29%	29%
companies to list prices in their	Not too much	12%	13%	10%	17%	11%	13%	11%	13%	10%	12%	13%
advertisements	Not at all	11%	11%	9%	6%	13%	13%	9%	10%	12%	11%	12%
	Don't Know / Refused	4%	5%	7%	2%	4%	5%	4%	0%	6%	6%	4%
	Total	660	491	208	86	300	314	346	145	158	178	178
HOW MUCH CONTRIBUTING	Great deal / fair amount	78%	76%	78%	74%	79%	77%	79%	78%	76%	80%	78%
TO DRUG PRICES: The cost of	Not too much / not at all	15%	17%	16%	16%	15%	17%	14%	18%	16%	14%	14%
research and development for	Don't know / Refused	6%	7%	6%	9%	7%	5%	7%	4%	8%	6%	7%
new drugs	Total	660	491	208	86	300	314	346	145	158	178	178

		OVERAL L		PART	Y AND GE	NDER			AGE AND	GENDER	
		Overall	Dem men	Dem women	Republic ans	Ind men	Ind women	Men age 18-44	Women age 18- 44	Men age 45+	Women age 45+
UNWEIGHTED COUNT	Unweighted count	660	87	106	76	167	146	44	162	139	314
WOULD HELP BRING DOWN	A great deal	44%	44%	47%	38%	50%	41%	44%	44%	53%	42%
DRUG PRICES: Making it legal	A fair amount	24%	20%	24%	27%	26%	28%	26%	21%	24%	27%
for consumers to purchase	Not too much	12%	12%	7%	16%	11%	13%	14%	13%	8%	12%
prescription drugs from Canada or Mexico	Not at all	14%	15%	20%	16%	8%	13%	14%	17%	8%	14%
	Don't Know / Refused	5%	10%	2%	3%	5%	5%	3%	4%	7%	6%
	Total	660	85	123	86	142	152	71	232	84	272
WOULD HELP BRING DOWN	A great deal	40%	49%	52%	30%	34%	37%	32%	34%	44%	47%
DRUG PRICES: Allowing the	A fair amount	30%	31%	27%	29%	36%	30%	48%	36%	23%	23%
government to limit what it has to	Not too much	9%	6%	5%	13%	10%	10%	3%	10%	9%	9%
pay for prescription drugs	Not at all	12%	5%	11%	16%	11%	12%	14%	14%	11%	10%
	Don't Know / Refused	8%	9%	4%	11%	10%	10%	3%	5%	13%	11%
	Total	660	85	123	86	142	152	71	232	84	272
WOULD HELP BRING DOWN	A great deal	49%	63%	59%	42%	43%	45%	34%	44%	58%	56%
DRUG PRICES: Allowing the	A fair amount	30%	25%	29%	32%	34%	32%	49%	36%	21%	23%
government to negotiate with drug	Not too much	8%	1%	6%	15%	10%	5%	5%	10%	6%	7%
companies for better prices for people with Medicare and	Not at all	8%	9%	4%	8%	8%	11%	9%	7%	7%	9%
Medicaid	Don't Know / Refused	5%	3%	2%	4%	5%	7%	3%	3%	7%	5%
	Total	660	85	123	86	142	152	71	232	84	272
WOULD HELP BRING DOWN	A great deal	40%	43%	37%	46%	38%	44%	35%	40%	39%	42%
DRUG PRICES: Requiring drug	A fair amount	32%	31%	37%	28%	30%	33%	37%	34%	26%	30%
companies to list prices in their	Not too much	12%	11%	9%	17%	12%	10%	13%	11%	19%	10%
advertisements	Not at all	11%	7%	11%	6%	16%	10%	15%	10%	9%	12%
	Don't Know / Refused	4%	9%	6%	2%	4%	4%	0%	4%	7%	5%
	Total	660	85	123	86	142	152	71	232	84	272
HOW MUCH CONTRIBUTING	Great deal / fair amount	78%	75%	80%	74%	79%	79%	70%	79%	77%	80%
TO DRUG PRICES: The cost of	Not too much / not at all	15%	16%	17%	16%	18%	11%	23%	15%	15%	14%
research and development for	Don't know / Refused	6%	9%	4%	9%	3%	10%	8%	6%	8%	6%
new drugs	Total	660	85	123	86	142	152	71	232	84	272



		O) (EDA)										
		OVERAL L	RA	CE		EDUCATION	ON LEVEL	_		INCOME	RANGES	
		Overall	White / Caucasia n	All others	High School or less	Some college, no degree	College graduate (BA/BS)	Advance d degree	< \$25k	\$25k to < \$75k	\$75k to < \$150k	\$150k +
UNWEIGHTED COUNT	Unweighted count	660	528	103	139	144	207	165	79		197	135
WOULD HELP BRING DOWN	A great deal	44%	45%	46%	43%	47%	48%	38%	50%	45%	45%	44%
DRUG PRICES: Making it legal	A fair amount	24%	26%	20%	23%	20%	24%	32%	24%	22%	24%	31%
for consumers to purchase	Not too much	12%	13%	8%	15%	12%	10%	9%	9%	12%	12%	12%
prescription drugs from Canada or Mexico	Not at all	14%	12%	19%	15%	13%	13%	15%	13%	16%	14%	9%
Wexies	Don't Know / Refused	5%	4%	7%	4%	7%	4%	5%	3%	5%	4%	5%
	Total	660	489	148	232	173	146	104	112	193	175	103
WOULD HELP BRING DOWN	A great deal	40%	41%	42%	46%	33%	40%	40%	43%	40%	44%	43%
DRUG PRICES: Allowing the	A fair amount	30%	29%	35%	29%	35%	28%	31%	36%	32%	25%	27%
government to limit what it has to	Not too much	9%	10%	5%	6%	10%	11%	8%	4%	11%	9%	10%
pay for prescription drugs	Not at all	12%	12%	11%	10%	13%	15%	9%	9%	12%	13%	12%
	Don't Know / Refused	8%	8%	8%	8%	8%	6%	11%	9%	5%	8%	8%
	Total	660	489	148	232	173	146	104	112	193	175	103
WOULD HELP BRING DOWN	A great deal	49%	49%	54%	48%	51%	48%	55%	47%	54%	51%	51%
DRUG PRICES: Allowing the	A fair amount	30%	31%	27%	30%	29%	33%	27%	33%	28%	28%	26%
government to negotiate with drug companies for better prices for	Not too much	8%	9%	5%	8%	7%	10%	6%	5%	5%	8%	14%
people with Medicare and	Not at all	8%	8%	7%	9%	7%	8%	7%	9%	11%	6%	7%
Medicaid	Don't Know / Refused	5%	3%	8%	4%	6%	1%	5%	6%	3%	6%	2%
	Total	660	489	148	232	173	146	104	112	193	175	103
WOULD HELP BRING DOWN	A great deal	40%	39%	48%	41%	46%	37%	38%	43%	43%	38%	46%
DRUG PRICES: Requiring drug	A fair amount	32%	33%	26%	31%	28%	36%	32%	27%	31%	36%	28%
companies to list prices in their advertisements	Not too much	12%	13%	7%	9%	13%	11%	18%	8%	10%	13%	12%
advertisements	Not at all	11%	11%	11%	14%	9%	14%	5%	17%	9%	11%	9%
	Don't Know / Refused	4%	4%	8%	5%	4%	1%	7%	5%	6%	2%	5%
	Total	660	489	148	232	173	146	104	112	193	175	103
HOW MUCH CONTRIBUTING	Great deal / fair amount	78%	77%	80%	80%	75%	77%	81%	89%	77%	74%	79%
TO DRUG PRICES: The cost of	Not too much / not at all	15%	16%	15%	9%	20%	20%	15%	6%	13%	22%	16%
research and development for new drugs	Don't know / Refused	6%	7%	5%	10%	5%	3%	4%	5%	9%	4%	5%
new diags	Total	660	489	148	232	173	146	104	112	193	175	103

		OVERAL L		REG	IONS		FAV - TRUMP	FAV - BAKER	FAV - WARRE N
		Overall	Western / Central MA	Southeas t MA	Outer Boston Suburbs	Boston / Inner Suburbs	Total favorable	Total favorable	Total favorable
UNWEIGHTED COUNT	Unweighted count	660	179	96	228	157	193	467	271
WOULD HELP BRING DOWN	A great deal	44%	42%	43%	46%	45%	39%	44%	46%
DRUG PRICES: Making it legal	A fair amount	24%	24%	26%	25%	23%	27%	25%	25%
for consumers to purchase	Not too much	12%	18%	11%	13%	7%	11%	12%	11%
prescription drugs from Canada or Mexico	Not at all	14%	13%	13%	12%	18%	20%	15%	15%
Wextee	Don't Know / Refused	5%	3%	7%	4%	7%	3%	4%	4%
	Total	660	168	84	219	189	170	437	286
WOULD HELP BRING DOWN	A great deal	40%	41%	38%	40%	41%	37%	39%	48%
DRUG PRICES: Allowing the	A fair amount	30%	30%	32%	28%	32%	21%	34%	31%
government to limit what it has to	Not too much	9%	8%	15%	11%	4%	10%	10%	7%
pay for prescription drugs	Not at all	12%	12%	12%	12%	13%	19%	10%	7%
	Don't Know / Refused	8%	9%	4%	9%	9%	12%	7%	7%
	Total	660	168	84	219	189	170	437	286
WOULD HELP BRING DOWN	A great deal	49%	52%	35%	49%	54%	47%	54%	57%
DRUG PRICES: Allowing the	A fair amount	30%	27%	39%	27%	33%	27%	27%	29%
government to negotiate with drug companies for better prices for	Not too much	8%	6%	9%	10%	6%	14%	7%	6%
people with Medicare and	Not at all	8%	9%	9%	10%	4%	9%	7%	3%
Medicaid	Don't Know / Refused	5%	7%	8%	3%	3%	4%	5%	5%
	Total	660	168	84	219	189	170	437	286
WOULD HELP BRING DOWN	A great deal	40%	44%	37%	42%	37%	45%	41%	41%
DRUG PRICES: Requiring drug	A fair amount	32%	30%	38%	30%	32%	20%	33%	32%
companies to list prices in their advertisements	Not too much	12%	14%	9%	11%	13%	15%	11%	12%
advertisements	Not at all	11%	10%	12%	13%	11%	14%	10%	11%
	Don't Know / Refused	4%	2%	5%	4%	7%	5%	5%	4%
	Total	660	168	84	219	189	170	437	286
HOW MUCH CONTRIBUTING	Great deal / fair amount	78%	82%	70%	82%	75%	76%	79%	78%
TO DRUG PRICES: The cost of	Not too much / not at all	15%	14%	16%	13%	19%	17%	15%	16%
research and development for new drugs	Don't know / Refused	6%	4%	14%	5%	6%	7%	5%	6%
inew arags	Total	660	168	84	219	189	170	437	286



WOULD HELP BRING DOWN DRUG PRICES: Making it legal for consumers to purchase prescription drugs from Canada or Mexico D WOULD HELP BRING DOWN A WOULD BRING DOWN	Unweighted count A great deal A fair amount Not too much Not at all Don't Know / Refused Total A great deal	Overall 660 44% 24% 12% 14% 5%	Yes 579 46% 26% 10%	No 73 37% 22%	Yes 513 45%	No 143	Yes 352	No 305	Crisis / major problem	Minor / not really a problem
WOULD HELP BRING DOWN DRUG PRICES: Making it legal for consumers to purchase prescription drugs from Canada or Mexico D WOULD HELP BRING DOWN A WOULD HELP BRING DOWN A	A great deal A fair amount Not too much Not at all Don't Know / Refused Total	660 44% 24% 12% 14%	579 46% 26% 10%	73 37%	513	143			•	1
WOULD HELP BRING DOWN DRUG PRICES: Making it legal for consumers to purchase prescription drugs from Canada or Mexico D WOULD HELP BRING DOWN A WOULD HELP BRING DOWN A	A great deal A fair amount Not too much Not at all Don't Know / Refused Total	44% 24% 12% 14%	46% 26% 10%	37%		_	352	3051		40
DRUG PRICES: Making it legal for consumers to purchase prescription drugs from Canada or Mexico MOULD HELP BRING DOWN A MOULD PRICES: Making it legal A A A N N N N N N N N N N N	A fair amount Not too much Not at all Don't Know / Refused Total	24% 12% 14%	26% 10%		45%		4=07		607	42
for consumers to purchase prescription drugs from Canada or Mexico T WOULD HELP BRING DOWN A	Not too much Not at all Don't Know / Refused Total	12% 14%	10%	220/		43%	47%	41%	44%	53%
orescription drugs from Canada or Nexico D T WOULD HELP BRING DOWN A	Not at all Don't Know / Refused Total	14%			23%	29%	28%	20%	26%	6%
Mexico D T WOULD HELP BRING DOWN A	Don't Know / Refused Total			22%	13%	10%	10%	16%	12%	14%
WOULD HELP BRING DOWN A	Total	5%	13%	14%	14%	13%	13%	16%	13%	24%
WOULD HELP BRING DOWN A			5%	5%	5%	5%	3%	8%	4%	4%
DDI 10 DDI 050 AII : 11	A great deal	660	549	96	508	150	376	280	603	46
DRUG PRICES: Allowing the	3	40%	40%	44%	40%	42%	38%	43%	40%	45%
and the second second of the Park Street Land Contract Co	A fair amount	30%	31%	25%	30%	32%	32%	28%	31%	25%
government to limit what it has to bay for prescription drugs	Not too much	9%	9%	7%	9%	8%	10%	6%	9%	4%
N	Not at all	12%	13%	8%	13%	9%	13%	11%	12%	12%
	Don't Know / Refused	8%	7%	16%	8%	9%	6%	12%	8%	14%
T	Total	660	549	96	508	150	376	280	603	46
	A great deal	49%	50%	44%	51%	46%	49%	51%	49%	57%
	A fair amount	30%	31%	27%	30%	31%	31%	28%	31%	24%
government to negotiate with drug	Not too much	8%	7%	10%	7%	9%	8%	7%	8%	6%
companies for better prices for Deople with Medicare and	Not at all	8%	7%	12%	7%	10%	7%	9%	8%	9%
Medicaid D	Don't Know / Refused	5%	4%	7%	5%	5%	4%	5%	5%	3%
T	Total	660	549	96	508	150	376	280	603	46
WOULD HELP BRING DOWN A	A great deal	40%	40%	42%	39%	45%	47%	33%	42%	28%
DRUG PRICES: Requiring drug	A fair amount	32%	32%	26%	31%	34%	30%	33%	33%	21%
companies to list prices in their	Not too much	12%	13%	9%	13%	9%	9%	17%	12%	16%
advertisements N	Not at all	11%	11%	15%	12%	8%	11%	12%	10%	25%
	Don't Know / Refused	4%	4%	9%	4%	4%	3%	6%	3%	9%
Ī	Total	660	549	96	508	150	376	280	603	46
HOW MUCH CONTRIBUTING G	Great deal / fair amount	78%	79%	73%	79%	75%	80%	75%	79%	67%
	Not too much / not at all	15%	16%	12%	14%	19%	15%	16%	15%	25%
research and development for	Don't know / Refused	6%	5%	14%	7%	6%	5%	8%	6%	8%
new druas	Total	660	549	96	508	150	0 70	J /0	0 70	1 0/0



		<u> </u>										
		OVERAL	REG.									
		L	VOTER		PARTY ID		GEN	DER		AGE CAT	EGORIES	
		Overall	Register ed Voters	Dem	Rep	Ind / Other	Male	Female	18 to 29	30 to 44	45 to 59	60+
UNWEIGHTED COUNT	Unweighted count	660	551	193	76	324	342	318			259	194
HOW MUCH CONTRIBUTING	Great deal / fair amount	77%	76%	71%	82%	79%	75%	79%	72%		81%	78%
TO DRUG PRICES: The cost of	Not too much / not at all	19%	19%	23%	17%	17%	21%	17%	26%		15%	15%
marketing and advertising	Don't know / Refused	5%	5%	6%	1%	4%	5%	5%	2%		3%	6%
	Total	660	491	208	86	300	314	346				178
HOW MUCH CONTRIBUTING	Great deal / fair amount	92%	91%	91%	88%	93%	91%	92%	95%		94%	88%
TO DRUG PRICES: Drug	Not too much / not at all	6%	7%	6%	11%	4%	7%	6%	4%		6%	9%
companies trying to maximize	Don't know / Refused	2%	3%	3%	%	2%	3%	2%	1%		%	4%
profits	Total	660	491	208	86	300	314	346	145		178	178
HOW MUCH CONTRIBUTING	Great deal / fair amount	72%	73%	68%	72%	77%	72%	72%	71%	70%	78%	69%
TO DRUG PRICES: Doctors	Not too much / not at all	21%	20%	28%	21%	14%	20%	21%	26%	24%	17%	16%
getting incentives from drug	Don't know / Refused	8%	7%	4%	7%	9%	8%	7%	3%	6%	5%	15%
companies to prescribe brand names	Total	660	491	208	86	300	314	346	145	158	178	178
HOW MUCH CONTRIBUTING	Great deal / fair amount	75%	75%	72%	77%	76%	69%	80%	71%	73%	77%	79%
TO DRUG PRICES: It is difficult	Not too much / not at all	19%	19%	22%	21%	18%	24%	15%	27%	20%	18%	13%
for consumers to shop around	Don't know / Refused	6%	6%	6%	2%	6%	6%	5%	1%	7%	5%	8%
and compare prices for drugs	Total	660	491	208	86	300	314	346	145	158	178	178
HOW MUCH CONTRIBUTING	Great deal / fair amount	81%	79%	77%	86%	83%	80%	82%	83%	84%	80%	78%
TO DRUG PRICES: Insurance	Not too much / not at all	10%	12%	13%	10%	9%	12%	8%	13%	9%	10%	8%
companies making deals with	Don't know / Refused	9%	10%	11%	4%	8%	8%	10%	3%	7%	9%	13%
drug companies that keep prices high	Total	660	491	208	86	300	314	346	145	158	178	178
WOULD HELP BRING DOWN	Great deal / fair amount	88%	87%	91%	86%	88%	88%	89%	89%	87%	89%	89%
DRUG PRICES: Making it easier	Not too much / not at all	9%	10%	6%	14%	8%	11%	7%	11%	9%	8%	7%
for lower cost generic drugs to get	Don't know / Refused	3%	3%	3%	0%	4%	1%	4%	%	3%	3%	4%
approval	Total	660	491	208	86	300	314	346	145	158	178	178
WOULD HELP BRING DOWN	Great deal / fair amount	65%	66%	69%	62%	65%	55%	73%	76%	62%	66%	58%
DRUG PRICES: Taxing	Not too much / not at all	29%	28%	25%	37%	29%	38%	22%	23%	33%	30%	30%
companies whose prices are too high	Don't know / Refused	6%	6%	6%	1%	7%	7%	5%	1%	5%	4%	12%
	Total	660	491	208	86	300	314	346	145	158	178	178

Field Date	es: May 9	-13, 2019

		OVERAL L		PART	Y AND GE	NDER			AGE AND	GENDER	
		Overall	Dem men	Dem women	Republic ans	Ind men	Ind women	Men age 18-44	Women age 18- 44	Men age 45+	Women age 45+
UNWEIGHTED COUNT	Unweighted count	660	87	106	76	167	146	44	162	139	314
HOW MUCH CONTRIBUTING	Great deal / fair amount	77%	77%	66%	82%	74%	84%	67%	75%	84%	79%
TO DRUG PRICES: The cost of	Not too much / not at all	19%	12%	31%	17%	25%	9%	29%	20%	15%	15%
marketing and advertising	Don't know / Refused	5%	11%	4%	1%	1%	7%	4%	5%	1%	6%
	Total	660	85	123		142	152	71	232	84	272
HOW MUCH CONTRIBUTING	Great deal / fair amount	92%	93%	90%	88%	93%	95%	95%	92%	93%	90%
TO DRUG PRICES: Drug	Not too much / not at all	6%	1%	9%	11%	5%	3%	5%	6%	6%	7%
companies trying to maximize	Don't know / Refused	2%	6%	1%	%	2%	3%	0%	3%	%	3%
profits	Total	660	85	123	86	142	152	71	232	84	272
HOW MUCH CONTRIBUTING	Great deal / fair amount	72%	67%	68%	72%	79%	75%	72%	70%	74%	73%
TO DRUG PRICES: Doctors	Not too much / not at all	21%	25%	30%	21%	12%	16%	22%	26%	19%	16%
getting incentives from drug	Don't know / Refused	8%	7%	2%	7%	9%	9%	6%	4%	7%	11%
companies to prescribe brand	Total	660	85	123	86	142	152	71	232	84	272
names HOW MUCH CONTRIBUTING	Great deal / fair amount	75%	67%	76%	77%	72%	80%	58%	77%	76%	78%
TO DRUG PRICES: It is difficult	Not too much / not at all	19%	23%	21%	21%	22%	15%	39%	18%	18%	15%
for consumers to shop around	Don't know / Refused	6%	10%	3%	2%	7%	6%	3%	5%	6%	7%
and compare prices for drugs	Total	660	85	123	86	142	152	71	232	84	272
HOW MUCH CONTRIBUTING	Great deal / fair amount	81%	72%	80%	86%	83%	83%	81%	85%	76%	80%
TO DRUG PRICES: Insurance	Not too much / not at all	10%	18%	9%	10%	10%	8%	15%	10%	16%	7%
companies making deals with	Don't know / Refused	9%	10%	11%	10%	7%	9%	15%	6%	9%	12%
drug companies that keep prices											
high	Total	660	85	123	86	142	152	71	232	84	272
WOULD HELP BRING DOWN DRUG PRICES: Making it easier	Great deal / fair amount	88%	92%	90%	86%	90%	86%	83%	89%	92%	88%
for lower cost generic drugs to get	Not too much / not at all	9%	5%	7%	14%	9%	7%	17%	8%	7%	8%
approval	Don't know / Refused	3%	3%	3%	0%	1%	7%	1%	2%	1%	4%
	Total	660	85	123	86	142	152	71	232	84	272
WOULD HELP BRING DOWN	Great deal / fair amount	65%	62%	73%	62%	55%	75%	69%	68%	56%	64%
DRUG PRICES: Taxing	Not too much / not at all	29%	27%	24%	37%	39%	18%	28%	28%	38%	28%
companies whose prices are too high	Don't know / Refused	6%	11%	2%	1%	6%	8%	3%	3%	6%	9%
···· ·····	Total	660	85	123	86	142	152	71	232	84	272



			i									
		OVERAL										
		L	RA	.CE		EDUCATION	ON LEVEL			INCOME	RANGES	
						Some						
			White /		High	college,	College					
		0	Caucasia		School or	no	J		#05 1	\$25k to <		0450 1
UNWEIGHTED COUNT	Unweighted count	Overall 660	n 528	All others 103	less 139	degree 144	(BA/BS) 207	d degree 165	< \$25k 79	\$75k 164	\$150k 197	\$150k + 135
	Great deal / fair amount	77%	80%		77%	80%	72%	77%	82%		81%	79%
TO DOUG DOUGEO TI	Not too much / not at all	19%	16%		16%	17%		14%	16%		16%	79% 17%
marketing and advertising		19%	4%		7%	3%		8%	2%		3%	3%
	Don't know / Refused		4% 489		232	3% 173		104	2% 112		3% 175	103
LION MUOU CONTRIBUTING	Total	660					_	_				
HOW MUCH CONTRIBUTING TO DRUG PRICES: Drug	Great deal / fair amount	92%	93%		92%	93%	90%	92%	94%		92%	92%
	Not too much / not at all	6%	6%		6%	5%	8%	6%	6%		6%	7%
profits	Don't know / Refused	2%	1%		2%	2%	2%	2%	1%		1%	1%
	Total	660	489	148	232	173	146	104	112		175	103
	Great deal / fair amount	72%	75%		75%	81%	63%	63%	78%		72%	68%
actting incontings from drug	Not too much / not at all	21%	19%		16%	13%	32%	27%	16%		23%	23%
companies to prescribe brand	Don't know / Refused	8%	6%		10%	5%		11%	6%		5%	9%
names	Total	660	489	148	232	173	146	104	112	193	175	103
	Great deal / fair amount	75%	77%	72%	80%	71%	78%	65%	75%	76%	81%	76%
	Not too much / not at all	19%	19%	18%	13%	22%	19%	31%	20%	21%	15%	20%
for consumers to shop around and compare prices for drugs	Don't know / Refused	6%	4%	11%	7%	7%	3%	4%	5%	4%	4%	5%
and compare prices for drugs	Total	660	489	148	232	173	146	104	112	193	175	103
HOW MUCH CONTRIBUTING	Great deal / fair amount	81%	82%	78%	88%	82%	79%	68%	89%	87%	81%	75%
	Not too much / not at all	10%	9%	13%	6%	9%	13%	17%	9%	7%	10%	11%
companies making deals with	Don't know / Refused	9%	9%	8%	6%	9%	8%	15%	3%	5%	9%	14%
drug companies that keep prices high	Total	660	489	148	232	173	146	104	112	193	175	103
WOULD HELP BRING DOWN	Great deal / fair amount	88%	88%	91%	87%	91%	87%	89%	82%	91%	89%	91%
DRUG PRICES: Making it easier	Not too much / not at all	9%	8%	7%	8%	9%	10%	9%	13%	7%	7%	7%
for lower cost generic drugs to get	Don't know / Refused	3%	3%	2%	5%	1%	3%	2%	5%	2%	3%	2%
approval	Total	660	489	148	232	173	146	104	112	193	175	103
WOULD HELP BRING DOWN	Great deal / fair amount	65%	68%	59%	71%	69%	61%	53%	79%	69%	62%	56%
DRUG PRICES: Taxing	Not too much / not at all	29%	27%	36%	22%	29%	34%	36%	14%	28%	34%	36%
companies whose prices are too	Don't know / Refused	6%	6%	5%	7%	2%	4%	12%	6%	4%	5%	8%
high	Total	660	489	148	232	173		104	112		175	103



_								1	
		OVERAL					FAV -	FAV -	FAV - WARRE
		L		REG	IONS		TRUMP	BAKER	N
				I	10110			27 (2.)	
			Western		Outer	Boston /			
				Southeas	Boston	Inner	Total	Total	Total
		Overall	MA	t MA	Suburbs	Suburbs	favorable	favorable	favorable
UNWEIGHTED COUNT	Unweighted count	660	179	96	228	157	193	467	271
HOW MUCH CONTRIBUTING	Great deal / fair amount	77%	75%	88%	81%	69%	74%	77%	76%
TO DRUG PRICES: The cost of	Not too much / not at all	19%	22%	6%	15%	25%	19%	19%	20%
marketing and advertising	Don't know / Refused	5%	3%	5%	4%	6%	6%	3%	4%
	Total	660	168	84	219	189	170	437	286
HOW MUCH CONTRIBUTING	Great deal / fair amount	92%	93%	96%	91%	88%	86%	92%	95%
TO DRUG PRICES: Drug	Not too much / not at all	6%	6%	2%	7%	8%	10%	6%	4%
companies trying to maximize	Don't know / Refused	2%	1%	2%	1%	4%	4%	1%	2%
profits	Total	660	168	84	219	189	170	437	286
HOW MUCH CONTRIBUTING	Great deal / fair amount	72%	76%	82%	71%	66%	66%	75%	74%
TO DRUG PRICES: Doctors	Not too much / not at all	21%	18%	10%	24%	23%	26%	18%	21%
getting incentives from drug	Don't know / Refused	8%	6%	9%	5%	11%	8%	7%	5%
companies to prescribe brand names	Total	660	168	84	219	189	170	437	286
HOW MUCH CONTRIBUTING	Great deal / fair amount	75%	70%	80%	81%	71%	77%	77%	75%
TO DRUG PRICES: It is difficult	Not too much / not at all	19%	23%	16%	15%	22%	19%	19%	18%
for consumers to shop around	Don't know / Refused	6%	7%	4%	4%	6%	4%	4%	7%
and compare prices for drugs	Total	660	168	84	219	189	170	437	286
HOW MUCH CONTRIBUTING	Great deal / fair amount	81%	84%	90%	80%	76%	81%	81%	79%
TO DRUG PRICES: Insurance	Not too much / not at all	10%	9%	4%	10%	13%	12%	10%	9%
companies making deals with	Don't know / Refused	9%	7%	6%	10%	11%	8%	8%	12%
drug companies that keep prices	Total	660	168	84	219	189	170	437	286
high WOULD HELP BRING DOWN	Great deal / fair amount	88%	87%	85%	90%	89%	85%	88%	88%
DRUG PRICES: Making it easier	Not too much / not at all	9%	10%	11%	7%	8%	13%	8%	9%
for lower cost generic drugs to get	Don't know / Refused	3%	3%	4%	2%	3%	1%	4%	3%
approval	Total	660	168	84	219	189	170	437	286
WOULD HELP BRING DOWN	Great deal / fair amount	65%	67%	74%	65%	59%	58%	65%	66%
DRUG PRICES: Taxing	Not too much / not at all	29%	29%	21%	30%	33%	38%	27%	28%
companies whose prices are too	Don't know / Refused	6%	5%	5%	6%	8%	4%	7%	
high	Total	660	168	84	219	189	170		286
	าบเสา	000	108	84	219	189	170	437	286



		OVERAL L	HAVE COVER		TAKE DR / RECE		ADDIC KNO SOME	-		S: HOW OUS?
		Overall	Yes	No	Yes	No	Yes	No	Crisis / major problem	Minor / not really a problem
UNWEIGHTED COUNT	Unweighted count	660	579	73		143	352	305		42
HOW MUCH CONTRIBUTING	Great deal / fair amount	77%	79%	64%		68%	75%	79%		
TO DRUG PRICES: The cost of	Not too much / not at all	19%	17%	27%		28%	22%	14%		
marketing and advertising	Don't know / Refused	5%	4%	9%		4%	3%	7%		
	Total	660	549	96		150	376	280		
HOW MUCH CONTRIBUTING	Great deal / fair amount	92%	93%	85%		91%	94%	90%		
TO DRUG PRICES: Drug	Not too much / not at all	6%	6%	7%		7%	5%	7%		
companies trying to maximize	Don't know / Refused	2%	1%	9%	2%	2%	1%	3%		9%
profits	Total	660	549	96		150	376	280		
HOW MUCH CONTRIBUTING	Great deal / fair amount	72%	72%	69%	73%	68%	76%	66%	74%	48%
TO DRUG PRICES: Doctors	Not too much / not at all	21%	20%	23%	19%	26%	20%	22%		44%
getting incentives from drug	Don't know / Refused	8%	8%	8%	8%	6%	4%	12%	7%	8%
companies to prescribe brand	Total	660	549	96	508	150	376	280	603	46
names HOW MUCH CONTRIBUTING	Great deal / fair amount	75%	74%	79%	76%	73%	75%	76%	77%	58%
TO DRUG PRICES: It is difficult	Not too much / not at all	19%	20%	12%	19%	21%	21%	17%	18%	31%
for consumers to shop around	Don't know / Refused	6%	5%	9%	6%	6%	4%	7%	5%	12%
and compare prices for drugs	Total	660	549	96		150	376	280		
HOW MUCH CONTRIBUTING	Great deal / fair amount	81%	80%	84%	83%	75%	85%	76%	82%	66%
TO DRUG PRICES: Insurance	Not too much / not at all	10%	10%	9%	8%	17%	8%	13%	9%	30%
companies making deals with	Don't know / Refused	9%	9%	7%		9%	7%	11%		4%
drug companies that keep prices	Total	660	549	96		150	376	280	603	46
WOULD HELP BRING DOWN	Great deal / fair amount	88%	87%	94%	88%	89%	91%	85%	89%	88%
DRUG PRICES: Making it easier	Not too much / not at all	9%	10%	2%	8%	11%	7%	11%	9%	8%
for lower cost generic drugs to get	Don't know / Refused	3%	3%	4%	3%	1%	2%	4%	3%	4%
approval	Total	660	549	96	508	150	376	280	603	46
WOULD HELP BRING DOWN	Great deal / fair amount	65%	64%	72%	67%	57%	70%	59%	67%	48%
DRUG PRICES: Taxing	Not too much / not at all	29%	30%	24%	27%	36%	27%	32%		
companies whose prices are too	Don't know / Refused	6%	6%	4%		6%	3%	8%	5%	
high	Total	660	549	96	508	150	376	280	603	46



		OVERAL L	REG. VOTER	PARTY ID			GENDER		AGE CATEGORIES			
		Overall	Register ed Voters	Dem	Rep	Ind / Other	Male	Female	18 to 29	30 to 44	45 to 59	60+
UNWEIGHTED COUNT	Unweighted count	660	551	193	76	324	342	318	73	133	259	194
WOULD HELP BRING DOWN DRUG PRICES: Making it legal for consumers to purchase prescription drugs from Canada or Mexico	Great deal / fair amount	69%	69%	68%	65%	72%	71%	67%	65%	68%	75%	66%
	Not too much / not at all	26%	26%	27%	32%	23%	24%	28%	33%	26%	18%	29%
	Don't know / Refused	5%	5%	5%	3%	5%	5%	5%	2%	6%	7%	5%
	Total	660	491	208	86	300	314	346	145	158	178	178
DRUG PRICES: Allowing the government to limit what it has to pay for prescription drugs	Great deal / fair amount	71%	69%	80%	59%	68%	71%	71%	77%	69%	67%	71%
	Not too much / not at all	21%	22%	14%	30%	22%	20%	22%	22%	23%	20%	18%
	Don't know / Refused	8%	9%	6%	11%	10%	10%	7%	1%	8%	12%	11%
	Total	660	491	208	86	300	314	346	145	158	178	178
WOULD HELP BRING DOWN DRUG PRICES: Allowing the government to negotiate with drug companies for better prices for people with Medicare and	Great deal / fair amount	80%	80%	88%	74%	77%	78%	81%	84%	77%	80%	79%
	Not too much / not at all	16%	16%	10%	23%	17%	18%	14%	14%	18%	13%	17%
	Don't know / Refused	5%	4%	2%	4%	6%	4%	5%	1%	5%	7%	4%
	Total	660	491	208	86	300	314	346	145	158	178	178
WOULD HELP BRING DOWN DRUG PRICES: Requiring drug companies to list prices in their advertisements	Great deal / fair amount	72%	72%	74%	74%	73%	68%	76%	77%	71%	70%	71%
	Not too much / not at all	23%	23%	19%	23%	24%	27%	20%	23%	23%	23%	25%
	Don't know / Refused	4%	5%	7%	2%	4%	5%	4%	0%	6%	6%	4%
	Total	660	491	208	86	300	314	346	145	158	178	178
Do you currently have any type of insurance that helps you pay for prescription drugs?	Yes I do	83%	84%	84%	83%	82%	81%	85%	75%	84%	92%	81%
	No I do not	15%	14%	14%	15%	16%	16%	13%	19%	14%	8%	18%
	Don't Know / Refused	2%	2%	3%	2%	3%	3%	2%	6%	2%	0%	2%
	Total	660	491	208	86	300	314	346	145	158	178	178
As far as you know, does your plan cover all prescription drugs or only some prescription drugs?	Covers none	%	%	%	0%	0%	0%	%	0%	0%	%	0%
	Covers some	54%	55%	59%	50%	52%	47%	59%	62%	64%	49%	44%
	Covers all	36%	33%	34%	38%	35%	37%	34%	27%	22%	38%	52%
	Don't Know / Refused	11%	12%	7%	12%	13%	16%	6%	12%	14%	12%	4%
	Total	549	415	173	72	245	255	294	109	132	163	143
Do you currently take any prescription medicine or not?	Yes I do	62%	62%	59%	59%	64%	53%	70%	39%	57%	66%	81%
	No I do not	37%	38%	40%	41%	36%	46%	30%	61%	42%	34%	17%
	Don't Know / Refused	1%	1%	1%	0%	1%	1%	%	0%	%	%	2%
	Total	660	491	208	86	300	314	346	145	158	178	178

our	Mas	sachusetts Statewide Poll of 660 Residents Age 18+	Field Dates: May 9-13, 2019

		OVERAL L				NDER			AGE AND	GENDER	
		Overall	Dem men	Dem women	Republic ans	Ind men	Ind women	Men age 18-44	Women age 18- 44	Men age 45+	Women age 45+
UNWEIGHTED COUNT	Unweighted count	660	87	106	76	167	146	44	162	139	314
WOULD HELP BRING DOWN	Great deal / fair amount	69%	64%	70%	65%	76%	68%	69%	65%	77%	68%
DRUG PRICES: Making it legal	Not too much / not at all	26%	26%	27%	32%	19%	26%	28%	30%	16%	26%
for consumers to purchase	Don't know / Refused	5%	10%	2%	3%	5%	5%	3%	4%	7%	6%
prescription drugs from Canada or Mexico	Total	660	85	123	86	142	152	71	232	84	272
WOULD HELP BRING DOWN	Great deal / fair amount	71%	80%	80%	59%	69%	67%	80%	71%	67%	70%
DRUG PRICES: Allowing the	Not too much / not at all	21%	11%	16%	30%	21%	22%	17%	24%	20%	19%
government to limit what it has to	Don't know / Refused	8%	9%	4%	11%	10%	10%	3%	5%	13%	11%
pay for prescription drugs	Total	660	85	123	86	142	152	71	232	84	272
WOULD HELP BRING DOWN	Great deal / fair amount	80%	87%	89%	74%	77%	77%	83%	80%	80%	79%
government to negotiate with drug D	Not too much / not at all	16%	10%	10%	23%	18%	16%	15%	17%	13%	16%
	Don't know / Refused	5%	3%	2%	4%	5%	7%	3%	3%	7%	5%
	Total	660	85	123	86	142	152	71	232	84	272
WOULD HELP BRING DOWN	Great deal / fair amount	72%	74%	74%	74%	68%	77%	72%	75%	65%	72%
DRUG PRICES: Requiring drug	Not too much / not at all	23%	18%	20%	23%	28%	19%	28%	21%	28%	23%
companies to list prices in their	Don't know / Refused	4%	9%	6%	2%	4%	4%	0%	4%	7%	5%
advertisements	Total	660	85	123	86	142	152	71	232	84	272
Do you currently have any type of	Yes I do	83%	74%	90%	83%	82%	81%	71%	82%	85%	86%
insurance that helps you pay for	No I do not	15%	19%	10%	15%	15%	17%	21%	15%	15%	13%
prescription drugs?	Don't Know / Refused	2%	6%	%	2%	3%	2%	8%	3%	0%	1%
	Total	660	85	123	86	142	152	71	232	84	272
As far as you know, does your	Covers none	%	0%	%	0%	0%	0%	0%	0%	0%	%
plan cover all prescription drugs	Covers some	54%	52%	63%	50%	46%	58%	59%	64%	34%	51%
or only some prescription drugs?	Covers all	36%	33%	35%	38%	33%	36%	25%	24%	46%	44%
	Don't Know / Refused	11%	16%	2%	12%	20%	6%	16%	12%	20%	5%
	Total	549	63	110	72	117	124	50	191	72	235
Do you currently take any	Yes I do	62%	47%	67%	59%	57%	70%	25%	55%	57%	79%
prescription medicine or not?	No I do not	37%	51%	33%	41%	42%	30%	75%	44%	42%	20%
	Don't Know / Refused	1%	2%	0%	0%	1%	0%	0%	%	%	1%
	Total	660	85	123	86	142	152	71	232	84	272

		I										
		OVERAL										
		L L	RA	.CE		EDUCATI	ON LEVEL			INCOME	RANGES	
						Some	0 "					
			White / Caucasia		High School or	college, no	College	Advance		\$25k to ~	\$75k to <	
		Overall		All others	less	degree		d degree	< \$25k	\$75k	\$150k	\$150k +
UNWEIGHTED COUNT	Unweighted count	660	528		139	144	207	165	79			135
WOULD HELP BRING DOWN	Great deal / fair amount	69%	71%	66%	66%	68%	72%	70%	74%	67%	69%	75%
DRUG PRICES: Making it legal	Not too much / not at all	26%	25%	26%	30%	25%	24%	24%	23%	28%	27%	20%
for consumers to purchase	Don't know / Refused	5%	4%	7%	4%	7%	4%	5%	3%	5%	4%	5%
prescription drugs from Canada or Mexico	Total	660	489	148	232	173	146	104	112	193	175	103
WOULD HELP BRING DOWN	Great deal / fair amount	71%	71%	77%	75%	68%	68%	71%	79%	72%	69%	70%
DRUG PRICES: Allowing the	Not too much / not at all	21%	22%	15%	16%	23%	26%	18%	13%	23%	22%	22%
government to limit what it has to pay for prescription drugs	Don't know / Refused	8%	8%	8%	8%	8%	6%	11%	9%	5%	8%	8%
pay for prescription drugs	Total	660	489	148	232	173	146	104	112	193	175	103
WOULD HELP BRING DOWN	Great deal / fair amount	80%	80%	80%	78%	80%	81%	82%	81%	82%	80%	77%
government to negotiate with drug companies for better prices for	Not too much / not at all	16%	17%	12%	17%	14%	18%	13%	13%	16%	14%	21%
	Don't know / Refused	5%	3%	8%	4%	6%	1%	5%	6%	3%	6%	2%
	Total	660	489	148	232	173	146	104	112	193	175	103
WOULD HELP BRING DOWN	Great deal / fair amount	72%	72%	74%	71%	74%	74%	70%	70%	75%	75%	74%
DRUG PRICES: Requiring drug	Not too much / not at all	23%	24%	19%	23%	22%	25%	23%	24%	19%	24%	22%
companies to list prices in their advertisements	Don't know / Refused	4%	4%	8%	5%	4%	1%	7%	5%	6%	2%	5%
auvertisements	Total	660	489	148	232	173	146	104	112	193	175	103
Do you currently have any type of	Yes I do	83%	86%	74%	76%	83%	89%	92%	75%	81%	85%	91%
insurance that helps you pay for	No I do not	15%	12%	23%	23%	13%	9%	8%	25%	15%	11%	9%
prescription drugs?	Don't Know / Refused	2%	2%	4%	1%	5%	2%	%	0%	4%	4%	0%
	Total	660	489	148	232	173	146	104	112	193	175	103
As far as you know, does your	Covers none	%	%	0%	0%	0%	0%	1%	0%	0%	0%	1%
plan cover all prescription drugs	Covers some	54%	54%	58%	52%	58%	50%	57%	51%	66%	46%	51%
or only some prescription drugs?	Covers all	36%	36%	29%	40%	32%	38%	28%	37%	29%	42%	32%
	Don't Know / Refused	11%	10%	13%	8%	10%	12%	14%	12%	6%	12%	16%
	Total	549	421	109	176	143	129	95	84	156	150	94
Do you currently take any	Yes I do	62%	67%	45%	75%	51%	54%	61%	75%	65%	59%	45%
prescription medicine or not?	No I do not	37%	33%	53%	24%	49%	45%	38%	25%	35%	39%	54%
	Don't Know / Refused	1%	%	2%	1%	0%	1%	2%	0%	0%	1%	1%
	Total	660	489	148	232	173	146	104	112	193	175	103

Field Dates: May 9-13, 2019	
-----------------------------	--

		OVERAL L		REG	IONS		FAV - TRUMP	FAV - BAKER	FAV - WARRE N
		Overall	Western / Central MA	Southeas t MA	Outer Boston Suburbs	Boston / Inner Suburbs	Total favorable	Total favorable	Total favorable
UNWEIGHTED COUNT	Unweighted count	660	179	96	228	157	193	467	271
WOULD HELP BRING DOWN	Great deal / fair amount	69%	66%	69%	70%	69%	66%	69%	70%
DRUG PRICES: Making it legal	Not too much / not at all	26%	30%	24%	25%	25%	31%	27%	25%
for consumers to purchase prescription drugs from Canada or	Don't know / Refused	5%	3%	7%	4%	7%	3%	4%	4%
Mexico	Total	660	168	84	219	189	170	437	286
WOULD HELP BRING DOWN	Great deal / fair amount	71%	71%	70%	69%	74%	58%	73%	79%
DRUG PRICES: Allowing the	Not too much / not at all	21%	20%	27%	22%	18%	30%	20%	14%
government to limit what it has to	Don't know / Refused	8%	9%	4%	9%	9%	12%	7%	7%
pay for prescription drugs	Total	660	168	84	219	189	170	437	286
WOULD HELP BRING DOWN	Great deal / fair amount	80%	79%	74%	77%	86%	73%	81%	87%
DRUG PRICES: Allowing the	Not too much / not at all	16%	15%	18%	20%	11%	23%	14%	9%
government to negotiate with drug	Don't know / Refused	5%	7%	8%	3%	3%	4%	5%	5%
companies for better prices for people with Medicare and	Total	660	168	84	219	189	170	437	286
WOULD HELP BRING DOWN	Great deal / fair amount	72%	74%	74%	72%	70%	66%	74%	73%
DRUG PRICES: Requiring drug	Not too much / not at all	23%	24%	21%	24%	24%	29%	21%	23%
companies to list prices in their	Don't know / Refused	4%	2%	5%	4%	7%	5%	5%	4%
advertisements	Total	660	168	84	219	189	170	437	286
Do you currently have any type of	Yes I do	83%	85%	83%	85%	80%	80%	85%	85%
insurance that helps you pay for	No I do not	15%	13%	17%	12%	17%	19%	13%	12%
prescription drugs?	Don't Know / Refused	2%	1%	0%	3%	3%	1%	3%	3%
	Total	660	168	84	219	189	170	437	286
As far as you know, does your	Covers none	%	0%	0%	0%	%	0%	0%	%
plan cover all prescription drugs	Covers some	54%	53%	64%	52%	52%	49%	53%	58%
or only some prescription drugs?	Covers all	36%	38%	26%	36%	37%	40%	37%	33%
	Don't Know / Refused	11%	8%	11%	12%	11%	11%	10%	9%
	Total	549	143	70	185	151	137	370	244
Do you currently take any	Yes I do	62%	70%	66%	54%	63%	64%	63%	60%
prescription medicine or not?	No I do not	37%	30%	33%	46%	36%	35%	36%	40%
	Don't Know / Refused	1%	1%	1%	%	1%	1%	1%	1%
	Total	660	168	84	219	189	170	437	286

Field	Dates:	May	9-13,	2019

		OVERAL L	HAVE COVER		TAKE DR / RECE		ADDIC KNO SOME	WC		S: HOW OUS?
									Crisis / major	Minor / not really a
		Overall	Yes	No	Yes	No	Yes	No	problem	problem
UNWEIGHTED COUNT	Unweighted count	660	579	73	513	143	352	305	607	42
WOULD HELP BRING DOWN	Great deal / fair amount	69%	71%	58%	68%	72%	75%	61%	70%	59%
DRUG PRICES: Making it legal	Not too much / not at all	26%	24%	36%	27%	23%	22%	32%	26%	38%
for consumers to purchase	Don't know / Refused	5%	5%	5%	5%	5%	3%	8%	4%	4%
VIEXICO	Total	660	549	96	508	150	376	280	603	46
WOULD HELP BRING DOWN	Great deal / fair amount	71%	71%	69%	70%	73%	70%	71%	71%	70%
DRUG PRICES: Allowing the	Not too much / not at all	21%	22%	15%	22%	17%	24%	17%	21%	16%
government to limit what it has to	Don't know / Refused	8%	7%	16%	8%	9%	6%	12%	8%	14%
pay for prescription drugs	Total	660	549	96	508	150	376	280	603	46
WOULD HELP BRING DOWN	Great deal / fair amount	80%	81%	71%	81%	77%	80%	79%	80%	81%
DRUG PRICES: Allowing the government to negotiate with drug	Not too much / not at all	16%	15%	22%	15%	18%	16%	16%	16%	16%
	Don't know / Refused	5%	4%	7%	5%	5%	4%	5%	5%	3%
companies for better prices for people with Medicare and	Total	660	549	96	508	150	376	280	603	46
WOULD HELP BRING DOWN	Great deal / fair amount	72%	73%	67%	70%	79%	77%	66%	74%	49%
DRUG PRICES: Requiring drug	Not too much / not at all	23%	24%	24%	25%	17%	20%	28%	22%	42%
companies to list prices in their	Don't know / Refused	4%	4%	9%	4%	4%	3%	6%	3%	9%
advertisements	Total	660	549	96	508	150	376	280	603	46
Do you currently have any type of	Yes I do	83%	100%	0%	88%	68%	82%	84%	83%	84%
insurance that helps you pay for	No I do not	15%	0%	100%	11%	26%	14%	15%	14%	16%
prescription drugs?	Don't Know / Refused	2%	0%	0%	1%	6%	3%	1%	2%	0%
	Total	660	549	96		150	376	280	603	46
As far as you know, does your	Covers none	%	%	0%	%	0%	%	0%	%	0%
plan cover all prescription drugs	Covers some	54%	54%	0%	55%	47%	55%	53%	54%	53%
or only some prescription drugs?	Covers all	36%	36%	0%	37%	31%	33%	38%	35%	38%
	Don't Know / Refused	11%	11%	0%		22%	12%	9%	11%	9%
	Total	549	549	0		102	310	235	503	39
Do you currently take any	Yes I do	62%	67%	41%		0%	62%	62%	62%	66%
prescription medicine or not?	No I do not	37%	33%	58%		100%	38%	37%	38%	31%
	Don't Know / Refused	1%	1%	2%		0%	%	1%	1%	
	Total	660	549	96		150	376	280	603	46
	I Ulai	000	549	96	508	150	3/6	∠60	003	46

OVERAL REG. VOTER PARTY ID **GENDER** AGE CATEGORIES Register Ind / ed Voters Other 18 to 29 30 to 44 45 to 59 60+ Overall Dem Rep Male Female UNWEIGHTED COUNT Unweighted count 660 551 193 76 324 342 318 73 133 259 194 28% 55% Have you, in the last year taken Yes I have 39% 41% 40% 44% 38% 40% 40% 38% 42% any prescription medication? 59% 58% 60% 55% 60% 70% 44% 60% 59% 61% 58% No I have not Don't Know / Refused 1% 1% 0% 2% 1% 1% 1% 0% 1% 1% Total 252 188 85 35 109 148 104 89 68 61 33 25% On average, how much do you Less than \$10 a month 18% 18% 8% 23% 24% 14% 16% 22% 18% 16% spend each month on all of YOUF \$10 and \$24 a month 27% 23% 13% 21% 19% 21% 13% 14% 14% 17% 21% prescription drugs, including any \$25 to \$49 a month 23% 22% 30% 23% 19% 25% 21% 33% 23% 15% 26% co-pays or other out-of-pocket \$50 to \$99 a month 17% 19% 18% 15% 17% 14% 19% 13% 23% 18% 14% expenses? 22% 22% 19% 18% 24% 23% 22% 24% 15% 27% 21% \$100 a month or more 1% 1% 0% 0% 2% 1% 1% 0% 0% 2% 2% Don't Know / Refused Total 408 304 123 51 190 166 242 56 90 117 145 In general, how easy or difficult is 42% 42% 37% 70% 40% 46% 40% 56% 44% 39% 38% Very easy it for you to afford to pay the cost Somewhat easy 26% 28% 27% 14% 28% 30% 24% 25% 29% 24% 27% of your prescription medicine? Somewhat difficult 22% 20% 26% 13% 21% 25% 7% 19% 28% 24% 18% 10% 10% 2% 7% 11% 9% 10% Very difficult 9% 11% 11% 8% Don't Know / Refused % 0% 1% % 0% 0% 1% 304 Total 408 123 51 190 166 242 56 90 117 145 70% 84% 75% 63% In general, how easy or difficult is 68% 64% 67% 63% 81% 73% 65% Easy it for you to afford to pay the cost Difficult 31% 30% 36% 16% 32% 24% 36% 19% 27% 37% 35% of your prescription medicine? Don't know / Refused 0% 1% 0% 0% 1% 304 117 Total 408 123 51 190 166 242 56 90 145 In the past 12 months, have you. 36% 36% 37% 32% 38% 27% 43% 46% 39% 39% 26% Yes I have Been told your plan would not No I have not 62% 64% 63% 64% 59% 71% 55% 54% 58% 60% 71% cover a drug prescribed by your Don't Know / Refused 2% 1% 3% 2% 1% 2% 0% 3% 1% 2% doctor Total 508 380 156 66 232 208 300 92 117 140 159 24% 21% 18% 27% 23% 27% 30% 24% 17% In the past 12 months, have you. Yes I have 24% 24% Had a delay of 2 days or more to No I have not 76% 75% 78% 82% 73% 77% 76% 73% 69% 76% 83% fill your prescription because of 0% Don't Know / Refused 1% 0% 0% 1% 0% 1% 0% 0% your insurance plan Total 508 380 156 66 232 208 300 92 117 140 159

		OVERAL L		PART	Y AND GE	NDFR		AGE AND GENDER				
		Overall	Dem men	Dem women	Republic ans	Ind men	Ind women	Men age 18-44	Women	Men age		
UNWEIGHTED COUNT	Unweighted count	660	87	106	76	167	146	44	162	139	314	
Have you, in the last year taken	Yes I have	39%	29%	52%	44%	28%	51%	15%	53%	40%	38%	
any prescription medication?	No I have not	59%	71%	48%	55%	70%	49%	85%	47%	59%	60%	
	Don't Know / Refused	1%	0%	0%	2%	3%	0%	0%	1%	1%	1%	
	Total	252	45	40	35	61	46	53	103	36	58	
On average, how much do you	Less than \$10 a month	18%	10%	6%	25%	29%	19%	27%	19%	32%	13%	
spend each month on all of YOUR	\$10 and \$24 a month	19%	22%	29%	13%	12%	15%	9%	17%	23%	21%	
prescription drugs, including any	\$25 to \$49 a month	23%	39%	26%	23%	24%	16%	24%	27%	12%	23%	
co-pays or other out-of-pocket expenses?	\$50 to \$99 a month	17%	12%	21%	15%	18%	18%	5%	21%	14%	16%	
	\$100 a month or more	22%	18%	18%	24%	15%	30%	35%	16%	16%	25%	
	Don't Know / Refused	1%	0%	0%	0%	3%	2%	0%	0%	4%	1%	
	Total	408	40	83	51	81	106	18	129	48	214	
	Very easy	42%	46%	33%	70%	38%	40%	49%	49%	51%	36%	
it for you to afford to pay the cost	Somewhat easy	26%	30%	26%	14%	35%	22%	21%	28%	31%	24%	
of your prescription medicine?	Somewhat difficult	22%	19%	29%	13%	22%	22%	9%	16%	16%	28%	
	Very difficult	9%	4%	12%	2%	5%	15%	21%	7%	1%	11%	
	Don't Know / Refused	%	1%	0%	0%	%	1%	0%	0%	1%	1%	
	Total	408	40	83	51	81	106	18	129	48	214	
In general, how easy or difficult is	Easy	68%	76%	58%	84%	73%	63%	70%	77%	82%	60%	
it for you to afford to pay the cost	Difficult	31%	23%	42%	16%	27%	37%	30%	23%	17%	40%	
of your prescription medicine?	Don't know / Refused	%	1%	0%	0%	%	1%	0%	0%	1%	1%	
	Total	408	40	83	51	81	106	18	129	48	214	
In the past 12 months, have you	Yes I have	36%	20%	45%	32%	33%	43%	35%	43%	23%	34%	
Been told your plan would not	No I have not	62%	80%	55%	64%	66%	54%	65%	55%	76%	64%	
cover a drug prescribed by your	Don't Know / Refused	2%	0%	%	3%	1%	4%	0%	2%	1%	2%	
doctor	Total	508	53	103	66	98	130	26	183	62	236	
the past 12 months, have you Ye	Yes I have	24%	21%	21%	18%	29%	27%	31%	28%	17%	21%	
Had a delay of 2 days or more to	No I have not	76%	79%	77%	82%	71%	73%	69%	71%	83%	79%	
fill your prescription because of your insurance plan	Don't Know / Refused	%	0%	2%	0%	0%	0%	0%	1%	0%	0%	
your insurance plan	Total	508	53	103	66	98	130	26	183	62	236	

		OVERAL										
		L	RA	CE		EDUCATI	ON LEVEL	-		INCOME	RANGES	
						Some						
			White /		High School or	college,	College	Advance		COEL to	\$75k to <	
		Overall	Caucasia n	All others	less	no degree		Advance d degree	< \$25k	\$75k	\$150k	\$150k +
UNWEIGHTED COUNT	Unweighted count	660	528		139	144	207	165	79	·		135
Have you, in the last year taken	Yes I have	39%	42%	37%	34%	52%	34%	30%	28%	40%	50%	39%
any prescription medication?	No I have not	59%	57%	63%	66%	48%	64%	66%	72%	60%	50%	60%
	Don't Know / Refused	1%	%	0%	0%	0%	2%	4%	0%	0%	1%	1%
	Total	252	162	81	58	85	67	41	28	68	71	56
On average, how much do you	Less than \$10 a month	18%	19%	15%	21%	20%	9%	18%	29%	13%	20%	9%
	\$10 and \$24 a month	19%	18%	28%	14%	18%	28%	23%	18%	18%	17%	32%
prescription drugs, including any co-pays or other out-of-pocket	\$25 to \$49 a month	23%	23%	26%	23%	18%	34%	18%	18%	28%	25%	24%
expenses?	\$50 to \$99 a month	17%	18%	13%	16%	23%	12%	18%	11%	22%	18%	11%
<u> </u>	\$100 a month or more	22%	22%	18%	24%	21%	15%	22%	24%	19%	19%	23%
	Don't Know / Refused	1%	1%		2%	0%			0%	0%	1%	2%
	Total	408	327	67	174	89	79	63	84	125	104	46
	Very easy	42%	44%	34%	31%	44%	52%	60%	26%	39%	46%	66%
it for you to afford to pay the cost	Somewhat easy	26%	26%	31%	27%	22%	28%	26%	26%	22%	35%	18%
of your prescription medicine?	Somewhat difficult	22%	22%	20%	31%	23%	14%	8%	31%	29%	14%	11%
	Very difficult	9%	8%	15%	11%	11%			16%		4%	5%
	Don't Know / Refused	%	%	0%	%	0%	%	1%	1%	0%	%	0%
	Total	408	327	67	174	89	79	63	84	125	104	46
	Easy	68%	69%	65%	58%	66%	80%	86%	52%	61%	81%	84%
	Difficult	31%	31%		41%	34%	19%	13%	47%	39%	19%	16%
of your prescription medicine?	Don't know / Refused	%	%	0%	%	0%	%		1%	0%	%	0%
	Total	408	327	67	174	89	79	63	84	125	104	46
	Yes I have	36%	37%	36%	41%	31%	33%	38%	49%	42%	30%	31%
Been told your plan would not	No I have not	62%	61%	64%	59%	66%	67%	58%	47%	57%	68%	69%
cover a drug prescribed by your doctor	Don't Know / Refused	2%	2%		%	4%	%		4%	1%		%
	Total	508	395		194	133		75	92			
the past 12 months, have you Ye	Yes I have	24%	21%		26%	26%	15%	26%	38%	29%		
Had a delay of 2 days or more to	No I have not	76%	78%	68%	73%	74%	85%	74%	61%	71%	84%	81%
fill your prescription because of your insurance plan	Don't Know / Refused	%	%		1%	0%	0%	0%	2%	0%		
Joancardinos pian	Total	508	395	97	194	133	102	75	92	152	140	69

		OVERAL L		REG	IONS		FAV - TRUMP	FAV - BAKER	FAV - WARRE N
		Overall	Western / Central MA	Southeas t MA	Outer Boston Suburbs	Boston / Inner Suburbs	Total favorable	Total favorable	Total favorable
UNWEIGHTED COUNT	Unweighted count	660	179	96	228	157	193	467	271
Have you, in the last year taken	Yes I have	39%	25%	56%	43%	38%	30%	37%	41%
any prescription medication?	No I have not	59%	73%	44%	55%	62%	69%	62%	58%
	Don't Know / Refused	1%	2%	0%	2%	0%	2%	2%	1%
	Total	252	51	29	101	70	61	163	114
On average, how much do you	Less than \$10 a month	18%	18%	26%	15%	17%	26%	20%	16%
spend each month on all of YOUR	\$10 and \$24 a month	19%	15%	13%	16%	29%	14%	23%	25%
prescription drugs, including any	\$25 to \$49 a month	23%	24%	10%	27%	23%	18%	23%	24%
co-pays or other out-of-pocket expenses?	\$50 to \$99 a month	17%	16%	25%	20%	11%	15%	18%	19%
expenses:	\$100 a month or more	22%	23%	25%	21%	19%	26%	16%	17%
	Don't Know / Refused	1%	3%	1%	1%	0%	1%	1%	0%
	Total	408	117	55	118	119	109	274	171
In general, how easy or difficult is	Very easy	42%	40%	44%	44%	42%	51%	44%	38%
it for you to afford to pay the cost	Somewhat easy	26%	24%	25%	25%	30%	24%	29%	31%
of your prescription medicine?	Somewhat difficult	22%	27%	21%	23%	17%	18%	18%	20%
	Very difficult	9%	10%	10%	6%	12%	7%	8%	10%
	Don't Know / Refused	%	0%	1%	1%	0%	%	%	1%
	Total	408	117	55	118	119	109	274	171
In general, how easy or difficult is	Easy	68%	64%	69%	70%	71%	75%	73%	69%
it for you to afford to pay the cost	Difficult	31%	36%	30%	30%	29%	25%	26%	30%
of your prescription medicine?	Don't know / Refused	%	0%	1%	1%	0%	%	%	1%
	Total	408	117	55	118	119	109	274	171
In the past 12 months, have you	Yes I have	36%	42%	33%	41%	28%	29%	35%	38%
Been told your plan would not	No I have not	62%	58%	64%	57%	70%	68%	64%	62%
cover a drug prescribed by your	Don't Know / Refused	2%	0%	3%	2%	2%	3%	2%	%
doctor	Total	508	129	71	161	146	127	334	219
In the past 12 months, have you	Yes I have	24%	25%	26%	21%	24%	19%	21%	26%
Had a delay of 2 days or more to	No I have not	76%	74%	74%	79%	76%	81%	78%	74%
fill your prescription because of	Don't Know / Refused	%	1%	0%	0%	0%	0%	%	1%
your insurance plan	Total	508	129	71	161	146	127	334	219

Fi	ield	Dates:	May	9-13,	2019	

Have you, in the last year taken any prescription medication?		L	AL HAVE DRUG COVERAGE?		TAKE DRUG NOW / RECENTLY?		ADDICTION: KNOW SOMEONE?			S: HOW OUS?	
Have you, in the last year taken any prescription medication?									Crisis / major	Minor / not really a	
Have you, in the last year taken any prescription medication?		Overall	Yes	No	Yes	No	Yes	No	problem	problem	
any prescription medication?	Unweighted count	660	579	73		143	352	305	607	42	
	Yes I have	39%	43%	32%	100%	0%	42%	37%	40%	36%	
i i	No I have not	59%	55%	68%	0%	100%	57%	62%	58%	64%	
	Don't Know / Refused	1%	1%	0%	0%	%	1%	1%	1%		
	Total	252	184	57	99	150	143	107	232	16	
	Less than \$10 a month	18%	19%	10%	18%	0%	19%	17%	19%	13%	
spend each month on all of YOUR		19%	19%	25%	19%	0%	17%	23%	19%	19%	
ro-nave or other out-of-nocket	\$25 to \$49 a month	23%	24%	8%	23%	0%	23%	23%	23%	20%	
expenses?	\$50 to \$99 a month	17%	19%	5%	17%	0%	16%	18%	18%	7%	
·	\$100 a month or more	22%	20%	43%	22%	0%	24%	17%	20%	41%	
	Don't Know / Refused	1%	%	8%	1%	0%	1%	2%	1%	0%	
	Total	408	365	39	408	0	232	174	371	30	
n general, how easy or difficult is	Very easy	42%	45%	20%	42%	0%	39%	46%	43%	28%	
t for you to afford to pay the cost	Somewhat easy	26%	26%	26%	26%	0%	27%	26%	27%	19%	
of your prescription medicine?	Somewhat difficult	22%	20%	36%	22%	0%	23%	19%	20%	42%	
	Very difficult	9%	9%	18%	9%	0%	10%	8%	9%	11%	
	Don't Know / Refused	%	%	0%	%	0%	%	1%	%	0%	
	Total	408	365	39	408	0	232	174	371	30	
n general, how easy or difficult is	Easy	68%	71%	46%	68%	0%	66%	72%	70%	47%	
	Difficult	31%	29%	54%	31%	0%	34%	27%	29%	53%	
of your prescription medicine?	Don't know / Refused	%	%	0%	%	0%	%	1%	%	0%	
	Total	408	365	39	408	0	232	174	371	30	
n the past 12 months, have you	Yes I have	36%	36%	33%	36%	0%	41%	30%	35%	58%	
	No I have not	62%	62%	61%	62%	0%	57%	69%	63%	42%	
cover a drug prescribed by your	Don't Know / Refused	2%	1%	6%	2%	0%	2%	1%	2%	0%	
doctor	Total	508	445	57	508	0	293	212	465	36	
n the past 12 months, have you	Yes I have	24%	23%	31%	24%	0%	29%	16%	24%	29%	
	No I have not	76%	77%	69%	76%	0%	71%	83%	76%	71%	
ill your prescription because of	Don't Know / Refused	%	%	0%	%	0%	0%	1%	%		
our insurance plan	Total	508	445	57	508	0 / 0	293	212	465	36	

		OVERAL	REG.									
		L	VOTER		PARTY ID		GEN	DER		AGE CAT	EGORIES	
		Overall	Register ed Voters	Dem	Rep	Ind / Other	Male	Female	18 to 29	30 to 44	45 to 59	60+
UNWEIGHTED COUNT	Unweighted count	660	551	193	76	324	342	318	73	133		194
In the past 12 months, have you	Yes I have	28%	27%	28%	24%	29%	24%	30%	27%	40%	26%	21%
Been required by your insurance	No I have not	70%	70%	71%	76%	68%	75%	67%	71%	58%	71%	77%
company to try a less expensive	Don't Know / Refused	2%	3%	1%	0%	4%	1%	3%	2%	2%	2%	2%
drug before you could get the more expensive drug prescribed	Total	508	380	156	66	232	208	300	92	117	140	159
In the past 12 months, have you	Yes I have	24%	24%	22%	24%	27%	16%	30%	30%	23%	27%	19%
Not filled a prescription for a	No I have not	76%	76%	78%	76%	73%	84%	70%	70%	77%	73%	81%
medicine on schedule because of	Don't Know / Refused	0%	0%	0%	0%	0%	0%	0%	0%	0%	0%	0%
the cost	Total	508	380	156	66	232	208	300	92	117	140	159
In the past 12 months, have you	Yes I have	16%	16%	17%	8%	18%	14%	18%	22%	20%	11%	15%
	No I have not	84%	84%	83%	92%	82%	86%	82%	78%	80%	89%	85%
longer because of the cost	Don't Know / Refused	0%	0%	0%	0%	0%	0%	0%	0%	0%	0%	0%
	Total	508	380	156	66	232	208	300	92	117	140	159
In the past 12 months, have you	Yes I have	19%	20%	21%	14%	20%	17%	21%	23%	21%	19%	16%
Skipped doses of medication to	No I have not	81%	80%	79%	86%	80%	83%	79%	77%	79%	81%	84%
make them last longer because of	Don't Know / Refused	0%	0%	0%	0%	0%	0%	0%	0%	0%	0%	0%
the cost	Total	508	380	156	66	232	208	300	92	117	140	159
In the past 12 months, have you	Yes I have	23%	22%	21%	19%	26%	17%	28%	41%	29%	20%	12%
Taken an over-the-counter drug	No I have not	77%	78%	79%	81%	74%	83%	72%	59%	71%	80%	88%
instead of getting a prescription	Don't Know / Refused	0%	0%	0%	0%	0%	0%	0%	0%	0%	0%	0%
filled because of the cost	Total	508	380	156	66	232	208	300	92	117	140	159
Did your condition get worse as a	Yes it got worse	43%	46%	54%	30%	38%	53%	38%	38%	46%	46%	40%
result of not taking your	No it did not get worse	52%	50%	42%	70%	55%	41%	58%	62%	47%	50%	51%
prescription as recommended, or	Don't Know / Refused	5%	4%	4%	0%	7%	7%	4%	0%	7%	4%	9%
did it not get worse?	Total	191	141	64	18	91	58	133	47	51	49	45
In the past 12 months, have you	Yes I have	24%	23%	24%	13%	26%	15%	30%	28%	22%	23%	23%
had to cut back in other areas to	No I have not	76%	77%	75%	87%	74%	85%	70%	72%	78%	76%	77%
afford your prescription drugs?	Don't Know / Refused	%	%	%	0%	%	0%	1%	0%	0%	1%	%
	Total	508	380	156	66	232	208	300	92	117	140	159

		OVERAL L		PART	Y AND GE	NDER			AGE AND) GENDER	
		Overall	Dem men	Dem women	Republic ans	Ind men	Ind women	Men age 18-44	Women age 18- 44	Men age 45+	Women age 45+
UNWEIGHTED COUNT	Unweighted count	660	87	106	76	167	146	44	162	139	314
In the past 12 months, have you	Yes I have	28%	16%	34%	24%	29%	29%	28%	35%	17%	25%
Been required by your insurance	No I have not	70%	84%	64%	76%	69%	66%	64%	64%	82%	73%
company to try a less expensive	Don't Know / Refused	2%	0%	2%	0%	3%	5%	8%	1%	1%	2%
drug before you could get the more expensive drug prescribed	Total	508	53	103	66	98	130	26	183	62	236
In the past 12 months, have you	Yes I have	24%	17%	25%	24%	16%	35%	21%	27%	12%	26%
Not filled a prescription for a	No I have not	76%	83%	75%	76%	84%	65%	79%	73%	88%	74%
medicine on schedule because of	Don't Know / Refused	0%	0%	0%	0%	0%	0%	0%	0%	0%	0%
the cost	Total	508	53	103	66	98	130	26	183	62	236
In the past 12 months, have you	Yes I have	16%	14%	19%	8%	15%	22%	32%	19%	9%	14%
	No I have not	84%	86%	81%	92%	85%	78%	68%	81%	91%	86%
longer because of the cost	Don't Know / Refused	0%	0%	0%	0%	0%	0%	0%	0%	0%	0%
	Total	508	53	103	66	98	130	26	183	62	236
In the past 12 months, have you	Yes I have	19%	24%	19%	14%	14%	25%	28%	21%	13%	18%
Skipped doses of medication to	No I have not	81%	76%	81%	86%	86%	75%	72%	79%	87%	82%
make them last longer because of	Don't Know / Refused	0%	0%	0%	0%	0%	0%	0%	0%	0%	0%
the cost	Total	508	53	103	66	98	130	26	183	62	236
In the past 12 months, have you	Yes I have	23%	13%	25%	19%	20%	31%	24%	35%	13%	17%
Taken an over-the-counter drug	No I have not	77%	87%	75%	81%	80%	69%	76%	65%	87%	83%
instead of getting a prescription	Don't Know / Refused	0%	0%	0%	0%	0%	0%	0%	0%	0%	0%
filled because of the cost	Total	508	53	103	66	98	130	26	183	62	236
Did your condition get worse as a	Yes it got worse	43%	58%	52%	30%	46%	35%	82%	38%	55%	41%
result of not taking your	No it did not get worse	52%	35%	45%	70%	45%	60%	18%	58%	35%	53%
prescription as recommended, or	Don't Know / Refused	5%	7%	3%	0%	9%	6%	0%	4%	9%	6%
did it not get worse?	Total	191	17	47	18	29	61	10	88	13	81
In the past 12 months, have you	Yes I have	24%	14%	29%	13%	14%	36%	24%	25%	9%	26%
had to cut back in other areas to	No I have not	76%	86%	70%	87%	86%	64%	76%	75%		73%
afford your prescription drugs?	Don't Know / Refused	%	0%	1%	0%	0%	1%	0%	0%	0%	1%
	Total	508	53	103	66	98	130	26	183		

		<u> </u>	<u> </u>		I							
		OVERAL										
		L	RA	CE		EDUCATION	ON LEVEL	-		INCOME	RANGES	
			White / Caucasia		High School or	Some college, no		Advance			\$75k to <	
		Overall	n	All others	less	degree	(BA/BS)	d degree	< \$25k	\$75k	\$150k	\$150k +
UNWEIGHTED COUNT	Unweighted count	660		103			_	165			197	135
In the past 12 months, have you	Yes I have	28%		31%	29%		26%	26%	38%	35%	19%	26%
Been required by your insurance company to try a less expensive	No I have not	70%		66%	68%		73%	73%	57%	63%	80%	72%
drug before you could get the	Don't Know / Refused	2%		4%	3%			2%	5%		1%	
more expensive drug prescribed	Total	508	395	97	194	133	102	75	92	152	140	69
In the past 12 months, have you	Yes I have	24%		34%	32%	25%	18%	11%	40%	29%	22%	5%
Not filled a prescription for a	No I have not	76%	78%	66%	68%	75%	82%	89%	60%	71%	78%	95%
medicine on schedule because of the cost	Don't Know / Refused	0%	0%	0%	0%	0%	0%	0%	0%	0%	0%	0%
the cost	Total	508	395	97	194	133	102	75	92	152	140	69
In the past 12 months, have you	Yes I have	16%	16%	19%	19%	16%	12%	12%	38%	17%	9%	4%
Cut pills in half to make them last	No I have not	84%	84%	81%	81%	84%	88%	88%	62%	83%	91%	96%
longer because of the cost	Don't Know / Refused	0%	0%	0%	0%	0%	0%	0%	0%	0%	0%	0%
	Total	508	395	97	194	133	102	75	92	152	140	69
In the past 12 months, have you	Yes I have	19%	17%	31%	27%	17%	13%	10%	34%	25%	13%	4%
Skipped doses of medication to	No I have not	81%	83%	69%	73%	83%	87%	90%	66%	75%	87%	96%
make them last longer because of the cost	Don't Know / Refused	0%	0%	0%	0%	0%	0%	0%	0%	0%	0%	0%
the cost	Total	508	395	97	194	133	102	75	92	152	140	69
In the past 12 months, have you	Yes I have	23%	21%	37%	20%	27%	27%	19%	38%	22%	23%	14%
Taken an over-the-counter drug	No I have not	77%	79%	63%	80%	73%	73%	81%	62%	78%	77%	86%
instead of getting a prescription filled because of the cost	Don't Know / Refused	0%	0%	0%	0%	0%	0%	0%	0%	0%	0%	0%
illied because of the cost	Total	508	395	97	194	133	102	75	92	152	140	69
Did your condition get worse as a	Yes it got worse	43%	45%	39%	55%	34%	30%	46%	63%	51%	26%	11%
result of not taking your	No it did not get worse	52%	49%	59%	40%	61%	68%	45%	29%	45%	71%	75%
prescription as recommended, or	Don't Know / Refused	5%	6%	3%	5%	5%	2%	9%	8%	4%	3%	13%
did it not get worse?	Total	191	136	51	76	52	38	23	47	67	51	12
In the past 12 months, have you	Yes I have	24%	22%	29%	32%	18%	18%	17%	40%	35%	10%	5%
had to cut back in other areas to	No I have not	76%	78%	71%	68%	81%	82%	81%	60%	65%	90%	95%
afford your prescription drugs?	Don't Know / Refused	%	1%	0%	0%	1%	0%	2%	0%	%	0%	0%
	Total	508	395	97	194	133	102	75	92	152	140	69

		OVERAL L		REG	IONS		FAV - TRUMP	FAV - BAKER	FAV - WARRE N
		Overall	Western / Central MA	Southeas t MA	Outer Boston Suburbs	Boston / Inner Suburbs	Total favorable	Total favorable	Total favorable
UNWEIGHTED COUNT	Unweighted count	660	179		228	157		467	271
In the past 12 months, have you	Yes I have	28%	34%	32%	26%	23%	21%	25%	28%
Been required by your insurance	No I have not	70%	63%	67%	73%	75%	78%	72%	70%
company to try a less expensive	Don't Know / Refused	2%	4%	1%	1%	2%	1%	3%	2%
drug before you could get the more expensive drug prescribed	Total	508	129	71	161	146	127	334	219
In the past 12 months, have you	Yes I have	24%	24%	27%	25%	22%	18%	22%	22%
Not filled a prescription for a	No I have not	76%	76%	73%	75%	78%	82%	78%	78%
medicine on schedule because of the cost	Don't Know / Refused	0%	0%	0%	0%	0%	0%	0%	0%
the cost	Total	508	129	71	161	146	127	334	219
In the past 12 months, have you	Yes I have	16%	10%	23%	15%	20%	10%	13%	16%
Cut pills in half to make them last	No I have not	84%	90%	77%	85%	80%	90%	87%	84%
longer because of the cost	Don't Know / Refused	0%	0%	0%	0%	0%	0%	0%	0%
	Total	508	129	71	161	146	127	334	219
In the past 12 months, have you	Yes I have	19%	19%	23%	15%	22%	13%	13%	19%
Skipped doses of medication to	No I have not	81%	81%	77%	85%	78%	87%	87%	81%
make them last longer because of the cost	Don't Know / Refused	0%	0%	0%	0%	0%	0%	0%	0%
the cost	Total	508	129	71	161	146	127	334	219
In the past 12 months, have you	Yes I have	23%	19%	25%	23%	27%	17%	21%	22%
Taken an over-the-counter drug	No I have not	77%	81%	75%	77%	73%	83%	79%	78%
instead of getting a prescription filled because of the cost	Don't Know / Refused	0%	0%	0%	0%	0%	0%	0%	0%
illied because of the cost	Total	508	129	71	161	146	127	334	219
Did your condition get worse as a	Yes it got worse	43%	56%	42%	40%	37%	41%	43%	43%
result of not taking your	No it did not get worse	52%	44%	46%	56%	57%	49%	52%	54%
prescription as recommended, or did it not get worse?	Don't Know / Refused	5%	0%	12%	5%	5%	10%	5%	3%
ald it flot get worse:	Total	191	40	29	55	67	34	110	83
In the past 12 months, have you	Yes I have	24%	31%	26%	17%	24%	14%	17%	21%
had to cut back in other areas to	No I have not	76%	69%	74%	82%	76%	86%	83%	79%
afford your prescription drugs?	Don't Know / Refused	%	0%	0%	1%	%	0%	%	%
	Total	508	129	71	161	146	127	334	219

		OVERAL L	HAVE COVER		TAKE DR / RECE	UG NOW NTLY?	ADDIC KNO SOME	OW		OS: HOW IOUS?	
									Crisis /	Minor / not really a	
		Overall	Yes	No	Yes	No	Yes	No	problem	problem	
UNWEIGHTED COUNT	Unweighted count	660	579	73	513	143	352	305	607	42	
In the past 12 months, have you	Yes I have	28%	28%	25%	28%	0%	34%	19%	28%	22%	
Been required by your insurance	No I have not	70%	69%	75%	70%	0%	65%	78%	69%	77%	
company to try a less expensive drug before you could get the	Don't Know / Refused	2%	2%	%	2%	0%	1%	4%	2%	1%	
more expensive drug prescribed	Total	508	445	57	508	0	293	212	465	36	
In the past 12 months, have you	Yes I have	24%	22%	39%	24%	0%	31%	15%	24%	34%	
Not filled a prescription for a	No I have not	76%	78%	61%	76%	0%	69%	85%	76%	66%	
medicine on schedule because of	Don't Know / Refused	0%	0%	0%	0%	0%	0%	0%	0%	0%	
the cost	Total	508	445	57	508	0	293	212	465	36	
In the past 12 months, have you	Yes I have	16%	15%	27%	16%	0%	17%	15%	15%	30%	
Cut pills in half to make them last	No I have not	84%	85%	73%	84%	0%	83%	85%	85%	70%	
longer because of the cost	Don't Know / Refused	0%	0%	0%	0%	0%	0%	0%	0%	0%	
	Total	508	445	57	508	0	293	212	465	36	
In the past 12 months, have you	Yes I have	19%	18%	33%	19%	0%	22%	16%	19%	25%	
Skipped doses of medication to	No I have not	81%	82%	67%	81%	0%	78%	84%	81%	75%	
make them last longer because of	Don't Know / Refused	0%	0%	0%	0%	0%	0%	0%	0%	0%	
the cost	Total	508	445	57	508	0	293	212	465	36	
In the past 12 months, have you	Yes I have	23%	22%	36%	23%	0%	29%	17%	24%	23%	
Taken an over-the-counter drug	No I have not	77%	78%	64%	77%	0%	71%	83%	76%	77%	
instead of getting a prescription	Don't Know / Refused	0%	0%	0%	0%	0%	0%	0%	0%	0%	
filled because of the cost	Total	508	445	57	508	0	293	212	465	36	
Did your condition get worse as a	Yes it got worse	43%	41%	56%	43%	0%	47%	34%	40%	72%	
result of not taking your	No it did not get worse	52%	54%	41%	52%	0%	52%	54%	55%	24%	
prescription as recommended, or	Don't Know / Refused	5%	5%	3%	5%	0%	2%	12%	5%	4%	
did it not get worse?	Total	191	160	29	191	0	131	61	176	14	
In the past 12 months, have you	Yes I have	24%	22%	37%	24%	0%	29%	15%	23%	28%	
had to cut back in other areas to	No I have not	76%	77%	63%	76%	0%	70%	85%	77%	70%	
afford your prescription drugs?	Don't Know / Refused	%	1%	0%		0%	%	1%	%	2%	

445

508

293

212

465

Total



		OVERAL L	REG. VOTER		PARTY ID		GEN	DER		AGE CAT	EGORIES	
			Register ed			Ind /						
		Overall	Voters	Dem	Rep	Other	Male	Female		30 to 44		60+
UNWEIGHTED COUNT	Unweighted count	660	551	193	76	324	342	318	73			194
CUT BACK TO PAY FOR	Yes I have	15%	14%		11%	19%	11%	17%	17%			12%
DRUGS? Utility bills like heat and electricity	No I have not	83%	84%	84%	84%	80%	86%	81%	81%	86%	78%	86%
leiectricity	Don't Know / Refused	2%	3%		5%	1%		2%	2%		5%	2%
	Total	508	380	156	66	232	208	300	92	117	140	159
CUT BACK TO PAY FOR	Yes I have	8%	8%	8%	4%	9%	6%	10%	10%	12%	9%	3%
DRUGS? Paying rent or mortgage	No I have not	90%	89%	88%	92%	90%	91%	88%	88%	88%	86%	95%
on time	Don't Know / Refused	2%	3%	3%	5%	1%	3%	2%	2%	0%	5%	2%
	Total	508	380	156	66	232	208	300	92	117	140	159
CUT BACK TO PAY FOR	Yes I have	19%	20%	20%	12%	21%	14%	22%	20%	20%	18%	17%
DRUGS? Food	No I have not	79%	77%	76%	83%	79%	82%	77%	78%	79%	78%	81%
	Don't Know / Refused	2%	3%	3%	5%	1%	4%	1%	2%	2%	4%	2%
	Total	508	380	156	66	232	208	300	92	117	140	159
How serious of a problem do you	A crisis	53%	53%	45%	66%	52%	53%	53%	55%	52%	54%	51%
think the addiction to heroin and	A major problem	39%	40%	45%	27%	41%	37%	40%	40%	40%	37%	37%
other opiates such as prescription painkillers is in Massachusetts?	A minor problem	5%	4%	3%	5%	5%	6%	4%	2%	6%	5%	6%
pairikillers is iii wassacriusetts!	Not really a problem	2%	2%	5%	2%	%	3%	1%	3%	2%	3%	1%
	Don't Know / Refused	2%	1%	1%	%	1%	1%	2%	0%	0%	2%	4%
	Total	660	491	208	86	300	314	346	145	158	178	178
How serious of a problem do you	Crisis / major problem	91%	93%	91%	93%	93%	90%	93%	95%	92%	90%	89%
think the addiction to heroin and	Minor / not really a problem	7%	6%	8%	7%	6%	9%	5%	5%	8%	8%	7%
other opiates such as prescription painkillers is in Massachusetts?	Don't know / Refused	2%	1%	1%	%	1%	1%	2%	0%	0%	2%	4%
pairikillers is in Massachusetts?	Total	660	491	208	86	300	314	346	145	158	178	178
Do you know anyone who has	Yes, know someone	57%	56%	52%	62%	59%	55%	59%	67%	64%	56%	43%
struggled with an addiction to	No, do not know anyone	42%	44%	47%	38%	41%	45%	40%	33%	34%	44%	55%
heroin or other opiates in the last	Don't Know / Refused	1%	%	%	0%	%	%	1%	0%	1%	0%	1%
year?	Total	660	491	208	86	300	314	346	145	158	178	178

vear?

OVERAL L PARTY AND GENDER AGE AND GENDER Women age 18-Women Dem Republic Ind Men age Dem Men age Overall 18-44 44 45+ age 45+ men women ans Ind men women UNWEIGHTED COUNT Unweighted count 660 87 106 76 146 162 139 314 167 **CUT BACK TO PAY FOR** Yes I have 15% 11% 13% 11% 13% 24% 10% 16% 7% 16% DRUGS? Utility bills like heat and No I have not 83% 83% 85% 84% 85% 75% 83% 84% 90% 81% electricity Don't Know / Refused 2% 6% 2% 5% 1% 6% 0% 3% 4% Total 508 53 103 66 98 130 26 183 62 236 CUT BACK TO PAY FOR Yes I have 8% 9% 8% 4% 4% 14% 18% 11% 8% 5% DRUGS? Paying rent or mortgage No I have not 92% 89% 91% 90% 85% 90% 95% 86% 76% 89% on time Don't Know / Refused 2% 6% 2% 5% 1% 6% 0% 3% 4% 236 Total 508 53 103 66 98 130 26 183 62 CUT BACK TO PAY FOR Yes I have 19% 24% 19% 12% 13% 27% 24% 19% 9% 20% DRUGS? Food No I have not 79% 66% 81% 83% 86% 72% 70% 80% 88% 77% Don't Know / Refused 2% 10% 0% 5% 6% 3% 3% 1% 1% Total 508 53 103 66 98 130 26 183 62 236 How serious of a problem do you A crisis 53% 41% 49% 66% 53% 51% 51% 54% 62% 50% think the addiction to heroin and 27% 39% 39% 46% 45% 38% 44% 39% 41% 29% A major problem other opiates such as prescription A minor problem 7% 5% 5% 5% 5% 5% 1% 6% 4% 5% painkillers is in Massachusetts? Not really a problem 2% 7% 3% 2% 1% 0% 6% 1% 2% 2% 0% 3% Don't Know / Refused 2% 2% % 2% % 0% 0% 2% 232 272 660 85 123 86 142 152 71 84 Total How serious of a problem do you Crisis / major problem 91% 86% 94% 93% 91% 95% 90% 95% 89% 91% think the addiction to heroin and Minor / not really a problem 7% 14% 4% 7% 7% 5% 10% 5% 7% 8% other opiates such as prescription Don't know / Refused 2% 3% 2% 0% 2% % 0% 0% 2% painkillers is in Massachusetts? 123 86 152 232 272 Total 660 85 142 71 84 Do you know anyone who has Yes, know someone 57% 46% 57% 62% 56% 62% 66% 65% 55% 48% struggled with an addiction to No, do not know anyone 42% 54% 43% 38% 44% 38% 34% 34% 45% 51% heroin or other opiates in the last Don't Know / Refused 1% 1% 0% 1% 0% 0% 1% 1%

0%

85

123

660

86

142

152

71

232

Total

0%

84

272



		OVERAL										
		L	RA	CE		EDUCATI	ON LEVEL			INCOME	RANGES	
			White /		l limb	Some	Callaga					
			Caucasia		High School or	college, no	College	Advance		\$25k to <	\$75k to <	
		Overall	n	All others		degree	(BA/BS)	d degree	< \$25k	\$75k	\$150k	\$150k +
UNWEIGHTED COUNT	Unweighted count	660	528	103	139	144	207	165	79	164	197	135
CUT BACK TO PAY FOR	Yes I have	15%	13%	21%	22%	16%	4%	6%	30%	19%	6%	2%
DRUGS? Utility bills like heat and	No I have not	83%	84%	79%	74%	83%	95%	91%	65%	79%	92%	97%
electricity	Don't Know / Refused	2%	3%	%	4%	1%	1%	2%	5%	2%	2%	1%
	Total	508	395	97	194	133	102	75	92	152	140	69
CUT BACK TO PAY FOR	Yes I have	8%	7%	13%	9%	12%	4%	4%	18%	11%	1%	2%
DRUGS? Paying rent or mortgage	No I have not	90%	90%	86%	87%	87%	95%	94%	77%	87%	98%	97%
on time	Don't Know / Refused	2%	3%	%	4%	1%	1%	2%	5%	2%	2%	1%
	Total	508	395	97	194	133	102	75	92	152	140	69
CUT BACK TO PAY FOR	Yes I have	19%	16%	28%	26%	15%	15%	11%	38%	26%	5%	5%
DRUGS? Food	No I have not	79%	82%	69%	71%	83%	84%	87%	59%	71%	93%	94%
	Don't Know / Refused	2%	2%	3%	3%	3%	1%	2%	3%	3%	2%	1%
	Total	508	395	97	194	133	102	75	92	152	140	69
How serious of a problem do you	A crisis	53%	58%	39%	49%	62%	51%	49%	41%	56%	56%	55%
think the addiction to heroin and	A major problem	39%	35%	49%	40%	33%	40%	41%	44%	39%	37%	37%
other opiates such as prescription painkillers is in Massachusetts?	A minor problem	5%	4%	7%	5%	4%	6%	5%	9%	4%	4%	6%
pairikillers is in Massachusetts?	Not really a problem	2%	2%	4%	3%	1%	1%	4%	3%	1%	3%	1%
	Don't Know / Refused	2%	1%	2%	3%	0%	1%	2%	3%	1%	%	2%
	Total	660	489	148	232	173	146	104	112	193	175	103
How serious of a problem do you	Crisis / major problem	91%	93%	88%	90%	95%	91%	90%	84%	95%	93%	91%
think the addiction to heroin and	Minor / not really a problem	7%	6%	11%	8%	5%	8%	8%	13%	5%	7%	7%
other opiates such as prescription painkillers is in Massachusetts?	Don't know / Refused	2%	1%	2%	3%	0%	1%	2%	3%	1%	%	2%
painkillers is in Massachusetts?	Total	660	489	148	232	173	146	104	112	193	175	103
Do you know anyone who has	Yes, know someone	57%	60%	48%	59%	60%	57%	49%	53%	68%	58%	48%
struggled with an addiction to	No, do not know anyone	42%	40%	52%	39%	40%	43%	50%	47%	32%	42%	52%
heroin or other opiates in the last year?	Don't Know / Refused	1%	%	0%	1%	0%	0%	1%	0%	0%	1%	0%
year :	Total	660	489	148	232	173	146	104	112	193	175	103



		Ī							FAV -
		OVERAL		5-0			FAV -	FAV -	WARRE
		L		REG	IONS		TRUMP	BAKER	N
			Western		Outer	Boston /			
				Southeas		Inner	Total	Total	Total
		Overall	MA	t MA	Suburbs		favorable	favorable	favorable
UNWEIGHTED COUNT	Unweighted count	660	179	96	228	157	193	467	271
CUT BACK TO PAY FOR	Yes I have	15%	15%	20%	12%	15%	9%	12%	14%
DRUGS? Utility bills like heat and	No I have not	83%	84%	75%	84%	85%	88%	86%	84%
electricity	Don't Know / Refused	2%	1%	5%	4%	%	3%	2%	3%
	Total	508	129	71	161	146	127	334	219
CUT BACK TO PAY FOR	Yes I have	8%	10%	2%	7%	10%	5%	7%	7%
DRUGS? Paying rent or mortgage	No I have not	90%	89%	93%	88%	90%	92%	91%	90%
on time	Don't Know / Refused	2%	1%	5%	4%	%	3%	2%	3%
	Total	508	129	71	161	146	127	334	219
CUT BACK TO PAY FOR	Yes I have	19%	22%	18%	13%	22%	10%	13%	16%
DRUGS? Food	No I have not	79%	78%	78%	84%	76%	87%	86%	81%
	Don't Know / Refused	2%	1%	5%	3%	2%	3%	2%	3%
	Total	508	129	71	161	146	127	334	219
How serious of a problem do you	A crisis	53%	53%	59%	58%	44%	56%	56%	49%
think the addiction to heroin and	A major problem	39%	39%	36%	33%	45%	33%	36%	42%
other opiates such as prescription	A minor problem	5%	6%	1%	7%	3%	6%	4%	5%
painkillers is in Massachusetts?	Not really a problem	2%	1%	3%	1%	4%	2%	3%	3%
	Don't Know / Refused	2%	1%	1%	%	4%	2%	1%	1%
	Total	660	168	84	219	189	170	437	286
How serious of a problem do you	Crisis / major problem	91%	92%	95%	91%	89%	90%	92%	91%
think the addiction to heroin and	Minor / not really a problem	7%	7%	4%	8%	7%	8%	7%	8%
other opiates such as prescription	Don't know / Refused	2%	1%	1%	%	4%	2%	1%	1%
painkillers is in Massachusetts?	Total	660	168	84	219	189	170	437	286
Do you know anyone who has	Yes, know someone	57%	66%	62%	51%	54%	57%	56%	51%
struggled with an addiction to	No, do not know anyone	42%	34%	38%	49%	44%	43%	44%	
heroin or other opiates in the last	Don't Know / Refused	1%	1%	0%	0%	2%	0%	%	%
year?	Total	660	168	84	219	189	170	437	286



		OVERAL L	HAVE COVEF		TAKE DR / RECE		ADDIC KNO SOME	WC		S: HOW OUS?
									Crisis /	Minor / not really a
		Overall	Yes	No	Yes	No	Yes	No	problem	problem
UNWEIGHTED COUNT	Unweighted count	660	579	73	513	143	352	305	607	42
CUT BACK TO PAY FOR	Yes I have	15%	12%	35%	15%	0%	20%	8%	14%	23%
DRUGS? Utility bills like heat and	No I have not	83%	85%	64%	83%	0%	79%	89%	84%	69%
electricity	Don't Know / Refused	2%	3%	1%	2%	0%	2%	3%	2%	8%
	Total	508	445	57	508	0	293	212	465	36
CUT BACK TO PAY FOR	Yes I have	8%	7%	19%	8%	0%	10%	5%	9%	4%
DRUGS? Paying rent or mortgage	No I have not	90%	91%	81%	90%	0%	88%	92%	90%	88%
on time	Don't Know / Refused	2%	3%	1%	2%	0%	2%	3%	2%	8%
	Total	508	445	57	508	0	293	212	465	36
CUT BACK TO PAY FOR	Yes I have	19%	17%	34%	19%	0%	21%	14%	17%	30%
DRUGS? Food	No I have not	79%	81%	65%	79%	0%	77%	83%	81%	66%
	Don't Know / Refused	2%	3%	1%	2%	0%	2%	3%	2%	3%
	Total	508	445	57	508	0	293	212	465	36
How serious of a problem do you	A crisis	53%	54%	44%	53%	51%	65%	37%	58%	0%
think the addiction to heroin and	A major problem	39%	38%	45%	38%	39%	32%	47%	42%	0%
other opiates such as prescription painkillers is in Massachusetts?	A minor problem	5%	5%	6%	5%	3%	2%	8%	0%	69%
pairkillers is in Massachusetts:	Not really a problem	2%	2%	2%	2%	3%	%	5%	0%	31%
	Don't Know / Refused	2%	1%	3%	1%	3%	%	3%	0%	0%
	Total	660	549	96	508	150	376	280	603	46
How serious of a problem do you	Crisis / major problem	91%	92%	89%	92%	91%	98%	84%	100%	0%
think the addiction to heroin and	Minor / not really a problem	7%	7%	7%	7%	7%	2%	13%	0%	100%
other opiates such as prescription painkillers is in Massachusetts?	Don't know / Refused	2%	1%	3%	1%	3%	%	3%	0%	0%
pairikiiera ia iii waaaaciiaacta:	Total	660	549	96	508	150	376	280	603	46
Do you know anyone who has	Yes, know someone	57%	56%	57%	58%	55%	100%	0%	61%	20%
truggled with an addiction to	No, do not know anyone	42%	43%	43%		44%	0%	100%	39%	80%
heroin or other opiates in the last year?	Don't Know / Refused	1%	1%	0%	%	1%	0%	0%	%	0%
, your .	Total	660	549	96	508	150	376	280	603	46



OVERAL REG. **VOTER** PARTY ID **GENDER** AGE CATEGORIES Register Ind / ed Voters Other 18 to 29 30 to 44 45 to 59 60+ Overall Dem Rep Male Female UNWEIGHTED COUNT Unweighted count 660 551 193 76 324 342 318 73 133 259 194 Do you support or oppose Strongly support 28% 26% 41% 11% 24% 27% 29% 31% 23% 26% 32% opening clinics where people 27% 22% 23% 10% 21% 23% 20% 25% 20% 18% 23% Somewhat support using heroin and other opiates Somewhat oppose 13% 12% 11% 19% 13% 12% 13% 13% 11% 16% 10% could take their drugs under 30% 32% 17% 55% 34% 32% 29% 25% 42% 32% 22% Strongly oppose medical supervision so that Don't Know / Refused 8% 7% 5% 5% 8% 6% 9% 6% 3% 8% 12% medical staff could revive anyone 145 178 178 who overdoses? Total 660 491 208 86 300 314 346 158 Do you support or oppose 49% 48% 67% 20% 45% 50% 49% 56% 43% 44% 55% Support opening clinics where people Oppose 43% 44% 28% 74% 48% 44% 42% 38% 54% 48% 32% using heroin and other opiates Don't know / Refused 7% 5% 5% 8% 6% 9% 3% 8% 12% 8% 6% could take their drugs under Total 660 491 208 86 300 314 346 145 158 178 178 medical supervision so that 13% 12% 13% 11% 13% 13% 12% 12% 15% 12% 12% Do you support sending people to Strongly support prisons or jails against their will 13% 12% 11% 15% 11% 12% 13% 13% 12% 11% 15% Somewhat support for addiction treatment? Somewhat oppose 21% 23% 18% 32% 21% 25% 16% 20% 18% 25% 19% 48% 47% 56% 33% 44% 53% 51% 52% 46% 46% Strongly oppose 49% Don't Know / Refused 6% 7% 5% 3% 7% 7% 5% 1% 8% 6% 4% Total 660 491 208 86 300 314 346 145 158 178 178 25% 24% 24% 26% 23% 26% 25% 25% 27% 22% 28% Do you support sending people to Support prisons or jails against their will 69% 70% 75% 66% 70% 69% 69% 71% 70% 71% 65% Oppose for addiction treatment? Don't know / Refused 5% 6% 8% 7% 5% 6% 3% 7% 7% 1% 4% 660 491 208 86 300 314 346 145 158 178 178 Total 30% 28% 31% 28% 30% 30% 23% 29% 32% 34% How much have you heard or A great deal 30% read about the rapidly increasing 29% 28% 35% 21% 29% 28% 30% 38% 26% 26% 27% A fair amount costs of insulin, which is Not very much 20% 19% 21% 18% 20% 23% 16% 20% 19% 18% 21% commonly used to treat some Nothing at all 20% 21% 14% 26% 22% 18% 23% 17% 24% 24% 16% types of diabetes? 2% 2% 2% 4% 1% 1% 2% 2% 2% 1% 2% Don't Know / Refused 491 86 145 178 178 Total 660 208 300 314 346 158 58% 58% 63% 52% 57% 58% 59% 61% 55% 58% 61% How much have you heard or Great deal / fair amount read about the rapidly increasing 35% 44% 42% 41% 39% 37% 37% Not very much / nothing at all 40% 40% 44% 41% costs of insulin, which is Don't know / Refused 2% 2% 2% 4% 1% 1% 2% 2% 2% 1% 2% commonly used to treat some Total 660 491 208 86 300 314 346 145 158 178 178 types of diabetes?

		OVERAL L		PART	Y AND GE	NDER			AGE AND	GENDER	
		Overall	Dem men	Dem women	Republic ans	Ind men	Ind women	Men age 18-44	Women age 18- 44	Men age 45+	Women age 45+
UNWEIGHTED COUNT	Unweighted count	660	87	106	76	167	146	44	162	139	314
Do you support or oppose	Strongly support	28%	37%	43%	11%	26%	22%	31%	25%	22%	31%
opening clinics where people	Somewhat support	22%	31%	24%	10%	25%	16%	26%	22%	22%	20%
using heroin and other opiates could take their drugs under	Somewhat oppose	13%	8%	13%	19%	16%	11%	13%	12%	14%	13%
medical supervision so that	Strongly oppose	30%	18%	16%	55%	27%	40%	27%	36%	34%	25%
medical staff could revive anyone	Don't Know / Refused	8%	7%	3%	5%	5%	10%	4%	5%	8%	11%
who overdoses?	Total	660	85	123	86	142	152	71	232	84	272
Do you support or oppose	Support	49%	68%	67%	20%	52%	38%	56%	47%	44%	51%
opening clinics where people	Oppose	43%	26%	30%	74%	43%	52%	39%	48%	48%	38%
using heroin and other opiates	Don't know / Refused	8%	7%	3%	5%	5%	10%	4%	5%	8%	11%
could take their drugs under medical supervision so that	Total	660	85	123	86	142	152	71	232	84	272
Do you support sending people to	Strongly support	13%	12%	14%	11%	12%	14%	11%	14%	13%	12%
prisons or jails against their will	Somewhat support	13%	8%	14%	15%	11%	10%	10%	13%	10%	14%
for addiction treatment?	Somewhat oppose	21%	26%	13%	32%	23%	19%	27%	17%	29%	20%
	Strongly oppose	48%	52%	60%	33%	50%	48%	47%	52%	41%	48%
	Don't Know / Refused	5%	3%	%	8%	4%	10%	4%	4%	8%	7%
	Total	660	85	123	86	142	152	71	232	84	272
Do you support sending people to	Support	25%	19%	27%	26%	23%	23%	21%	27%	23%	26%
prisons or jails against their will	Oppose	69%	78%	73%	66%	74%	67%	75%	69%	70%	68%
for addiction treatment?	Don't know / Refused	5%	3%	%	8%	4%	10%	4%	4%	8%	7%
	Total	660	85	123	86	142	152	71	232	84	272
How much have you heard or	A great deal	30%	29%	28%	31%	30%	26%	33%	24%	29%	35%
read about the rapidly increasing	A fair amount	29%	25%	42%	21%	32%	27%	28%	33%	31%	25%
costs of insulin, which is	Not very much	20%	29%	15%	18%	20%	19%	26%	18%	20%	19%
commonly used to treat some types of diabetes?	Nothing at all	20%	12%	16%	26%	18%	26%	13%	23%	20%	20%
types of diabotos.	Don't Know / Refused	2%	5%	0%	4%	%	2%	0%	3%	1%	1%
	Total	660	85	123	86	142	152	71	232	84	272
How much have you heard or	Great deal / fair amount	58%	54%	70%	52%	61%	53%	61%	56%	59%	59%
read about the rapidly increasing	Not very much / nothing at all	40%	41%	30%	44%	38%	45%	39%	41%	40%	39%
costs of insulin, which is	Don't know / Refused	2%	5%	0%	4%	%	2%	0%	3%	1%	1%
commonly used to treat some types of diabetes?	Total	660	85	123	86	142	152	71	232	84	272

OVERAL L RACE **EDUCATION LEVEL INCOME RANGES** Some White / College High college, \$25k to < \$75k to < Caucasia School or graduate Advance All others degree (BA/BS) d degree < \$25k \$75k \$150k \$150k + Overall less UNWEIGHTED COUNT Unweighted count 660 528 103 139 144 207 79 164 197 135 165 27% Do you support or oppose Strongly support 28% 33% 25% 23% 31% 39% 32% 34% 23% 26% opening clinics where people 22% 22% 23% 20% 22% 25% 21% 28% 17% 20% 24% Somewhat support using heroin and other opiates Somewhat oppose 13% 13% 11% 11% 14% 14% 14% 19% 10% 14% 11% could take their drugs under 30% 30% 28% 36% 35% 24% 19% 17% 30% 35% 36% Strongly oppose medical supervision so that Don't Know / Refused 8% 8% 5% 9% 6% 6% 8% 4% 9% 7% 2% medical staff could revive anyone 112 175 103 who overdoses? Total 660 489 148 232 173 146 104 193 Do you support or oppose 49% 49% 56% 45% 45% 56% 59% 60% 51% 43% 50% Support opening clinics where people Oppose 43% 43% 39% 47% 49% 38% 33% 36% 40% 49% 47% using heroin and other opiates 2% Don't know / Refused 8% 5% 9% 6% 8% 9% 7% 8% 6% 4% could take their drugs under Total 660 489 148 232 173 146 104 112 193 175 103 medical supervision so that 13% 13% 13% 16% 14% 10% 7% 11% 17% 12% 10% Do you support sending people to Strongly support prisons or jails against their will 13% 12% 10% 12% 17% 9% 13% 6% 16% 13% 10% Somewhat support for addiction treatment? Somewhat oppose 21% 21% 21% 23% 17% 19% 23% 33% 15% 20% 22% 48% 54% 43% 46% 59% 53% 42% 48% 52% 53% Strongly oppose 48% Don't Know / Refused 7% 3% 5% 7% 5% 5% 6% 1% 6% 5% 4% Total 660 489 148 232 173 146 104 112 193 175 103 25% 25% 23% 27% 31% 19% 20% 18% 33% 25% Do you support sending people to Support 21% prisons or jails against their will 75% 69% 69% 76% 66% 63% 78% 75% 63% 72% 75% Oppose for addiction treatment? Don't know / Refused 5% 6% 7% 6% 3% 5% 7% 5% 4% 5% 1% 660 489 148 232 173 146 104 112 193 175 103 Total 32% 24% 33% 29% 25% 30% 31% 30% 30% How much have you heard or A great deal 30% 28% read about the rapidly increasing 29% 28% 34% 24% 27% 34% 36% 23% 25% A fair amount 31% 36% costs of insulin, which is Not very much 20% 18% 26% 21% 21% 19% 17% 21% 23% 22% 14% commonly used to treat some Nothing at all 20% 21% 14% 21% 20% 23% 16% 23% 14% 23% 22% types of diabetes? 2% 1% 2% 1% 3% 0% 2% 1% 2% 1% 0% Don't Know / Refused 489 232 Total 660 148 173 146 104 112 193 175 103 58% 60% 58% 57% 56% 58% 66% 54% 61% 54% 64% How much have you heard or Great deal / fair amount read about the rapidly increasing 39% 40% 41% 32% 45% 37% 44% Not very much / nothing at all 40% 41% 42% 36% costs of insulin, which is Don't know / Refused 2% 1% 2% 1% 3% 0% 2% 1% 2% 1% 0% commonly used to treat some Total 660 489 148 232 173 146 104 112 193 175 103 types of diabetes?

							,,	,,	FAV -
		OVERAL					FAV -	FAV -	WARRE
		L		REG	IONS		TRUMP	BAKER	N
			Western		Outer	Boston /			
				Southeas		Inner	Total	Total	Total
	G	Overall	MA	t MA	Suburbs	Suburbs		favorable	
UNWEIGHTED COUNT	Unweighted count	660	179		228	157	193	467	271
Do you support or oppose	Strongly support	28%	25%	20%	19%	44%			41%
opening clinics where people using heroin and other opiates	Somewhat support	22%	23%	22%	23%	18%	10%	25%	26%
could take their drugs under	Somewhat oppose	13%	12%	5%	17%	11%	10%	12%	12%
medical supervision so that	Strongly oppose	30%	36%	41%	32%	20%	52%	28%	14%
medical staff could revive anyone	Don't Know / Refused	8%	4%	12%	9%	7%	7%	8%	6%
who overdoses?	Total	660	168	84	219	189	170	437	286
Do you support or oppose	Support	49%	49%	42%	42%	62%	31%	53%	68%
opening clinics where people	Oppose	43%	48%	45%	49%	31%	62%	39%	26%
using heroin and other opiates	Don't know / Refused	8%	4%	12%	9%	7%	7%	8%	6%
could take their drugs under medical supervision so that	Total	660	168	84	219	189	170	437	286
Do you support sending people to	Strongly support	13%	16%	22%	12%	7%	15%	12%	10%
prisons or jails against their will	Somewhat support	13%	14%	12%	13%	11%	11%	12%	7%
for addiction treatment?	Somewhat oppose	21%	26%	20%	18%	20%	29%	23%	20%
	Strongly oppose	48%	39%	36%	53%	57%	36%	47%	62%
	Don't Know / Refused	5%	5%	10%	5%	5%	10%	5%	1%
	Total	660	168	84	219	189	170	437	286
Do you support sending people to	Support	25%	30%	34%	25%	18%	26%	24%	17%
prisons or jails against their will	Oppose	69%	66%	56%	70%	77%	64%	71%	82%
for addiction treatment?	Don't know / Refused	5%	5%	10%	5%	5%	10%	5%	1%
	Total	660	168	84	219	189	170	437	286
How much have you heard or	A great deal	30%	31%	32%	27%	31%	29%	29%	33%
read about the rapidly increasing	A fair amount	29%	26%	22%	29%	33%	26%	31%	32%
costs of insulin, which is	Not very much	20%	23%	25%	21%	13%	18%	19%	15%
commonly used to treat some	Nothing at all	20%	19%	16%	22%	22%	24%	19%	20%
types of diabetes?	Don't Know / Refused	2%	1%		2%	1%			1%
	25	270	. 70	770	270	. 70	370	-70	. 70

660

58%

40%

2%

660

168

57%

42%

1%

168

84

54%

41%

4%

84

219

56%

42%

2%

219

189

64%

35%

1%

189

170

55%

42%

3%

170

437

60%

38%

2%

437

286

64%

34%

1%

286

Total

Total

Great deal / fair amount

Don't know / Refused

Not very much / nothing at all

How much have you heard or

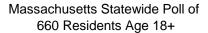
commonly used to treat some

costs of insulin, which is

types of diabetes?


read about the rapidly increasing

		OVERAL L			TAKE DRUG NOW / RECENTLY?		ADDICTION: KNOW SOMEONE?			S: HOW OUS?
		Overall	Yes	No	Yes	No	Yes	No	Crisis / major problem	Minor / not really a problem
UNWEIGHTED COUNT	Unweighted count	660	579	73	513	143	352	305	607	42
Do you support or oppose	Strongly support	28%	27%	28%	27%	32%	30%	26%	28%	21%
opening clinics where people	Somewhat support	22%	22%	22%	21%	23%	21%	23%	22%	12%
using heroin and other opiates	Somewhat oppose	13%	14%	7%	13%	10%	11%	15%	12%	17%
could take their drugs under	Strongly oppose	30%	29%	37%	31%	29%	35%	25%	30%	40%
medical supervision so that medical staff could revive anyone	Don't Know / Refused	8%	8%	5%	8%	6%	4%	11%	7%	9%
who overdoses?	Total	660	549	96	508	150	376	280	603	46
Do you support or oppose	Support	49%	49%	50%	48%	55%	50%	49%	51%	33%
opening clinics where people	Oppose	43%	43%	45%	44%	40%	45%	40%	42%	58%
using heroin and other opiates	Don't know / Refused	8%	8%	5%	8%	6%	4%	11%	7%	9%
could take their drugs under medical supervision so that	Total	660	549	96	508	150	376	280	603	46
	Strongly support	13%	12%	20%	13%	12%	16%	9%	13%	8%
	Somewhat support	13%	15%	2%	15%	6%	10%	15%	12%	19%
	Somewhat oppose	21%	21%	22%	20%	24%	19%	23%	20%	25%
	Strongly oppose	48%	47%	48%	47%	54%	51%	45%	49%	44%
	Don't Know / Refused	5%	5%	8%	6%	4%	4%	8%	6%	3%
	Total	660	549	96	508	150	376	280	603	46
Do you support sending people to	Support	25%	27%	22%	27%	18%	26%	24%	25%	27%
prisons or jails against their will	Oppose	69%	68%	70%	67%	78%	70%	68%	69%	69%
for addiction treatment?	Don't know / Refused	5%	5%	8%	6%	4%	4%	8%	6%	3%
	Total	660	549	96	508	150	376	280	603	46
How much have you heard or	A great deal	30%	30%	32%	32%	22%	33%	26%	29%	38%
read about the rapidly increasing	A fair amount	29%	29%	21%	30%	26%	31%	25%	30%	13%
costs of insulin, which is	Not very much	20%	17%	34%	16%	32%	18%	22%	20%	14%
commonly used to treat some types of diabetes?	Nothing at all	20%	23%	8%	21%	19%	17%	24%	19%	29%
	Don't Know / Refused	2%	1%	5%	2%	1%	%	3%	1%	6%
	Total	660	549	96	508	150	376	280	603	46
read about the rapidly increasing costs of insulin, which is	Great deal / fair amount	58%	59%	53%	62%	48%	65%	51%	59%	51%
	Not very much / nothing at all	40%	40%	42%	37%	51%	35%	45%	39%	43%
	Don't know / Refused	2%	1%	5%	2%	1%	%	3%	1%	6%
commonly used to treat some types of diabetes?	Total	660	549	96	508	150	376	280	603	46






			REG. VOTER		PARTY ID		GEN	DER		AGE CAT	EGORIES	
		Overall	Register ed Voters	Dem	Rep	Ind / Other	Male	Female	18 to 29	30 to 44	45 to 59	60+
UNWEIGHTED COUNT	Unweighted count	660	551	193	76	324	342	318	73	133	259	194
To the best of your knowledge,	Yes they have	31%	33%	30%	40%	30%	26%	35%	33%	37%	29%	26%
etruggled with the coet of inculin?	No they have not	66%	64%	67%	51%	68%	72%	61%	62%	62%	66%	73%
	Don't Know / Refused	3%	3%	2%	8%	2%	2%	4%	5%	2%	4%	1%
	Total	660	491	208	86	300	314	346	145	158	178	178



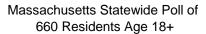


		OVERAL L		PART	Y AND GE	NDER		AGE AND	GENDER		
		Overall	Dem men	Dem women	Republic ans	Ind men	Ind women	Men age 18-44	Women age 18- 44	Men age 45+	Women age 45+
UNWEIGHTED COUNT	Unweighted count	660	87	106	76	167	146	44	162	139	314
To the best of your knowledge,	Yes they have	31%	24%	35%	40%	24%	36%	33%	35%	27%	28%
ctruggled with the cost of insulin?	No they have not	66%	76%	62%	51%	73%	62%	65%	61%	70%	69%
	Don't Know / Refused	3%	%	4%	8%	3%	2%	2%	4%	3%	2%
	Total	660	85	123	86	142	152	71	232	84	272






	ov		RA	CE		EDUCATI	ON LEVEL	-		INCOME	RANGES	
		Overall	White / Caucasia n	All others	High School or less	Some college, no degree		Advance d degree		\$25k to < \$75k	\$75k to < \$150k	\$150k +
UNWEIGHTED COUNT	Unweighted count	660	528	103	139	144	207	165	79	164	197	135
To the best of your knowledge,	Yes they have	31%	30%	36%	35%	34%	27%	24%	37%	37%	32%	18%
etrugglod with the coet of inculin?	No they have not	66%	67%	61%	64%	62%	69%	73%	62%	59%	66%	78%
	Don't Know / Refused	3%	3%	3%	1%	4%	4%	3%	%	4%	2%	4%
	Total	660	489	148	232	173	146	104	112	193	175	103





		OVERAL L	REGIONS				FAV - TRUMP	FAV - BAKER	FAV - WARRE N
		Overall	Western / Central MA	Southeas t MA	Outer Boston Suburbs	Boston / Inner Suburbs	Total favorable	Total favorable	Total favorable
UNWEIGHTED COUNT	Unweighted count	660	179	96	228	157	193	467	271
To the best of your knowledge,	Yes they have	31%	32%	42%	31%	25%	30%	30%	28%
have any close family or friends struggled with the cost of insulin?	No they have not	66%	65%	53%	67%	72%	69%	67%	70%
	Don't Know / Refused	3%	3%	5%	2%	3%	2%	3%	2%
	Total	660	168	84	219	189	170	437	286





		OVERAL L	RAL HAVE DRUG - COVERAGE?				ADDICTION: KNOW SOMEONE?		OPIOID SERI	S: HOW OUS?
		Overall	Yes	No	Yes	No	Yes	No	Crisis / major problem	Minor / not really a problem
UNWEIGHTED COUNT	Unweighted count	660	579	73	513	143	352	305	607	42
To the best of your knowledge,	Yes they have	31%	32%	28%	33%	25%	40%	20%	32%	19%
etrugglod with the coet of inculin?	No they have not	66%	65%	71%	64%	72%	58%	76%	65%	79%
	Don't Know / Refused	3%	3%	1%	3%	3%	2%	4%	3%	2%
	Total	660	549	96	508	150	376	280	603	46