

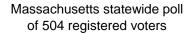
		OVERAL	PARTY	′ REGISTF	PATION		PART	Y AND GE	NDER	
		Overall		Republic	Unenroll ed / Other	Democra t men			Independ ent men	Independ ent women
UNWEIGHTED COUNT	Unweighted count	504	179		264	78		61	126	
Overall, do you think things in	Right Direction	73%	77%			71%	82%			
Massachusetts are headed in the right	Wrong Track	19%	14%		19%	20%	10%			
direction, or are they off on the wrong track?	Don't Know / Refused	9%	8%		9%	8%	9%			
	Total	504	173							
Favorables - Donald Trump	Favorable	28%	12%		31%	15%	9%		43%	19%
	Unfavorable	64%	83%		61%	76%	88%	20%	50%	72%
	Heard of / Undecided	7%	3%	15%	7%	4%	3%	15%	6%	8%
	Never heard of	%	1%	0%	%	1%	0%	0%	%	0%
	Refused	1%	1%	0%	%	3%	0%	0%	1%	0%
	Total	504	173	55	276	76	96	55	134	142
Favorables - Charlie Baker	Favorable	66%	60%	74%	69%	57%	63%	74%	67%	71%
	Unfavorable	17%	22%	15%	13%	22%	22%	15%	17%	10%
	Heard of / Undecided	12%	12%	10%	13%	12%	13%	10%	13%	12%
	Never heard of	4%	5%	1%	4%	8%	2%	1%	2%	6%
	Refused	1%	%	0%	1%	1%	0%	0%	1%	1%
	Total	504	173	55	276	76	96	55	134	142
Favorables - Elizabeth Warren	Favorable	54%	80%	10%	47%	79%	80%	10%	37%	56%
	Unfavorable	38%	10%	82%	46%	11%	9%	82%	56%	37%
	Heard of / Undecided	7%	8%	7%	6%	6%	9%	7%	6%	6%
	Never heard of	1%	3%	1%	%	4%	2%	1%	0%	1%
	Refused	%	0%	0%	%	0%	0%	0%	1%	0%
	Total	504	173	55	276	76	96	55	134	142
Favorables - Maura Healey	Favorable	40%	49%	22%	39%	43%	54%	22%	26%	51%
	Unfavorable	17%	6%	23%	22%	9%	3%	23%	34%	10%
	Heard of / Undecided	17%	19%	23%	15%	20%	18%	23%	15%	15%
	Never heard of	25%	25%	32%	24%	26%	25%	32%	24%	24%
	Refused	%	1%	0%	%	2%	0%	0%	1%	0%
	Total	504	173	55	276	76	96	55	134	142



		OVERAL L	GEN	GENDER		AGE CATEGORIES				
LINIMETOLITED COUNT	lu eu e	Overall	Male	Female		30 to 44		60+		
UNWEIGHTED COUNT	Unweighted count	504	243	261	79	106	_	157		
Overall, do you think things in Massachusetts are headed in the right	Right Direction	73%	66%	79%	84%	75%		65%		
direction, or are they off on the wrong track?	Wrong Track	19%	26%	12%	8%	16%	22%	25%		
ancoulon, or are they on on the wrong track.	Don't Know / Refused	9%	8%	9%	9%	9%	7%	10%		
	Total	504	243	261	87	130		140		
Favorables - Donald Trump	Favorable	28%	37%	19%	14%	26%	26%	40%		
	Unfavorable	64%	53%	75%	77%	68%	63%	54%		
	Heard of / Undecided	7%	7%	6%	7%	6%	9%	6%		
	Never heard of	%	1%	0%	1%	0%	%	0%		
	Refused	1%	1%	0%	1%	0%	2%	0%		
	Total	504	243	261	87	130	146	140		
Favorables - Charlie Baker	Favorable	66%	65%	68%	58%	54%	74%	75%		
	Unfavorable	17%	19%	15%	11%	23%	15%	15%		
	Heard of / Undecided	12%	12%	13%	19%	20%	6%	7%		
	Never heard of	4%	4%	4%	10%	2%	3%	3%		
	Refused	1%	1%	%	2%	0%	1%	0%		
	Total	504	243	261	87	130	146	140		
Favorables - Elizabeth Warren	Favorable	54%	46%	61%	58%	54%	56%	49%		
	Unfavorable	38%	47%	29%	28%	37%	37%	46%		
	Heard of / Undecided	7%	6%	8%	10%	7%	6%	5%		
	Never heard of	1%	1%	1%	4%	2%	%	%		
	Refused	%	%	0%	1%	0%	0%	0%		
	Total	504	243	261	87	130	146	140		
Favorables - Maura Healey	Favorable	40%	31%	49%	27%	35%	49%	45%		
•	Unfavorable	17%	26%	7%	8%	19%	18%	17%		
	Heard of / Undecided	17%	17%	17%	18%	16%	14%	20%		
	Never heard of	25%	25%	26%	45%	29%	19%	17%		
	Refused	%	1%	0%	2%	1%	0%	0%		
	Total	504	243	261	87	130		140		



		OVERAL						
		L		AGE AND	GENDER		RA	CE
		Overall	Men age 18-49	Women age 18- 49	Men age 50+	Women age 50+	White / Caucasia n	All others
UNWEIGHTED COUNT	Unweighted count	504	117	112	126		411	71
Overall, do you think things in	Right Direction	73%	71%	84%	60%	74%	73%	76%
Massachusetts are headed in the right	Wrong Track	19%	20%	8%	33%	16%	20%	13%
direction, or are they off on the wrong track?	Don't Know / Refused	9%	9%	8%	7%	10%	8%	11%
	Total	504	126	128	117	133	406	83
Favorables - Donald Trump	Favorable	28%	34%	14%	41%	24%	31%	11%
	Unfavorable	64%	56%	80%	50%	70%	62%	81%
	Heard of / Undecided	7%	8%	6%	7%	7%	7%	5%
	Never heard of	%	1%	0%	%	0%	0%	0%
	Refused	1%	1%	0%	2%	0%	%	3%
	Total	504	126	128	117	133	406	83
Favorables - Charlie Baker	Favorable	66%	59%	58%	72%	77%	71%	50%
	Unfavorable	17%	20%	14%	18%	15%	14%	25%
	Heard of / Undecided	12%	16%	20%	6%	7%	12%	15%
	Never heard of	4%	4%	8%	4%	%	3%	9%
	Refused	1%	1%	0%	0%	1%	%	1%
	Total	504	126	128	117	133	406	83
Favorables - Elizabeth Warren	Favorable	54%	45%	61%	47%	62%	50%	83%
	Unfavorable	38%	46%	25%	47%	34%	43%	9%
	Heard of / Undecided	7%	6%	12%	5%	4%	6%	7%
	Never heard of	1%	2%	2%	1%	%	1%	2%
	Refused	%	1%	0%	0%	0%	%	0%
	Total	504	126	128	117	133	406	83
Favorables - Maura Healey	Favorable	40%	24%	42%	38%	56%	43%	30%
	Unfavorable	17%	28%	6%	24%	8%	17%	11%
	Heard of / Undecided	17%	17%	15%	17%	19%	18%	11%
	Never heard of	25%	28%	36%	21%	17%	21%	47%
	Refused	%	2%	0%	0%	0%	%	
	Total	504	126	128	117	133	406	83





			·			
		OVERAL				
		L		FDUCATION	ON LEVEL	
				Some	011 22 122	
			High	college,	College	
			School or	no	graduate	
		Overall	less	degree	(BA/BS)	d degree
UNWEIGHTED COUNT	Unweighted count	504	74	126		112
Overall, do you think things in	Right Direction	73%	72%	71%	74%	76%
Massachusetts are headed in the right	Wrong Track	19%	19%	18%	20%	19%
direction, or are they off on the wrong track?	Don't Know / Refused	9%	9%	11%	6%	5%
	Total	504	162	112	133	89
Favorables - Donald Trump	Favorable	28%	43%	23%	22%	16%
	Unfavorable	64%	51%	65%	71%	76%
	Heard of / Undecided	7%	4%	11%	7%	8%
	Never heard of	%	1%	0%	0%	0%
	Refused	1%	2%	1%	0%	0%
	Total	504	162	112	133	89
Favorables - Charlie Baker	Favorable	66%	69%	57%	67%	71%
	Unfavorable	17%	16%	17%	15%	21%
	Heard of / Undecided	12%	10%	17%	15%	7%
	Never heard of	4%	6%	7%	2%	1%
	Refused	1%	0%	2%	1%	0%
	Total	504	162	112	133	89
Favorables - Elizabeth Warren	Favorable	54%	40%	58%	63%	63%
	Unfavorable	38%	51%	31%	31%	29%
	Heard of / Undecided	7%	6%	10%	5%	7%
	Never heard of	1%	3%	1%	1%	0%
	Refused	%	0%	1%	0%	0%
	Total	504	162	112	133	89
Favorables - Maura Healey	Favorable	40%	28%	31%	51%	58%
·	Unfavorable	17%	20%	14%	17%	14%
	Heard of / Undecided	17%	16%	17%	16%	19%
	Never heard of	25%	36%	37%	15%	8%
	Refused	%	0%	1%	1%	0%
	Total	504	162	112	133	89




		OVERAL L		INCOME	RANGES			REG	IONS	
		Overall	< \$25k	\$25k to < \$75k	\$75k to < \$150k	\$150k +	Western / Central MA	Southeas t MA	Outer Boston Suburbs	Boston / Inner Suburbs
UNWEIGHTED COUNT	Unweighted count	504	32	137	162	104	121	77	179	127
Overall, do you think things in	Right Direction	73%	71%	72%	75%	74%	70%	62%	79%	73%
Massachusetts are headed in the right direction, or are they off on the wrong track?	Wrong Track	19%	23%	17%	18%	20%	16%	26%	16%	21%
	Don't Know / Refused	9%	6%	11%	7%	6%	14%	12%	5%	6%
	Total	504	41	144	156	95	124	80	167	133
Favorables - Donald Trump	Favorable	28%	22%	24%	34%	25%	36%	36%	29%	14%
	Unfavorable	64%	73%	68%	57%	69%	57%	61%	60%	78%
	Heard of / Undecided	7%	5%	8%	9%	6%	6%	3%	11%	5%
	Never heard of	%	0%	0%	0%	0%	1%	0%	0%	0%
	Refused	1%	0%	0%	0%	0%	0%	0%	0%	3%
	Total	504	41	144	156	95	124	80	167	133
Favorables - Charlie Baker	Favorable	66%	56%	67%	66%	69%	71%	65%	69%	59%
	Unfavorable	17%	26%	16%	18%	19%	12%	18%	17%	20%
	Heard of / Undecided	12%	16%	10%	14%	8%	16%	15%	7%	14%
	Never heard of	4%	2%	7%	1%	4%	2%	1%	6%	5%
	Refused	1%	0%	1%	1%	0%	0%	0%	0%	2%
	Total	504	41	144	156	95	124	80	167	133
Favorables - Elizabeth Warren	Favorable	54%	76%	58%	51%	48%	42%	52%	47%	75%
	Unfavorable	38%	24%	33%	42%	46%	50%	40%	43%	18%
	Heard of / Undecided	7%	0%	8%	6%	6%	6%	8%	8%	6%
	Never heard of	1%	0%	1%	1%	0%	1%	0%	3%	%
	Refused	%	0%	0%	0%	0%	0%	0%	0%	1%
	Total	504	41	144	156	95	124	80	167	133
Favorables - Maura Healey	Favorable	40%	35%	39%	43%	45%	33%	35%	43%	48%
	Unfavorable	17%	12%	11%	21%	20%	18%	16%	18%	13%
	Heard of / Undecided	17%	17%	20%	16%	18%	19%	23%	16%	12%
	Never heard of	25%	36%	29%	20%	17%	30%	24%	23%	25%
	Refused	%	0%	1%	1%	0%	0%	1%	0%	1%
	Total	504	41	144	156	95	124	80	167	133



Field dates: J	lanuary 5-7, 2018
----------------	-------------------

		OVERAL L	FAV - TRUMP	FAV - BAKER	FAV - WARRE N	FAV- HEALEY	_	TON OF ATE
			Total	Total	Total	Total	Right	Wrong
		Overall		favorable			_	track
UNWEIGHTED COUNT	Unweighted count	504	131	347	281	229	360	102
Overall, do you think things in	Right Direction	73%	54%	80%	80%	81%	100%	0%
Massachusetts are headed in the right	Wrong Track	19%	38%	15%	12%	12%	0%	100%
direction, or are they off on the wrong track?	Don't Know / Refused	9%	8%	6%	7%	7%	0%	0%
	Total	504	141	335	272	204	365	96
Favorables - Donald Trump	Favorable	28%	100%	26%	5%	16%	21%	56%
	Unfavorable	64%	0%	66%	92%	80%	71%	39%
	Heard of / Undecided	7%	0%	7%	2%	4%	7%	5%
	Never heard of	%	0%	%	0%	0%	%	0%
	Refused	1%	0%	1%	1%	0%	1%	0%
	Total	504	141	335	272	204	365	96
Favorables - Charlie Baker	Favorable	66%	62%	100%	69%	79%	73%	51%
	Unfavorable	17%	25%	0%	16%	14%	10%	39%
	Heard of / Undecided	12%	11%	0%	11%	6%	11%	9%
	Never heard of	4%	2%	0%	3%	%	5%	1%
	Refused	1%	0%	0%	1%	%	%	0%
	Total	504	141	335	272	204	365	96
Favorables - Elizabeth Warren	Favorable	54%	9%	56%	100%	70%	60%	35%
	Unfavorable	38%	88%	39%	0%	27%	31%	61%
	Heard of / Undecided	7%	3%	5%	0%	4%	7%	3%
	Never heard of	1%	0%	0%	0%	0%	2%	1%
	Refused	%	0%	0%	0%	0%	%	0%
	Total	504	141	335	272	204	365	96
Favorables - Maura Healey	Favorable	40%	23%	48%	52%	100%	45%	26%
	Unfavorable	17%	39%	15%	6%	0%	10%	45%
	Heard of / Undecided	17%	13%	16%	18%	0%	17%	18%
	Never heard of	25%	25%	21%	23%	0%	27%	12%
	Refused	%	0%	%	1%	0%	%	0%
	Total	504	141	335	272	204	365	96





		OVERAL L		R JOB	TRUM APPR	P JOB OVAL
		Overall	Approve	Disappro ve	Approve	Disappro ve
UNWEIGHTED COUNT	Unweighted count	504	371	68	142	337
Overall, do you think things in	Right Direction	73%	79%	40%	53%	81%
Massachusetts are headed in the right	Wrong Track	19%	14%	50%	37%	11%
direction, or are they off on the wrong track?	Don't Know / Refused	9%	7%	10%	10%	7%
	Total	504	371	68	148	329
Favorables - Donald Trump	Favorable	28%	28%	37%	88%	3%
	Unfavorable	64%	63%	63%	5%	94%
	Heard of / Undecided	7%	7%	1%	7%	2%
	Never heard of	%	%	0%	0%	%
	Refused	1%	1%	0%	0%	%
	Total	504	371	68	148	329
Favorables - Charlie Baker	Favorable	66%	86%	6%	63%	68%
	Unfavorable	17%	5%	85%	24%	14%
	Heard of / Undecided	12%	7%	10%	12%	12%
	Never heard of	4%	2%	0%	1%	6%
	Refused	1%	%	0%	0%	1%
	Total	504	371	68	148	329
Favorables - Elizabeth Warren	Favorable	54%	54%	55%	9%	77%
	Unfavorable	38%	40%	44%	85%	16%
	Heard of / Undecided	7%	6%	0%	5%	6%
	Never heard of	1%	%	1%	%	2%
	Refused	%	0%	0%	0%	%
	Total	504	371	68	148	329
Favorables - Maura Healey	Favorable	40%	45%	37%	25%	50%
	Unfavorable	17%	15%	33%	37%	7%
	Heard of / Undecided	17%	16%	17%	15%	17%
	Never heard of	25%	24%	14%	22%	25%
	Refused	%	%	0%	0%	1%
	Total	504	371	68	148	329



		OVERAL L	DARTY	′ REGISTF	PATION		DART	Y AND GE	NDED	
		Overall		Republic	Unenroll	Democra t men		Republic ans		Independ ent women
UNWEIGHTED COUNT	Unweighted count	504	179	61	264	78	101	61	126	138
Favorables - Geoff Diehl	Favorable	9%	6%	21%	8%	5%	7%	21%	10%	6%
	Unfavorable	2%	2%	2%	2%	3%	2%	2%	1%	3%
	Heard of / Undecided	9%	8%	29%	7%	6%	10%	29%	5%	8%
	Never heard of	80%	84%	48%	83%	86%	82%	48%	83%	83%
	Refused	0%	0%	0%	0%	0%	0%	0%	0%	0%
	Total	254	89	27	138	46	43	27	64	74
Favorables - Shiva Ayyadurai	Favorable	3%	4%	2%	3%	7%	1%	2%	2%	4%
	Unfavorable	2%	1%	3%	2%	2%	0%	3%	2%	2%
	Heard of / Undecided	9%	8%	10%	10%	4%	11%	10%	9%	11%
	Never heard of	85%	87%	86%	84%	86%	88%	86%	85%	82%
	Refused	%	0%	0%	1%	0%	0%	0%	1%	0%
	Total	253	95	27	132	41	54	27	67	64
Favorables - Beth Lindstrom	Favorable	6%	1%	7%	9%	1%	1%	7%	7%	10%
	Unfavorable	1%	1%	2%	%	3%	0%	2%	1%	0%
	Heard of / Undecided	13%	11%	22%	12%	7%	14%	22%	6%	18%
	Never heard of	80%	86%	69%	78%	89%	84%	69%	85%	72%
	Refused	1%	1%	0%	1%	0%	1%	0%	1%	0%
	Total	256	85	27	145	43	42	27	70	75
Favorables - Setti Warren	Favorable	11%	11%	4%	12%	18%	6%	4%	11%	12%
	Unfavorable	5%	1%	18%	6%	0%	2%	18%	9%	2%
	Heard of / Undecided	15%	15%	8%	17%	15%	16%	8%	19%	15%
	Never heard of	68%	72%	70%	65%	68%	76%	70%	59%	71%
	Refused	1%	%	0%	1%	0%	1%	0%	1%	0%
	Total	241	84	24	133	38	46	24	69	65
Favorables - Bob Massie	Favorable	7%	7%	4%	7%	13%	4%	4%	11%	4%
	Unfavorable	7%	4%	8%	9%	0%	6%	8%	13%	5%
	Heard of / Undecided	21%	26%	26%	17%	14%	32%	26%	17%	18%
	Never heard of	65%	63%	62%	66%	73%	58%	62%	59%	74%
	Refused	%	%	0%	0%	0%	1%	0%	0%	0%
	Total	251	89	27	134	30	59	27	69	65



		OVERAL L	GEN	IDER		AGE CAT	EGORIES	
		Overall	Male	Female	18 to 29	30 to 44	45 to 59	60+
UNWEIGHTED COUNT	Unweighted count	504	243	261	79	106	162	15
Favorables - Geoff Diehl	Favorable	9%	11%	6%	7%	8%	9%	9%
	Unfavorable	2%	2%	2%	2%	0%	2%	49
	Heard of / Undecided	9%	10%	9%	16%	2%	10%	13%
	Never heard of	80%	77%	83%	75%	90%	79%	74%
	Refused	0%	0%	0%	0%	0%	0%	0%
	Total	254	128	126	33	64	82	76
Favorables - Shiva Ayyadurai	Favorable	3%	4%	2%	6%	2%	0%	5%
	Unfavorable	2%	2%	2%	4%	2%	1%	2%
	Heard of / Undecided	9%	9%	10%	25%	5%	4%	9%
	Never heard of	85%	85%	86%	63%	91%	95%	84%
	Refused	%	1%	0%	2%	0%	0%	0%
	Total	253	125	129	43	58	79	73
Favorables - Beth Lindstrom	Favorable	6%	5%	6%	0%	3%	7%	11%
	Unfavorable	1%	2%	0%	2%	2%	1%	0%
	Heard of / Undecided	13%	9%	17%	18%	3%	16%	16%
	Never heard of	80%	83%	76%	77%	92%	77%	72%
	Refused	1%	1%	%	2%	0%	0%	1%
	Total	256	130	126	37	70	79	69
Favorables - Setti Warren	Favorable	11%	13%	8%	9%	13%	10%	9%
	Unfavorable	5%	9%	3%	1%	2%	6%	12%
	Heard of / Undecided	15%	16%	15%	20%	12%	14%	179
	Never heard of	68%	62%	74%	68%	73%	69%	62%
	Refused	1%	1%	%	2%	0%	0%	19
	Total	241	118	124	46	62	74	5
Favorables - Bob Massie	Favorable	7%	11%	4%	0%	11%	13%	29
	Unfavorable	7%	10%	5%	4%	3%	8%	129
	Heard of / Undecided	21%	17%	25%	21%	26%	20%	18%
	Never heard of	65%	62%	67%	74%	60%	60%	68%
	Refused	%	0%	%	0%	0%	0%	19
	Total	251	114	137	50	66	68	6



Field dates: January 5-7,	2018
---------------------------	------

		OVERAL						
		L		AGE AND	GENDER		RA	CE
				Women			White /	
			Men age	age 18-	Men age	Women	Caucasia	
		Overall	18-49	49	50+	age 50+	n	All others
UNWEIGHTED COUNT	Unweighted count	504	117	112				71
Favorables - Geoff Diehl	Favorable	9%	16%	6%	7%	7%		5%
	Unfavorable	2%	1%	0%	3%	4%	2%	2%
	Heard of / Undecided	9%	4%	11%	15%	7%	10%	0%
	Never heard of	80%	79%	83%	75%	82%	79%	93%
	Refused	0%	0%	0%	0%	0%	0%	0%
	Total	254	60	52	68	74	210	35
Favorables - Shiva Ayyadurai	Favorable	3%	2%	5%	5%	1%	4%	0%
	Unfavorable	2%	3%	2%	1%	2%	2%	0%
	Heard of / Undecided	9%	12%	14%	6%	7%	10%	8%
	Never heard of	85%	82%	80%	87%	91%	84%	92%
	Refused	%	1%	0%	0%	0%	%	0%
	Total	253	61	58	64	70	214	32
Favorables - Beth Lindstrom	Favorable	6%	4%	2%	7%	10%	7%	2%
	Unfavorable	1%	3%	0%	1%	0%	1%	3%
	Heard of / Undecided	13%	6%	14%	12%	19%	14%	4%
	Never heard of	80%	86%	84%	80%	71%	78%	91%
	Refused	1%	1%	0%	0%	1%	1%	0%
	Total	256	68	54	62	73	208	41
Favorables - Setti Warren	Favorable	11%	15%	8%	11%	9%	11%	9%
	Unfavorable	5%	3%	2%	15%	3%	6%	4%
	Heard of / Undecided	15%	14%	15%	18%	14%	16%	10%
	Never heard of	68%	67%	75%	56%	74%	67%	77%
	Refused	1%	1%	0%	0%	1%	%	0%
	Total	241	63	61	55	63	197	38
Favorables - Bob Massie	Favorable	7%	15%	5%	6%	2%	7%	6%
	Unfavorable	7%	5%	8%	15%	1%	8%	3%
	Heard of / Undecided	21%	18%	25%	16%	24%	22%	22%
	Never heard of	65%	62%	63%	63%	72%	63%	70%
	Refused	%	0%	0%	0%	1%	0%	0%
	Total	251	64	76			194	50
L	1	1 201			1 30	ı ,		



**OVERAL** L **EDUCATION LEVEL** Some High college, College School or graduate Advance no degree (BA/BS) d degree Overall less **UNWEIGHTED COUNT** Unweighted count 504 74 126 184 112 7% Favorables - Geoff Diehl Favorable 9% 9% 8% 11% Unfavorable 2% 2% 4% 3% 0% Heard of / Undecided 9% 7% 12% 7% 16% Never heard of 80% 84% 75% 82% 73% Refused 0% 0% 0% 0% 0% 254 55 42 Total 90 62 Favorables - Shiva Ayyadurai Favorable 3% 6% 1% 2% 1% 2% Unfavorable 2% 0% 5% 2% Heard of / Undecided 9% 8% 8% 8% 14% 85% 86% 84% 87% 83% Never heard of Refused % 0% 2% 0% 0% Total 253 83 50 72 45 3% Favorables - Beth Lindstrom Favorable 6% 7% 8% 5% 2% 0% 2% 1% Unfavorable 1% Heard of / Undecided 13% 9% 17% 12% 16% Never heard of 80% 84% 71% 82% 79% 2% 1% Refused 1% 0% 0% 39 Total 256 93 55 64 Favorables - Setti Warren Favorable 11% 3% 8% 19% 15% Unfavorable 5% 5% 7% 6% 5% Heard of / Undecided 15% 10% 8% 16% 28% 75% 68% 82% 59% 53% Never heard of Refused 1% 0% 1% 0% Total 241 68 58 71 40 8% Favorables - Bob Massie Favorable 7% 3% 3% 13% 7% 16% 0% 4% Unfavorable 5% Heard of / Undecided 21% 15% 15% 19% 39% 65% 82% 49% Never heard of 65% 62% Refused 0% 0% 0% 52 Total 251 72 52 74



Field dates: Ja	anuary 5-7, 2018
-----------------	------------------

		OVERAL L		INCOME	RANGES	Ī		REG	IONS	
		Overall	< \$25k	\$25k to < \$75k	\$75k to < \$150k	\$150k +	Western / Central MA	Southeas t MA	Outer Boston Suburbs	Boston / Inner Suburbs
UNWEIGHTED COUNT	Unweighted count	504	32	137	162	104	121	77	179	127
Favorables - Geoff Diehl	Favorable	9%	13%	5%	13%	8%	4%	9%	14%	6%
	Unfavorable	2%	0%	4%	2%	2%	3%	2%	3%	1%
	Heard of / Undecided	9%	0%	12%	7%	11%	14%	8%	8%	8%
	Never heard of	80%	87%	79%	77%	78%	78%	81%	75%	85%
	Refused	0%	0%	0%	0%	0%	0%	0%	0%	0%
	Total	254	23	81	70	42	59	40	85	71
Favorables - Shiva Ayyadurai	Favorable	3%	0%	6%	3%	3%	5%	7%	0%	3%
	Unfavorable	2%	2%	1%	3%	4%	2%	0%	4%	1%
	Heard of / Undecided	9%	2%	14%	8%	12%	19%	10%	6%	2%
	Never heard of	85%	96%	80%	86%	82%	74%	83%	91%	93%
	Refused	%	0%	0%	0%	0%	0%	0%	0%	1%
	Total	253	22	78	76	44	76	31	78	68
Favorables - Beth Lindstrom	Favorable	6%	12%	7%	4%	7%	4%	7%	7%	6%
	Unfavorable	1%	0%	0%	3%	2%	1%	0%	1%	1%
	Heard of / Undecided	13%	13%	15%	11%	9%	15%	10%	16%	9%
	Never heard of	80%	75%	77%	83%	82%	80%	83%	76%	83%
	Refused	1%	0%	1%	0%	0%	0%	0%	1%	1%
	Total	256	24	80	70	43	57	39	90	71
Favorables - Setti Warren	Favorable	11%	3%	11%	10%	20%	9%	7%	13%	11%
	Unfavorable	5%	0%	2%	9%	3%	2%	5%	7%	7%
	Heard of / Undecided	15%	10%	13%	16%	19%	16%	6%	18%	18%
	Never heard of	68%	86%	73%	65%	58%	72%	82%	63%	63%
	Refused	1%	0%	0%	%	0%	1%	0%	0%	1%
	Total	241	13	59	86	50	57	39	85	61
Favorables - Bob Massie	Favorable	7%	0%	0%	12%	11%	2%	15%	9%	5%
	Unfavorable	7%	0%	7%	8%	7%	8%	5%	6%	7%
	Heard of / Undecided	21%	22%	22%	22%	22%	26%	19%	17%	23%
	Never heard of	65%	78%	72%	57%	59%	63%	61%	67%	65%
	Refused	%	0%	0%	%	0%	1%	0%	0%	0%
	Total	251	23	69	78	52	60	38	84	69



Field dates: January 5-7, 2	2018
-----------------------------	------

		OVERAL		FAV -	FAV - WARRE	FAV-	DIRECT	
		<u> </u>	TRUMP	BAKER	N	HEALEY	STA	ATE
		Overall	Total favorable	Total favorable	Total favorable	Total favorable	Right direction	Wrong track
UNWEIGHTED COUNT	Unweighted count	504	131	347	281	229	360	102
Favorables - Geoff Diehl	Favorable	9%	20%	8%	3%	6%	8%	13%
	Unfavorable	2%	1%	3%	4%	2%	2%	3%
	Heard of / Undecided	9%	14%	9%	6%	8%	8%	13%
	Never heard of	80%	65%	80%	87%	83%	82%	71%
	Refused	0%	0%	0%	0%	0%	0%	0%
	Total	254	72	174	139	103	190	47
Favorables - Shiva Ayyadurai	Favorable	3%	5%	5%	4%	7%	4%	1%
	Unfavorable	2%	3%	2%	1%	3%	2%	3%
	Heard of / Undecided	9%	2%	11%	8%	8%	10%	3%
	Never heard of	85%	90%	83%	87%	83%	84%	92%
	Refused	%	0%	0%	0%	0%	%	0%
	Total	253	63	174	140	113	189	45
Favorables - Beth Lindstrom	Favorable	6%	7%	5%	5%	5%	5%	10%
	Unfavorable	1%	0%	%	1%	2%	1%	3%
	Heard of / Undecided	13%	15%	15%	12%	16%	13%	17%
	Never heard of	80%	78%	79%	82%	77%	82%	69%
	Refused	1%	0%	%	%	%	%	0%
	Total	256	71	172	138	102	192	43
Favorables - Setti Warren	Favorable	11%	5%	13%	15%	18%	14%	5%
	Unfavorable	5%	15%	6%	2%	1%	3%	12%
	Heard of / Undecided	15%	12%	16%	14%	20%	17%	13%
	Never heard of	68%	68%	65%	70%	61%	65%	69%
	Refused	1%	0%	0%	%	%	1%	0%
	Total	241	60	166	140	95	165	52
Favorables - Bob Massie	Favorable	7%	7%	6%	7%	13%	8%	6%
	Unfavorable	7%	14%	8%	3%	5%	7%	8%
	Heard of / Undecided	21%	18%	22%	23%	26%	20%	16%
	Never heard of	65%	61%	64%	67%	56%	65%	70%
	Refused	%	0%	0%	%	%	0%	0%
	Total	251	72	154	137	105	180	45



		OVERAL L		R JOB OVAL	_	IP JOB ROVAL
		Overall	Approve	Disappro ve	Approve	Disappro ve
UNWEIGHTED COUNT	Unweighted count	504	371	68		337
Favorables - Geoff Diehl	Favorable	9%	8%	19%	21%	2%
	Unfavorable	2%	2%	3%	1%	3%
	Heard of / Undecided	9%	9%	10%	12%	6%
	Never heard of	80%	81%	68%	65%	89%
	Refused	0%	0%	0%	0%	0%
	Total	254	195	30	80	156
Favorables - Shiva Ayyadurai	Favorable	3%	4%	0%	4%	3%
	Unfavorable	2%	2%	3%	3%	2%
	Heard of / Undecided	9%	9%	8%	2%	10%
	Never heard of	85%	85%	89%	91%	85%
	Refused	%	0%	0%	0%	1%
	Total	253	193	30	71	165
Favorables - Beth Lindstrom	Favorable	6%	6%	7%	9%	5%
	Unfavorable	1%	1%	2%	0%	2%
	Heard of / Undecided	13%	14%	13%	12%	12%
	Never heard of	80%	79%	77%	79%	80%
	Refused	1%	%	0%	0%	1%
	Total	256	195	28	79	162
Favorables - Setti Warren	Favorable	11%	13%	2%	5%	13%
	Unfavorable	5%	6%	7%	16%	2%
	Heard of / Undecided	15%	15%	14%	12%	16%
	Never heard of	68%	66%	76%	67%	69%
	Refused	1%	0%	1%	0%	1%
	Total	241	180	28	59	173
Favorables - Bob Massie	Favorable	7%	7%	10%	7%	7%
	Unfavorable	7%	7%	4%	13%	5%
	Heard of / Undecided	21%	22%	15%	15%	22%
	Never heard of	65%	64%	70%	65%	66%
	Refused	%	0%	1%	0%	%
	Total	251	178	38	74	166



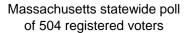
		OVERAL L	PARTY	'REGISTF	RATION		PART	Y AND GE	NDER	
		Overall	Democra t	Republic an	Unenroll ed / Other	Democra t men	Democra t women		Independ ent men	Independ ent women
UNWEIGHTED COUNT	Unweighted count	504	179	61	264	78	101	61	126	138
Favorables - Jay Gonzalez	Favorable	12%	15%	3%	12%	22%	10%	3%	8%	15%
	Unfavorable	1%	1%	1%	1%	0%	2%	1%	1%	1%
	Heard of / Undecided	14%	12%	17%	14%	12%	13%	17%	15%	14%
	Never heard of	72%	71%	78%	72%	66%	75%	78%	75%	70%
	Refused	%	0%	0%	1%	0%	0%	0%	1%	0%
	Total	252	83	28	141	34	48	28	67	74
Favorables - John Kingston	Favorable	3%	4%	10%	1%	4%	5%	10%	1%	1%
	Unfavorable	2%	1%	3%	3%	1%	0%	3%	2%	4%
	Heard of / Undecided	12%	10%	22%	11%	5%	17%	22%	8%	14%
	Never heard of	82%	84%	65%	84%	90%	77%	65%	88%	81%
	Refused	%	%	0%	1%	0%	1%	0%	1%	0%
	Total	249	79	31	139	42	37	31	67	72
Do you approve or disapprove of the job	Approve	74%	67%	87%	75%	62%	72%	87%	74%	75%
Charlie Baker is doing as Governor?	Disapprove	13%	17%	8%	12%	18%	17%	8%	16%	9%
	Don't Know / Undecided (do not read)	13%	15%	5%	13%	20%	12%	5%	10%	16%
	Total	504	173	55	276	76	96	55	134	142



			r —					
		OVERAL L	GEN	DER		AGE CAT	EGORIES	
		Overall	Male	Female	18 to 29	30 to 44	45 to 59	60+
UNWEIGHTED COUNT	Unweighted count	504	243	261	79	106	162	157
Favorables - Jay Gonzalez	Favorable	12%	12%	12%	19%	10%	12%	9%
	Unfavorable	1%	1%	1%	2%	2%	1%	1%
	Heard of / Undecided	14%	14%	14%	16%	10%	10%	21%
	Never heard of	72%	73%	72%	62%	78%	77%	69%
	Refused	%	1%	0%	2%	0%	0%	0%
	Total	252	115	137	45	61	76	69
Favorables - John Kingston	Favorable	3%	4%	2%	5%	0%	5%	3%
	Unfavorable	2%	2%	3%	2%	0%	5%	3%
	Heard of / Undecided	12%	11%	14%	12%	8%	18%	11%
	Never heard of	82%	82%	81%	79%	92%	72%	82%
	Refused	%	1%	%	2%	0%	0%	%
	Total	249	131	118	40	72	63	74
Do you approve or disapprove of the job	Approve	74%	72%	75%	61%	71%	77%	80%
Charlie Baker is doing as Governor?	Disapprove	13%	16%	11%	7%	18%	12%	14%
	Don't Know / Undecided (do not read)	13%	12%	14%	32%	11%	10%	6%
	Total	504	243	261	87	130	146	140



		OVERAL L		AGE AND	GENDER		RA	CE
		Overall	Men age 18-49	Women age 18- 49	Men age 50+	Women age 50+	White / Caucasia n	All others
UNWEIGHTED COUNT	Unweighted count	504	117	112	126	149	411	71
Favorables - Jay Gonzalez	Favorable	12%	15%	14%	8%	11%	11%	17%
	Unfavorable	1%	1%	2%	1%	1%	1%	3%
	Heard of / Undecided	14%	9%	18%	20%	11%	14%	13%
	Never heard of	72%	73%	67%	72%	77%	74%	68%
	Refused	%	1%	0%	0%	0%	%	0%
	Total	252	60	60	54	77	208	37
Favorables - John Kingston	Favorable	3%	2%	3%	6%	1%	3%	4%
	Unfavorable	2%	1%	1%	3%	4%	3%	2%
	Heard of / Undecided	12%	6%	16%	15%	12%	13%	8%
	Never heard of	82%	89%	79%	76%	83%	81%	87%
	Refused	%	1%	0%	0%	1%	%	0%
	Total	249	65	57	66	61	193	49
Do you approve or disapprove of the job	Approve	74%	67%	68%	78%	81%	76%	63%
Charlie Baker is doing as Governor?	Disapprove	13%	17%	9%	14%	14%	12%	19%
	Don't Know / Undecided (do not read)	13%	16%	23%	8%	5%	12%	18%
	Total	504	126	128	117	133	406	83

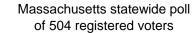




		OVERAL L	EDUCATION LEVEL					
		Overall	High School or less	Some college, no degree	College graduate (BA/BS)	Advance d degree		
UNWEIGHTED COUNT	Unweighted count	504	74	126	184	112		
Favorables - Jay Gonzalez	Favorable	12%	11%	13%	13%	11%		
	Unfavorable	1%	0%	2%	1%	3%		
	Heard of / Undecided	14%	9%	9%	24%	19%		
	Never heard of	72%	80%	74%	62%	68%		
	Refused	%	0%	2%	0%	0%		
	Total	252	86	54	68	37		
Favorables - John Kingston	Favorable	3%	3%	3%	5%	2%		
	Unfavorable	2%	2%	0%	4%	4%		
	Heard of / Undecided	12%	10%	9%	14%	17%		
	Never heard of	82%	85%	87%	76%	77%		
	Refused	%	0%	2%	1%	0%		
	Total	249	80	58	64	44		
Do you approve or disapprove of the job	Approve	74%	79%	65%	69%	80%		
Charlie Baker is doing as Governor?	Disapprove	13%	12%	14%	16%	12%		
	Don't Know / Undecided (do not read)	13%	9%	21%	15%	8%		
	Total	504	162	112	133	89		




		OVERAL L	INCOME RANGES REGIONS									
		Overall	< \$25k	\$25k to < \$75k	\$75k to < \$150k	\$150k +	Western / Central MA	Southeas t MA		Boston / Inner Suburbs		
UNWEIGHTED COUNT	Unweighted count	504	32	137	162	104	121	77	179	127		
Favorables - Jay Gonzalez	Favorable	12%	2%	14%	10%	15%	16%	10%	10%	13%		
	Unfavorable	1%	6%	%	0%	2%	3%	1%	1%	0%		
	Heard of / Undecided	14%	8%	18%	15%	18%	13%	25%	9%	15%		
	Never heard of	72%	84%	67%	75%	66%	68%	64%	81%	71%		
	Refused	%	0%	0%	0%	0%	0%	0%	0%	1%		
	Total	252	20	79	70	44	64	42	85	60		
Favorables - John Kingston	Favorable	3%	0%	0%	6%	5%	0%	5%	4%	4%		
	Unfavorable	2%	0%	3%	2%	2%	5%	1%	3%	1%		
	Heard of / Undecided	12%	0%	14%	16%	13%	11%	13%	14%	11%		
	Never heard of	82%	100%	83%	76%	80%	83%	82%	80%	83%		
	Refused	%	0%	0%	%	0%	1%	0%	0%	1%		
	Total	249	16	66	82	51	54	46	82	66		
Do you approve or disapprove of the job	Approve	74%	64%	76%	74%	74%	80%	70%	74%	70%		
Charlie Baker is doing as Governor?	Disapprove	13%	26%	11%	16%	13%	9%	17%	12%	18%		
	Don't Know / Undecided (do not read)	13%	10%	14%	10%	13%	11%	13%	15%	12%		
	Total	504	41	144	156	95	124	80	167	133		





		OVERAL L	FAV - TRUMP	FAV - BAKER	FAV - WARRE N	FAV- HEALEY	DIRECT ST/	TION OF ATE
		Overall	Total favorable	Total favorable	Total favorable	Total favorable	Right direction	Wrong track
UNWEIGHTED COUNT	Unweighted count	504	131	347	281	229	360	102
Favorables - Jay Gonzalez	Favorable	12%	14%	12%	13%	16%	14%	3%
	Unfavorable	1%	2%	%	0%	1%	1%	5%
	Heard of / Undecided	14%	11%	16%	16%	16%	16%	11%
	Never heard of	72%	74%	71%	72%	67%	69%	82%
	Refused	%	0%	0%	0%	0%	%	0%
	Total	252	66	174	133	107	193	38
Favorables - John Kingston	Favorable	3%	4%	5%	3%	5%	4%	1%
	Unfavorable	2%	2%	2%	2%	1%	2%	6%
	Heard of / Undecided	12%	9%	14%	12%	17%	13%	12%
	Never heard of	82%	85%	79%	82%	77%	81%	81%
	Refused	%	0%	0%	%	%	1%	0%
	Total	249	78	162	131	84	173	51
Do you approve or disapprove of the job	Approve	74%	75%	95%	74%	82%	80%	54%
Charlie Baker is doing as Governor?	Disapprove	13%	18%	1%	14%	12%	7%	36%
	Don't Know / Undecided (do not read)	13%	7%	4%	12%	6%	13%	10%
	Total	504	141	335	272	204	365	96





		OVERAL L	OVERAL BAKE L APPR			P JOB OVAL
		Overall	Approve	Disappro ve	Approve	Disappro ve
UNWEIGHTED COUNT	Unweighted count	504	371	68	142	337
Favorables - Jay Gonzalez	Favorable	12%	12%	17%	15%	11%
	Unfavorable	1%	%	4%	2%	1%
	Heard of / Undecided	14%	16%	7%	9%	17%
	Never heard of	72%	71%	71%	74%	71%
	Refused	%	0%	0%	0%	1%
	Total	252	191	28	71	165
Favorables - John Kingston	Favorable	3%	4%	0%	5%	2%
	Unfavorable	2%	2%	8%	2%	3%
	Heard of / Undecided	12%	13%	11%	10%	11%
	Never heard of	82%	82%	81%	83%	84%
	Refused	%	0%	1%	0%	1%
	Total	249	179	36	80	155
Do you approve or disapprove of the job	Approve	74%	100%	0%	76%	73%
Charlie Baker is doing as Governor?	Disapprove	13%	0%	100%	18%	12%
	Don't Know / Undecided (do not read)	13%	0%	0%	7%	15%
	Total	504	371	68	148	329



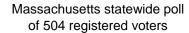
**OVERAL** PARTY REGISTRATION L PARTY AND GENDER Unenroll Independ Democra Republic Democra Democra Republic Independ ed / ent Other t men t women ans ent men women Overall UNWEIGHTED COUNT Unweighted count 504 179 61 264 78 101 61 126 138 37% 57% 42% 57% 48% Do you approve or disapprove of the way Approve 45% 47% 31% 46% Governor Charlie Baker is handling the 19% 24% 11% 17% 29% 20% 11% 20% 15% Disapprove situation with the MBTA? Don't Know / Undecided (do not 37% 39% 33% 36% 40% 38% 33% 34% 37% read) Total 504 173 55 276 76 96 55 134 142 Do you think the MBTA is doing a better job Better 45% 48% 38% 45% 43% 53% 38% 49% 40% handling the cold and snow this winter than Worse 3% 4% 1% 2% 7% 2% 1% 3% 2% previous winters, a worse job, or about the Same 30% 30% 33% 29% 35% 27% 33% 30% 29% same? 28% Don't Know / Refused 22% 17% 28% 23% 15% 19% 28% 18% Total 504 173 55 276 76 96 55 134 142 As you may have heard, former Governor 54% 47% 71% 55% 49% 46% 71% 57% 53% A good idea Mitt Romney is considering running for A bad idea 29% 36% 23% 26% 39% 34% 23% 26% 26% Senate in Utah. Do you think this is... Both / neither / depends (not 10% 6% 2% 3% 8% 1% 3% 3% 6% read) Don't Know / Undecided (not 11% 15% 3% 11% 11% 18% 3% 11% 11% read) Total 504 173 55 276 76 96 55 134 142 Do you approve or disapprove of the job Approve 29% 12% 64% 33% 14% 11% 64% 45% 22% Donald Trump is doing as President? 29% 29% 72% 65% 84% 61% 77% 89% 50% Disapprove 5% 7% 7% 7% Don't Know / Undecided (not 4% 6% 9% 0% 5% read) Total 504 173 55 276 76 96 55 134 142 33% 75% 38% 17% 75% 53% 23% Do you think Donald Trump is fit to be 13% 10% Yes he is president, or not? 62% 82% 22% 57% 74% 89% 22% 43% 70% No he is not Don't Know / Undecided (not 5% 5% 3% 5% 9% 2% 3% 4% 7% read) Total 504 173 55 276 76 96 55 134 142



		OVERAL L	GEN	DER		AGE CAT	EGORIES	
		Overall	Male	Female	18 to 29	30 to 44	45 to 59	60+
UNWEIGHTED COUNT	Unweighted count	504	243	261	79	106	162	157
Do you approve or disapprove of the way	Approve	45%	43%	46%	36%	44%	43%	53%
Governor Charlie Baker is handling the	Disapprove	19%	22%	16%	23%	18%	21%	14%
situation with the MBTA?	Don't Know / Undecided (do not read)	37%	35%	38%	41%	38%	36%	33%
	Total	504	243	261	87	130	146	140
Do you think the MBTA is doing a better job	Better	45%	44%	46%	36%	50%	50%	41%
handling the cold and snow this winter than	Worse	3%	4%	2%	2%	6%	1%	1%
previous winters, a worse job, or about the same?	Same	30%	33%	28%	42%	20%	26%	35%
Same?	Don't Know / Refused	22%	19%	25%	19%	23%	22%	22%
	Total	504	243	261	87	130	146	140
As you may have heard, former Governor	A good idea	54%	56%	52%	54%	57%	52%	54%
Mitt Romney is considering running for	A bad idea	29%	29%	29%	19%	27%	33%	33%
Senate in Utah. Do you think this is	Both / neither / depends (not read)	6%	4%	7%	6%	6%	5%	6%
	Don't Know / Undecided (not read)	11%	10%	13%	22%	10%	11%	7%
	Total	504	243	261	87	130	146	140
Do you approve or disapprove of the job	Approve	29%	39%	20%	14%	24%	29%	45%
Donald Trump is doing as President?	Disapprove	65%	54%	76%	80%	71%	65%	52%
	Don't Know / Undecided (not read)	5%	7%	4%	7%	5%	7%	4%
	Total	504	243	261	87	130	146	140
Do you think Donald Trump is fit to be	Yes he is	33%	45%	22%	20%	31%	32%	46%
president, or not?	No he is not	62%	49%	73%	76%	68%	58%	51%
	Don't Know / Undecided (not read)	5%	6%	4%	5%	2%	10%	3%
	Total	504	243	261	87	130	146	140



			Ĭ					
		OVERAL						
		L		AGE AND	GENDER		RA	CE
				Women			White /	
			Men age	age 18-	Men age	Women	Caucasia	
LINING COLINIT	It to contribute at a count	Overall	18-49	49	50+	age 50+	n 444	All others 71
UNWEIGHTED COUNT	Unweighted count	504	117	112	126		411	
Do you approve or disapprove of the way	Approve	45%	40%	42%	45%	51%	46%	36%
Governor Charlie Baker is handling the situation with the MBTA?	Disapprove	19%	27%	14%	17%	18%	17%	27%
Situation with the MDTA:	Don't Know / Undecided (do not read)	37%	33%	44%	38%	32%	37%	37%
	Total	504	126	128	117	133	406	83
Do you think the MBTA is doing a better job	Better	45%	44%	46%	45%	46%	46%	42%
handling the cold and snow this winter than	Worse	3%	6%	2%	1%	2%	3%	1%
previous winters, a worse job, or about the	Same	30%	33%	26%	33%	29%	28%	39%
same?	Don't Know / Refused	22%	17%	26%	21%	23%	22%	18%
	Total	504	126	128	117	133	406	83
As you may have heard, former Governor	A good idea	54%	59%	54%	54%	50%	56%	42%
Mitt Romney is considering running for	A bad idea	29%	23%	24%	36%	34%	30%	28%
Senate in Utah. Do you think this is	Both / neither / depends (not read)	6%	6%	7%	3%	7%	5%	7%
	Don't Know / Undecided (not read)	11%	13%	16%	7%	9%	9%	23%
	Total	504	126	128	117	133	406	83
Do you approve or disapprove of the job	Approve	29%	35%	11%	44%	29%	33%	10%
Donald Trump is doing as President?	Disapprove	65%	61%	83%	46%	70%	63%	82%
	Don't Know / Undecided (not read)	5%	4%	7%	10%	1%	4%	8%
	Total	504	126	128	117	133	406	83
Do you think Donald Trump is fit to be	Yes he is	33%	40%	16%	50%	28%	37%	12%
president, or not?	No he is not	62%	56%	79%	42%	69%	59%	81%
	Don't Know / Undecided (not read)	5%	4%	5%	8%	4%	5%	7%
	Total	504	126	128	117	133	406	83





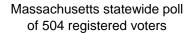
		1	<del>r</del>			
		OVERAL				
		L		EDUCATION	ON LEVEL	_
				Some		
			High	college,	College	
			School or	_	graduate	Advance
	T	Overall	less	degree	(BA/BS)	d degree
UNWEIGHTED COUNT	Unweighted count	504		126		112
Do you approve or disapprove of the way	Approve	45%		31%	43%	44%
Governor Charlie Baker is handling the situation with the MBTA?	Disapprove	19%		23%	20%	15%
Situation with the MDTA?	Don't Know / Undecided (do not read)	37%	27%	46%	37%	41%
	Total	504	162	112	133	89
Do you think the MBTA is doing a better job	Better	45%	50%	35%	52%	36%
handling the cold and snow this winter than	Worse	3%	3%	3%	5%	0%
previous winters, a worse job, or about the	Same	30%	30%	33%	29%	30%
same?	Don't Know / Refused	22%	17%	29%	15%	34%
	Total	504	162	112	133	89
As you may have heard, former Governor	A good idea	54%	46%	48%	60%	67%
Mitt Romney is considering running for	A bad idea	29%	38%	27%	25%	23%
Senate in Utah. Do you think this is	Both / neither / depends (not read)	6%	4%	11%	4%	5%
	Don't Know / Undecided (not read)	11%	12%	15%	11%	6%
	Total	504	162	112	133	89
Do you approve or disapprove of the job	Approve	29%	42%	28%	23%	18%
Donald Trump is doing as President?	Disapprove	65%	52%	66%	74%	77%
	Don't Know / Undecided (not read)	5%	6%	7%	3%	5%
	Total	504	162	112	133	89
Do you think Donald Trump is fit to be	Yes he is	33%	48%	29%	28%	21%
president, or not?	No he is not	62%	48%	65%	68%	75%
	Don't Know / Undecided (not read)	5%	5%	6%	4%	5%
	Total	504	162	112	133	89



		OVERAL		INCOME	PANCES			PEG	IONS	
				INCOME	KANGES		Western	REG	Outer	Boston /
		Overall	< \$25k	\$25k to < \$75k	\$75k to < \$150k	\$150k +		Southeas t MA		Inner
UNWEIGHTED COUNT	Unweighted count	504	32	137	162	104	121	77	179	127
Do you approve or disapprove of the way	Approve	45%	38%	47%	45%	40%	47%	38%	45%	45%
Governor Charlie Baker is handling the	Disapprove	19%	27%	18%	19%	19%	10%	20%	23%	21%
situation with the MBTA?	Don't Know / Undecided (do not read)	37%	35%	36%	36%	41%	43%	42%	32%	34%
	Total	504	41	144	156	95	124	80	167	133
Do you think the MBTA is doing a better job	Better	45%	59%	38%	44%	50%	35%	37%	53%	50%
handling the cold and snow this winter than	Worse	3%	4%	1%	3%	4%	1%	3%	4%	3%
previous winters, a worse job, or about the same?	Same	30%	16%	38%	31%	24%	28%	31%	27%	34%
Same:	Don't Know / Refused	22%	21%	23%	23%	22%	35%	29%	16%	13%
	Total	504	41	144	156	95	124	80	167	133
As you may have heard, former Governor	A good idea	54%	47%	47%	57%	65%	48%	57%	59%	52%
Mitt Romney is considering running for	A bad idea	29%	44%	35%	27%	22%	37%	29%	25%	27%
Senate in Utah. Do you think this is	Both / neither / depends (not read)	6%	0%	6%	9%	2%	6%	8%	4%	6%
	Don't Know / Undecided (not read)	11%	9%	12%	7%	11%	10%	6%	12%	16%
	Total	504	41	144	156	95	124	80	167	133
Do you approve or disapprove of the job	Approve	29%	26%	24%	35%	28%	40%	36%	30%	15%
Donald Trump is doing as President?	Disapprove	65%	69%	71%	60%	70%	57%	59%	63%	81%
	Don't Know / Undecided (not read)	5%	5%	5%	6%	2%	4%	5%	7%	4%
	Total	504	41	144	156	95	124	80	167	133
Do you think Donald Trump is fit to be	Yes he is	33%	29%	26%	42%	31%	44%	39%	34%	19%
president, or not?	No he is not	62%	69%	69%	54%	63%	54%	60%	57%	76%
	Don't Know / Undecided (not read)	5%	2%	5%	4%	6%	2%	1%	9%	5%
	Total	504	41	144	156	95	124	80	167	133



		OVERAL L	FAV - TRUMP	FAV - BAKER	FAV - WARRE N	FAV- HEALEY	DIRECT STA	
		Overell	Total	Total	Total	Total	Right	Wrong
UNWEIGHTED COUNT	Unweighted count	Overall 504		favorable 347	tavorable 281	tavorable 229		track 102
Do you approve or disapprove of the way	•	45%			40%	_		37%
Governor Charlie Baker is handling the	Approve Disapprove	19%			20%			29%
situation with the MBTA?	' '			31%	40%		36%	29% 34%
	Don't Know / Undecided (do not read)	37%	29%	31%	40%	29%	30%	34%
	Total	504	141	335	272	204	365	96
Do you think the MBTA is doing a better job	Better	45%	45%	49%	45%	52%	46%	43%
handling the cold and snow this winter than	Worse	3%	2%	2%	3%	2%	3%	4%
previous winters, a worse job, or about the	Same	30%	32%	29%	30%	27%	31%	33%
same?	Don't Know / Refused	22%	21%	21%	22%	19%	21%	20%
	Total	504	141	335	272	204	365	96
As you may have heard, former Governor	A good idea	54%	65%	60%	52%	62%	58%	55%
Mitt Romney is considering running for	A bad idea	29%	27%	25%	31%	26%	26%	32%
Senate in Utah. Do you think this is	Both / neither / depends (not read)	6%	5%	5%	6%	4%	4%	6%
	Don't Know / Undecided (not read)	11%	4%	10%	11%	8%	12%	7%
	Total	504	141	335	272	204	365	96
Do you approve or disapprove of the job	Approve	29%	92%	28%	5%	18%	21%	57%
Donald Trump is doing as President?	Disapprove	65%	7%	67%	93%	80%	73%	39%
	Don't Know / Undecided (not read)	5%	1%	5%	2%	1%	5%	3%
	Total	504	141	335	272	204	365	96
Do you think Donald Trump is fit to be	Yes he is	33%	96%	32%	5%	20%	25%	59%
president, or not?	No he is not	62%	2%	63%	90%	77%	70%	39%
	Don't Know / Undecided (not read)	5%	2%	4%	5%	3%	5%	2%
	Total	504	141	335	272	204	365	96





		OVERAL L		R JOB OVAL	_	P JOB OVAL
				Disappro		Disappro
	1	Overall	Approve	ve	Approve	ve
UNWEIGHTED COUNT	Unweighted count	504	371	68	142	337
Do you approve or disapprove of the way	Approve	45%	56%	11%	51%	42%
Governor Charlie Baker is handling the situation with the MBTA?	Disapprove	19%	12%	59%	17%	20%
Situation with the MDTA?	Don't Know / Undecided (do not read)	37%	32%	30%	32%	38%
	Total	504	371	68	148	329
Do you think the MBTA is doing a better job	Better	45%	49%	35%	46%	45%
handling the cold and snow this winter than	Worse	3%	2%	8%	2%	4%
previous winters, a worse job, or about the	Same	30%	28%	39%	30%	30%
same?	Don't Know / Refused	22%	21%	19%	21%	22%
	Total	504	371	68	148	329
As you may have heard, former Governor	A good idea	54%	58%	42%	62%	52%
Mitt Romney is considering running for	A bad idea	29%	26%	43%	29%	29%
Senate in Utah. Do you think this is	Both / neither / depends (not read)	6%	6%	7%	4%	6%
	Don't Know / Undecided (not read)	11%	10%	8%	5%	13%
	Total	504	371	68	148	329
Do you approve or disapprove of the job	Approve	29%	30%	38%	100%	0%
Donald Trump is doing as President?	Disapprove	65%	65%	59%	0%	100%
	Don't Know / Undecided (not read)	5%	5%	2%	0%	0%
	Total	504	371	68	148	329
Do you think Donald Trump is fit to be	Yes he is	33%	35%	41%	96%	4%
president, or not?	No he is not	62%	61%	57%	3%	91%
	Don't Know / Undecided (not read)	5%	4%	2%	1%	5%
	Total	504	371	68	148	329



ide poll Field dates: January 5-7, 2018 oters

		OVERAL L	PARTY	' REGISTE	RATION		PART	Y AND GE	NDER	
		Overall	Democra t	Republic an	Unenroll ed / Other	Democra t men	Democra t women	Republic ans	Independ ent men	Independ ent women
UNWEIGHTED COUNT	Unweighted count	504	179	61	264	78	101	61	126	138
Do you think the ways Donald Trump's uses	Appropriate	13%	5%	31%	15%	6%	3%	31%	23%	8%
Twitter are appropriate or inappropriate,	Inappropriate	80%	92%	59%	77%	90%	93%	59%	66%	88%
given his position?	Don't Know / Undecided (not read)	6%	3%	10%	8%	3%	3%	10%	11%	4%
	Total	504	173	55	276	76	96	55	134	142
TRUMP EFFECT ON: The country as a	Good	28%	11%	67%	31%	16%	6%	67%	43%	20%
whole	Bad	59%	76%	16%	57%	67%	83%	16%	42%	71%
	Not much difference	9%	8%	9%	9%	9%	8%	9%	12%	7%
	Combo / depends (not read)	1%	1%	2%	1%	2%	%	2%	1%	1%
	Don't Know / Refused	3%	4%	6%	2%	6%	3%	6%	2%	1%
	Total	504	173	55	276	76	96	55	134	142
TRUMP EFFECT ON: The commonwealth	Good	20%	11%	41%	21%	15%	7%	41%	28%	14%
of Massachusetts	Bad	40%	58%	4%	37%	51%	63%	4%	24%	48%
	Not much difference	35%	27%	51%	36%	29%	26%	51%	42%	30%
	Combo / depends (not read)	%	1%	0%	1%	1%	%	0%	1%	%
	Don't Know / Refused	5%	3%	4%	6%	4%	3%	4%	5%	7%
	Total	504	173	55	276	76	96	55	134	142
TRUMP EFFECT ON: People like you	Good	27%	12%	56%	31%	11%	12%	56%	43%	20%
	Bad	47%	64%	6%	44%	61%	66%	6%	28%	59%
	Not much difference	22%	21%	27%	22%	23%	20%	27%	26%	18%
	Combo / depends (not read)	1%	3%	2%	1%	4%	1%	2%	0%	1%
	Don't Know / Refused	2%	1%	8%	2%	1%	%	8%	3%	2%
	Total	504	173	55	276	76	96	55	134	142
TRUMP EFFECT ON: Relations with other	Good	23%	11%	46%	26%	17%	7%	46%	36%	16%
countries	Bad	66%	83%	33%	62%	77%	89%	33%	50%	73%
	Not much difference	7%	2%	15%	9%	0%	4%	15%	13%	5%
	Combo / depends (not read)	2%	1%	5%	1%	2%	%	5%	1%	2%
	Don't Know / Refused	2%	2%	2%	2%	5%	0%	2%	0%	3%
	Total	504	173	55	276	76	96	55	134	142




		OVERAL L	GEN	DER		AGE CAT	EGORIES	
		Overall	Male	Female	18 to 29	30 to 44	45 to 59	60+
UNWEIGHTED COUNT	Unweighted count	504	243	261	79	106		157
Do you think the ways Donald Trump's uses	Appropriate	13%	19%	7%	7%	11%	_	24%
Twitter are appropriate or inappropriate,	Inappropriate	80%	72%	88%	93%	85%		67%
given his position?	Don't Know / Undecided (not read)	6%	8%	5%	1%	4%		9%
	Total	504	243	261	87	130	146	140
TRUMP EFFECT ON: The country as a	Good	28%	39%	18%	15%	23%	27%	42%
whole	Bad	59%	46%	71%	72%	64%	60%	45%
	Not much difference	9%	10%	8%	8%	11%	9%	8%
	Combo / depends (not read)	1%	1%	1%	4%	1%	0%	1%
	Don't Know / Refused	3%	4%	2%	2%	1%	4%	4%
	Total	504	243	261	87	130	146	140
TRUMP EFFECT ON: The commonwealth	Good	20%	27%	13%	16%	15%	22%	25%
of Massachusetts	Bad	40%	30%	50%	39%	40%	44%	38%
	Not much difference	35%	37%	32%	37%	42%	29%	31%
	Combo / depends (not read)	%	1%	%	2%	0%	%	%
	Don't Know / Refused	5%	5%	5%	6%	3%	5%	6%
	Total	504	243	261	87	130	146	140
TRUMP EFFECT ON: People like you	Good	27%	36%	19%	18%	28%	27%	32%
	Bad	47%	35%	57%	51%	49%	54%	34%
	Not much difference	22%	24%	21%	25%	18%	17%	30%
	Combo / depends (not read)	1%	1%	1%	1%	3%	%	1%
	Don't Know / Refused	2%	3%	2%	5%	1%	1%	3%
	Total	504	243	261	87	130	146	140
TRUMP EFFECT ON: Relations with other	Good	23%	32%	15%	10%	17%	25%	34%
countries	Bad	66%	55%	77%	79%	71%	65%	55%
	Not much difference	7%	10%	5%	8%	10%	6%	5%
	Combo / depends (not read)	2%	2%	1%	0%	1%	1%	4%
	Don't Know / Refused	2%	2%	2%	3%	1%	3%	1%
	Total	504	243	261	87	130	146	140



Field dates: January 5-7, 2018

		OVERAL L		AGE AND	GENDER		RA	CE
		Overall	Men age 18-49	Women age 18- 49	Men age 50+	Women age 50+	White / Caucasia n	All others
UNWEIGHTED COUNT	Unweighted count	504	117	112	126	149	411	71
Do you think the ways Donald Trump's uses	Appropriate	13%	14%	4%	25%	10%	14%	6%
Twitter are appropriate or inappropriate,	Inappropriate	80%	79%	94%	65%	83%	79%	91%
given his position?	Don't Know / Undecided (not read)	6%	6%	2%	10%	8%	7%	3%
	Total	504	126	128	117	133	406	83
TRUMP EFFECT ON: The country as a	Good	28%	33%	13%	45%	24%	30%	14%
whole	Bad	59%	52%	76%	39%	66%	57%	73%
	Not much difference	9%	11%	9%	10%	7%	9%	9%
	Combo / depends (not read)	1%	1%	2%	1%	%	1%	1%
	Don't Know / Refused	3%	3%	1%	6%	3%	3%	3%
	Total	504	126	128	117	133	406	83
TRUMP EFFECT ON: The commonwealth	Good	20%	25%	11%	29%	15%	21%	9%
of Massachusetts	Bad	40%	30%	49%	30%	51%	37%	59%
	Not much difference	35%	40%	36%	35%	28%	36%	25%
	Combo / depends (not read)	%	1%	0%	0%	1%	%	1%
	Don't Know / Refused	5%	4%	4%	6%	6%	4%	6%
	Total	504	126	128	117	133	406	83
TRUMP EFFECT ON: People like you	Good	27%	34%	17%	38%	21%	29%	16%
	Bad	47%	38%	59%	33%	55%	45%	61%
	Not much difference	22%	23%	20%	25%	22%	22%	22%
	Combo / depends (not read)	1%	2%	3%	1%	%	1%	1%
	Don't Know / Refused	2%	3%	2%	3%	2%	3%	1%
	Total	504	126	128	117	133	406	83
TRUMP EFFECT ON: Relations with other	Good	23%	26%	8%	38%	22%	25%	10%
countries	Bad	66%	60%	84%	49%	70%	65%	79%
	Not much difference	7%	12%	7%	8%	3%	7%	8%
	Combo / depends (not read)	2%	1%	0%	3%	3%	2%	0%
	Don't Know / Refused	2%	1%	2%	2%	2%	1%	3%
	Total	504	126	128	117	133	406	83





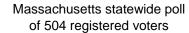
		OVERAL L		EDUCATION	ON LEVEL	-
			High School or	Some college,	College graduate	Advance
		Overall	less	degree	(BA/BS)	d degree
UNWEIGHTED COUNT	Unweighted count	504	74	126	184	112
Do you think the ways Donald Trump's uses	Appropriate	13%	17%	14%	8%	11%
Twitter are appropriate or inappropriate,	Inappropriate	80%	72%	82%	87%	85%
given his position?	Don't Know / Undecided (not read)	6%	11%	5%	5%	4%
	Total	504	162	112	133	89
TRUMP EFFECT ON: The country as a	Good	28%	42%	23%	22%	18%
whole	Bad	59%	42%	65%	66%	72%
	Not much difference	9%	13%	8%	7%	7%
	Combo / depends (not read)	1%	0%	2%	2%	1%
	Don't Know / Refused	3%	4%	2%	3%	2%
	Total	504	162	112	133	89
TRUMP EFFECT ON: The commonwealth	Good	20%	30%	15%	13%	15%
of Massachusetts	Bad	40%	30%	41%	51%	47%
	Not much difference	35%	35%	36%	31%	37%
	Combo / depends (not read)	%	0%	1%	1%	0%
	Don't Know / Refused	5%	5%	7%	4%	2%
	Total	504	162	112	133	89
TRUMP EFFECT ON: People like you	Good	27%	36%	22%	24%	24%
	Bad	47%	33%	52%	50%	58%
	Not much difference	22%	29%	20%	20%	17%
	Combo / depends (not read)	1%	1%	3%	2%	0%
	Don't Know / Refused	2%	2%	3%	3%	1%
	Total	504	162	112	133	89
RUMP EFFECT ON: Relations with other	Good	23%	32%	19%	19%	15%
countries	Bad	66%	53%	69%	72%	77%
	Not much difference	7%	10%	6%	6%	6%
	Combo / depends (not read)	2%	3%	1%	2%	1%
	Don't Know / Refused	2%	2%	4%	%	1%
	Total	504	162	112	133	89



		OVERAL L	INCOME RANGES			REGIONS				
		Overall	< \$25k	\$25k to < \$75k	\$75k to < \$150k	\$150k +	Western / Central MA	Southeas t MA	Outer Boston Suburbs	Boston / Inner Suburbs
UNWEIGHTED COUNT	Unweighted count	504	32	137	162	104	121	77	179	127
Do you think the ways Donald Trump's uses	Appropriate	13%	3%	12%	16%	16%	21%	21%	10%	6%
Twitter are appropriate or inappropriate,	Inappropriate	80%	80%	84%	79%	81%	73%	76%	80%	91%
given his position?	Don't Know / Undecided (not read)	6%	17%	3%	5%	4%		2%	11%	3%
	Total	504	41	144	156	95	124	80	167	133
TRUMP EFFECT ON: The country as a	Good	28%	23%	27%	30%	30%	35%	38%	28%	15%
whole	Bad	59%	67%	59%	57%	60%	51%	59%	55%	71%
	Not much difference	9%	9%	9%	11%	8%	8%	2%	12%	10%
	Combo / depends (not read)	1%	0%	2%	%	1%	0%	1%	2%	1%
	Don't Know / Refused	3%	2%	2%	2%	2%	6%	0%	3%	3%
	Total	504	41	144	156	95	124	80	167	133
TRUMP EFFECT ON: The commonwealth	Good	20%	16%	19%	23%	18%	23%	21%	20%	16%
of Massachusetts	Bad	40%	54%	37%	41%	42%	33%	34%	37%	55%
	Not much difference	35%	22%	36%	32%	38%	39%	37%	38%	25%
	Combo / depends (not read)	%	0%	0%	1%	0%	1%	1%	1%	0%
	Don't Know / Refused	5%	8%	7%	3%	1%	5%	7%	5%	4%
	Total	504	41	144	156	95	124	80	167	133
TRUMP EFFECT ON: People like you	Good	27%	21%	21%	33%	30%	36%	27%	29%	17%
	Bad	47%	62%	49%	43%	43%	41%	44%	42%	60%
	Not much difference	22%	13%	26%	21%	22%	20%	22%	24%	23%
	Combo / depends (not read)	1%	0%	2%	2%	0%	2%	1%	2%	0%
	Don't Know / Refused	2%	5%	3%	1%	4%	1%	6%	3%	1%
	Total	504	41	144	156	95	124	80	167	133
TRUMP EFFECT ON: Relations with other countries	Good	23%	12%	20%	25%	27%	28%	27%	24%	15%
	Bad	66%	77%	71%	62%	65%	57%	63%	65%	77%
	Not much difference	7%	6%	5%	12%	5%	12%	4%	8%	5%
	Combo / depends (not read)	2%	0%	2%	1%	3%	1%	5%	2%	%
	Don't Know / Refused	2%	5%	2%	0%	0%	1%	2%	1%	3%
	Total	504	41	144	156	95	124	80	167	133



		OVERAL	FAV - TRUMP	FAV - BAKER	FAV - WARRE N	FAV- HEALEY	DIRECT STA	
			11.0	D/ 11 (2.1.		112/12	<u> </u>	\\\\\\\\\\\\\\\\\\\\\\\\\\\\\\\\\\\\\\
		Overall	Total favorable	Total favorable	Total favorable	Total favorable	Right direction	Wrong track
UNWEIGHTED COUNT	Unweighted count	504	131	347	281	229	360	102
Do you think the ways Donald Trump's uses	Appropriate	13%	43%	11%	2%	8%	9%	27%
Twitter are appropriate or inappropriate,	Inappropriate	80%	42%	84%	96%	88%	87%	60%
given his position?	Don't Know / Undecided (not read)	6%	15%	5%	2%	4%	4%	13%
	Total	504	141	335	272	204	365	96
TRUMP EFFECT ON: The country as a	Good	28%	87%	26%	6%	15%	19%	58%
whole	Bad	59%	5%	60%	85%	78%	67%	33%
	Not much difference	9%	6%	10%	6%	5%	10%	7%
	Combo / depends (not read)	1%	1%	1%	%	%	1%	0%
	Don't Know / Refused	3%	1%	4%	2%	1%	3%	2%
	Total	504	141	335	272	204	365	96
TRUMP EFFECT ON: The commonwealth	Good	20%	55%	22%	6%	12%	18%	31%
of Massachusetts	Bad	40%	6%	38%	63%	56%	42%	34%
	Not much difference	35%	36%	35%	26%	27%	36%	28%
	Combo / depends (not read)	%	%	%	1%	0%	1%	0%
	Don't Know / Refused	5%	2%	4%	4%	5%	3%	7%
	Total	504	141	335	272	204	365	96
TRUMP EFFECT ON: People like you	Good	27%	80%	27%	7%	16%	20%	56%
	Bad	47%	2%	46%	71%	63%	50%	32%
	Not much difference	22%	14%	24%	21%	19%	26%	10%
	Combo / depends (not read)	1%	1%	1%	1%	2%	2%	1%
	Don't Know / Refused	2%	3%	2%	1%	%	2%	2%
	Total	504	141	335	272	204	365	96
TRUMP EFFECT ON: Relations with other	Good	23%	72%	21%	4%	14%	15%	52%
countries	Bad	66%	11%	67%	91%	80%	75%	39%
	Not much difference	7%	13%	8%	2%	4%	6%	6%
	Combo / depends (not read)	2%	3%	2%	%	2%	1%	1%
	Don't Know / Refused	2%	1%	2%	2%	%	2%	1%
	Total	504	141	335	272	204	365	96





		OVERAL L	BAKER JOB APPROVAL			P JOB OVAL	
		Overall	Approve	Disappro ve	Approve	Disappro ve	
UNWEIGHTED COUNT	Unweighted count	504	371	68		337	
Do you think the ways Donald Trump's uses	Appropriate	13%	12%	24%	41%	1%	
Twitter are appropriate or inappropriate,	Inappropriate	80%	82%		43%	98%	
given his position?	Don't Know / Undecided (not read)	6%	6%		16%	1%	
	Total	504	371	68	148	329	
TRUMP EFFECT ON: The country as a	Good	28%	28%	38%	82%	4%	
whole	Bad	59%	57%	59%	7%	86%	
	Not much difference	9%	10%	3%	7%	8%	
	Combo / depends (not read)	1%	1%	0%	2%	%	
	Don't Know / Refused	3%	3%	0%	2%	2%	
	Total	504	371	68	148	329	
TRUMP EFFECT ON: The commonwealth	Good	20%	22%	12%	52%	5%	
of Massachusetts	Bad	40%	37%	51%	6%	58%	
	Not much difference	35%	37%	29%	37%	32%	
	Combo / depends (not read)	%	1%	0%	1%	%	
	Don't Know / Refused	5%	4%	8%	4%	5%	
	Total	504	371	68	148	329	
TRUMP EFFECT ON: People like you	Good	27%	28%	33%	74%	7%	
	Bad	47%	45%	50%	2%	70%	
	Not much difference	22%	23%	16%	18%	22%	
	Combo / depends (not read)	1%	1%	0%	2%	1%	
	Don't Know / Refused	2%	2%	2%	4%	1%	
	Total	504	371	68	148	329	
TRUMP EFFECT ON: Relations with other	Good	23%	23%	34%	70%	2%	
countries	Bad	66%	65%	62%	11%	94%	
	Not much difference	7%	9%	1%	13%	3%	
	Combo / depends (not read)	2%	2%	3%	5%	%	
	Don't Know / Refused	2%	2%	1%	1%	%	
	Total	504	371	68	148	329	



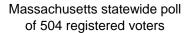
		OVERAL L		′ REGISTF	RATION	PARTY AND GENDER				
		Overall	Democra t	Republic an	Unenroll ed / Other	Democra t men	Democra t women	Republic ans	Independ ent men	Independ ent women
UNWEIGHTED COUNT	Unweighted count	504	179	61	264			61	126	
TRUMP EFFECT ON: The US economy	Good	43%	23%	84%	48%	24%	21%	84%	60%	38%
•	Bad	29%	42%	9%	25%	27%	54%	9%	12%	37%
	Not much difference	20%	26%	4%	19%	36%	19%	4%	23%	15%
	Combo / depends (not read)	2%	2%	1%	2%	3%	1%	1%	2%	2%
	Don't Know / Refused	5%	7%	2%	6%	10%	4%	2%	3%	8%
	Total	504	173	55	276	76	96	55	134	142
TRUMP EFFECT ON: The environment	Good	14%	5%	25%	18%	7%	3%	25%	27%	10%
	Bad	61%	79%	17%	58%	75%	82%	17%	46%	70%
	Not much difference	19%	10%	50%	19%	11%	8%	50%	23%	15%
	Combo / depends (not read)	1%	%	4%	0%	1%	0%	4%	0%	0%
	Don't Know / Refused	5%	6%	5%	4%	6%	7%	5%	4%	5%
	Total	504	173	55	276	76	96	55	134	142
TRUMP EFFECT ON: Race relations	Good	16%	7%	40%	17%	10%	5%	40%	21%	12%
	Bad	65%	84%	22%	62%	77%	90%	22%	52%	72%
	Not much difference	13%	7%	30%	14%	11%	3%	30%	19%	10%
	Combo / depends (not read)	2%	1%	2%	2%	1%	0%	2%	2%	2%
	Don't Know / Refused	4%	2%	6%	5%	1%	2%	6%	5%	4%
	Total	504	173	55	276	76	96	55	134	142



		OVERAL						
		L	GEN	DER		AGE CAT	EGORIES	
		Overall	Male	Female	18 to 29	30 to 44	45 to 59	60+
UNWEIGHTED COUNT	Unweighted count	504	243	261	79	106	162	157
TRUMP EFFECT ON: The US economy	Good	43%	54%	34%	33%	44%	39%	54%
	Bad	29%	16%	42%	36%	27%	35%	21%
	Not much difference	20%	24%	16%	21%	22%	17%	19%
	Combo / depends (not read)	2%	2%	2%	2%	3%	2%	2%
	Don't Know / Refused	5%	5%	6%	9%	4%	7%	4%
	Total	504	243	261	87	130	146	140
TRUMP EFFECT ON: The environment	Good	14%	20%	9%	7%	8%	12%	28%
	Bad	61%	51%	70%	79%	67%	61%	44%
	Not much difference	19%	23%	15%	10%	20%	18%	26%
	Combo / depends (not read)	1%	%	1%	1%	1%	1%	0%
	Don't Know / Refused	5%	5%	5%	4%	5%	8%	2%
	Total	504	243	261	87	130	146	140
TRUMP EFFECT ON: Race relations	Good	16%	22%	11%	7%	11%	10%	32%
	Bad	65%	55%	75%	79%	70%	67%	51%
	Not much difference	13%	18%	9%	10%	11%	17%	14%
	Combo / depends (not read)	2%	2%	2%	3%	4%	%	0%
	Don't Know / Refused	4%	3%	4%	1%	4%	6%	3%
	Total	504	243	261	87	130	146	140



		OVERAL						
		L		AGE AND	GENDER		RA	.CE
				Women			White /	
			Men age	age 18-	Men age		Caucasia	
		Overall	18-49	49	50+	age 50+	n	All others
UNWEIGHTED COUNT	Unweighted count	504	117	112	126	149	411	71
TRUMP EFFECT ON: The US economy	Good	43%	51%	31%	56%	36%	47%	23%
	Bad	29%	19%	44%	13%	40%	28%	39%
	Not much difference	20%	22%	16%	25%	16%	18%	27%
	Combo / depends (not read)	2%	3%	2%	1%	2%	2%	3%
	Don't Know / Refused	5%	4%	7%	5%	6%	5%	7%
	Total	504	126	128	117	133	406	83
TRUMP EFFECT ON: The environment	Good	14%	15%	4%	26%	14%	16%	4%
	Bad	61%	60%	76%	42%	64%	59%	73%
	Not much difference	19%	21%	12%	26%	18%	20%	11%
	Combo / depends (not read)	1%	%	1%	0%	1%	1%	1%
	Don't Know / Refused	5%	4%	7%	6%	3%	4%	11%
	Total	504	126	128	117	133	406	83
TRUMP EFFECT ON: Race relations	Good	16%	16%	5%	27%	16%	17%	6%
	Bad	65%	63%	79%	48%	70%	62%	86%
	Not much difference	13%	14%	11%	23%	7%	15%	6%
	Combo / depends (not read)	2%	3%	3%	0%	1%	1%	2%
	Don't Know / Refused	4%	4%	2%	2%	6%	4%	1%
	Total	504	126	128	117	133	406	83

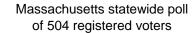




		OVERAL L		EDUCATION	ON LEVEL	-
			High School or	Some college,	College graduate	Advance
		Overall	less	degree	(BA/BS)	d degree
UNWEIGHTED COUNT	Unweighted count	504	74	126	184	112
TRUMP EFFECT ON: The US economy	Good	43%	53%	36%	39%	41%
	Bad	29%	20%	35%	35%	33%
	Not much difference	20%	22%	17%	20%	16%
	Combo / depends (not read)	2%	0%	7%	1%	1%
	Don't Know / Refused	5%	4%	6%	4%	10%
	Total	504	162	112	133	89
TRUMP EFFECT ON: The environment	Good	14%	21%	13%	11%	8%
	Bad	61%	41%	63%	73%	78%
	Not much difference	19%	30%	15%	14%	11%
	Combo / depends (not read)	1%	0%	2%	%	0%
	Don't Know / Refused	5%	7%	7%	2%	3%
	Total	504	162	112	133	89
TRUMP EFFECT ON: Race relations	Good	16%	24%	12%	12%	11%
	Bad	65%	52%	65%	76%	74%
	Not much difference	13%	18%	15%	8%	12%
	Combo / depends (not read)	2%	2%	3%	1%	0%
	Don't Know / Refused	4%	4%	5%	3%	2%
	Total	504	162	112	133	89




		OVERAL L		INCOME	RANGES			REG	IONS	
		Overall	< \$25k	\$25k to < \$75k	\$75k to < \$150k	\$150k +	Western / Central MA	Southeas t MA	Outer Boston Suburbs	Boston / Inner Suburbs
UNWEIGHTED COUNT	Unweighted count	504	32	137	162	104	121	77	179	127
TRUMP EFFECT ON: The US economy	Good	43%	25%	38%	52%	50%	47%	50%	46%	32%
	Bad	29%	35%	39%	24%	20%	35%	22%	25%	34%
	Not much difference	20%	34%	19%	14%	25%	14%	22%	19%	24%
	Combo / depends (not read)	2%	0%	1%	3%	2%	1%	3%	2%	2%
	Don't Know / Refused	5%	5%	3%	7%	4%	3%	3%	7%	8%
	Total	504	41	144	156	95	124	80	167	133
TRUMP EFFECT ON: The environment	Good	14%	5%	17%	15%	14%	16%	23%	15%	7%
	Bad	61%	62%	64%	61%	62%	50%	58%	58%	76%
	Not much difference	19%	27%	16%	18%	23%	26%	18%	22%	11%
	Combo / depends (not read)	1%	0%	0%	1%	0%	1%	0%	1%	0%
	Don't Know / Refused	5%	6%	4%	4%	2%	7%	2%	5%	6%
	Total	504	41	144	156	95	124	80	167	133
TRUMP EFFECT ON: Race relations	Good	16%	4%	18%	14%	19%	17%	28%	14%	10%
	Bad	65%	72%	67%	62%	69%	54%	56%	66%	80%
	Not much difference	13%	19%	10%	18%	11%	21%	10%	14%	8%
	Combo / depends (not read)	2%	3%	1%	2%	0%	5%	2%	1%	0%
	Don't Know / Refused	4%	1%	3%	4%	1%	3%	4%	5%	
	Total	504	41	144	156	95	124	80	167	133





		OVERAL L	FAV - TRUMP	FAV - BAKER	FAV - WARRE N	FAV- HEALEY	DIRECT ST/	
		Overall	Total favorable	Total favorable	Total favorable	Total favorable	Right direction	Wrong track
UNWEIGHTED COUNT	Unweighted count	504	131	347	281	229	360	102
TRUMP EFFECT ON: The US economy	Good	43%	92%	44%	18%	30%	39%	59%
	Bad	29%	3%	29%	45%	37%	32%	24%
	Not much difference	20%	5%	21%	26%	25%	21%	15%
	Combo / depends (not read)	2%	%	2%	3%	3%	3%	0%
	Don't Know / Refused	5%	0%	5%	8%	6%	6%	2%
	Total	504	141	335	272	204	365	96
TRUMP EFFECT ON: The environment	Good	14%	42%	12%	2%	4%	9%	33%
	Bad	61%	11%	62%	85%	79%	68%	36%
	Not much difference	19%	38%	20%	8%	14%	18%	24%
	Combo / depends (not read)	1%	1%	0%	%	0%	%	1%
	Don't Know / Refused	5%	9%	6%	4%	3%	5%	6%
	Total	504	141	335	272	204	365	96
TRUMP EFFECT ON: Race relations	Good	16%	52%	14%	2%	9%	9%	39%
	Bad	65%	11%	67%	90%	82%	73%	41%
	Not much difference	13%	26%	14%	6%	6%	13%	15%
	Combo / depends (not read)	2%						0%
	Don't Know / Refused	4%	8%					5%
	Total	504	141	335	272	204	365	96





		OVERAL	BAKE	R JOB	TRUM	IP JOB
		L	APPR	OVAL	APPR	ROVAL
				Disappro		Disappro
		Overall	Approve	ve	Approve	ve
UNWEIGHTED COUNT	Unweighted count	504	371	68		337
TRUMP EFFECT ON: The US economy	Good	43%	45%	47%	92%	20%
	Bad	29%	28%	25%	%	45%
	Not much difference	20%	21%	20%	7%	26%
	Combo / depends (not read)	2%	1%	2%	%	3%
	Don't Know / Refused	5%	5%	5%	%	7%
	Total	504	371	68	148	329
TRUMP EFFECT ON: The environment	Good	14%	13%	19%	39%	3%
	Bad	61%	60%	60%	12%	85%
	Not much difference	19%	21%	20%	39%	9%
	Combo / depends (not read)	1%	%	0%	2%	%
	Don't Know / Refused	5%	6%	1%	8%	2%
	Total	504	371	68	148	329
TRUMP EFFECT ON: Race relations	Good	16%	15%	30%	51%	1%
	Bad	65%	65%	59%	14%	91%
	Not much difference	13%	15%	8%	25%	
	Combo / depends (not read)	2%	2%	0%	3%	%
	Don't Know / Refused	4%	4%	3%	8%	2%
	Total	504	371	68	148	329



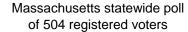
**OVERAL** L PARTY REGISTRATION PARTY AND GENDER Unenroll Independ Democra Republic Democra Democra Republic Independ ed / ent Other t men t women ans ent men women Overall UNWEIGHTED COUNT Unweighted count 504 179 61 264 78 101 61 126 138 29% 18% TRUMP EFFECT ON: Journalism and the Good 20% 11% 34% 23% 14% 9% 34% media Bad 63% 74% 51% 58% 66% 81% 51% 50% 66% Not much difference 9% 4% 4% 12% 2% 6% 4% 16% 9% Combo / depends (not read) 4% 4% 9% 2% 9% 1% 9% 2% 3% 4% Don't Know / Refused 4% 6% 1% 4% 9% 4% 1% 4% 504 173 55 276 76 96 55 134 142 Total Do you support or oppose the tax law Strongly support 13% 6% 32% 13% 8% 5% 32% 21% 5% recently passed by Congress and signed 20% Somewhat support 18% 4% 36% 23% 3% 5% 36% 26% into law? PROBE: And would you say your 14% 10% 7% 18% 9% 11% 7% 22% 14% Somewhat oppose strongly support/oppose, or just somewhat? Strongly oppose 39% 64% 5% 31% 67% 61% 5% 25% 38% Don't Know / Undecided (not 16% 16% 20% 15% 14% 18% 20% 6% 23% read) Total 504 173 55 276 76 96 55 134 142 10% 69% 36% 11% 9% 69% 47% 25% Do you support or oppose the tax law 31% Support recently passed by Congress and signed 53% 74% 11% 49% 75% 72% 11% 47% 52% Oppose into law? PROBE: And would you say your Don't Know / Undecided (not 16% 16% 20% 15% 14% 18% 20% 6% 23% strongly support/oppose, or just somewhat? read) Total 504 173 55 276 76 96 55 134 142 Do you think the new changes to the tax 34% 14% 70% 40% 15% 12% 70% 53% 28% Help code will help the economy, hurt the 58% 12% 29% 52% 63% 12% 37% Hurt 37% 21% economy, or not make much of a Not much difference 20% 18% 12% 23% 22% 15% 12% 23% 23% difference? Don't Know / Refused 9% 11% 6% 8% 11% 10% 6% 4% 12% Total 504 173 55 276 76 96 55 134 142



		OVERAL L	GEN	DER		AGE CAT	EGORIES	
		Overall	Male	Female	18 to 29	30 to 44	45 to 59	60+
UNWEIGHTED COUNT	Unweighted count	504	243	261	79	106	162	157
TRUMP EFFECT ON: Journalism and the	Good	20%	27%	14%	15%	21%	21%	22%
media	Bad	63%	55%	71%	69%	65%	63%	58%
	Not much difference	9%	10%	8%	10%	9%	8%	8%
	Combo / depends (not read)	4%	4%	4%	1%	4%	3%	6%
	Don't Know / Refused	4%	5%	3%	5%	1%	5%	6%
	Total	504	243	261	87	130	146	140
Do you support or oppose the tax law recently passed by Congress and signed	Strongly support	13%	20%	6%	4%	10%	13%	21%
	Somewhat support	18%	20%	16%	14%	18%	17%	21%
into law? PROBE: And would you say your strongly support/oppose, or just somewhat?	Somewhat oppose	14%	15%	13%	28%	12%	13%	8%
strongly support/oppose, or just somewhat:	Strongly oppose	39%	35%	43%	41%	43%	43%	32%
	Don't Know / Undecided (not read)	16%	10%	21%	13%	18%	14%	17%
	Total	504	243	261	87	130	146	140
Do you support or oppose the tax law	Support	31%	40%	22%	18%	28%	30%	42%
recently passed by Congress and signed	Oppose	53%	50%	57%	69%	55%	55%	41%
into law? PROBE: And would you say your strongly support/oppose, or just somewhat?	Don't Know / Undecided (not read)	16%	10%	21%	13%	18%	14%	17%
	Total	504	243	261	87	130	146	140
Do you think the new changes to the tax	Help	34%	45%	24%	20%	31%	34%	46%
code will help the economy, hurt the	Hurt	37%	28%	45%	49%	41%	38%	25%
economy, or not make much of a difference?	Not much difference	20%	21%	19%	22%	19%	18%	22%
difference?	Don't Know / Refused	9%	6%	12%	10%	9%	10%	6%
	Total	504	243	261	87	130	146	140



			Ī					
		OVERAL						
		L		AGE AND	GENDER		RA	CE
				Women			White /	
		0	Men age	age 18- 49	Men age		Caucasia	۸ ۱۱ مدام مام
UNWEIGHTED COUNT	Unweighted count	Overall 504	18-49 117	49 112	50+ 126	age 50+ 149	n 411	All others
TRUMP EFFECT ON: Journalism and the		20%	25%	13%	28%	16%		9%
media	Good							
media	Bad	63%	57%	73%	52%	68%		69%
	Not much difference	9%	11%	9%	9%			
	Combo / depends (not read)	4%	3%	2%	4%	6%		
	Don't Know / Refused	4%	4%	3%	7%	4%	3%	13%
	Total	504	126	128	117	133	406	83
Do you support or oppose the tax law recently passed by Congress and signed	Strongly support	13%	19%	1%	22%	11%	15%	5%
	Somewhat support	18%	18%	14%	22%	18%	20%	5%
into law? PROBE: And would you say your	Somewhat oppose	14%	22%	14%	7%	12%	13%	20%
strongly support/oppose, or just somewhat?	Strongly oppose	39%	37%	46%	34%	41%	39%	46%
	Don't Know / Undecided (not read)	16%	5%	25%	15%	18%	14%	24%
	Total	504	126	128	117	133	406	83
Do you support or oppose the tax law	Support	31%	36%	15%	44%	29%	34%	10%
recently passed by Congress and signed	Oppose	53%	58%	60%	41%	53%	52%	66%
into law? PROBE: And would you say your strongly support/oppose, or just somewhat?	Don't Know / Undecided (not read)	16%	5%	25%	15%	18%	14%	24%
	Total	504	126	128	117	133	406	83
code will help the economy, hurt the economy, or not make much of a	Help	34%	40%	18%	50%	30%	38%	14%
	Hurt	37%	35%	48%	21%	43%	36%	45%
	Not much difference	20%	19%	20%	23%	17%	20%	20%
difference?	Don't Know / Refused	9%	5%	13%	6%	10%	6%	21%
	Total	504	126	128	117	133	406	83





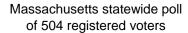
**OVERAL** L **EDUCATION LEVEL** Some High college, College School or graduate Advance no Overall less degree (BA/BS) d degree UNWEIGHTED COUNT Unweighted count 504 74 126 184 112 22% 14% TRUMP EFFECT ON: Journalism and the Good 20% 21% 21% media Bad 63% 59% 60% 67% 68% Not much difference 9% 10% 8% 8% 10% Combo / depends (not read) 4% 4% 5% 1% 4% 3% Don't Know / Refused 4% 6% 5% 2% 504 162 112 133 89 Total Do you support or oppose the tax law Strongly support 13% 16% 12% 15% 8% recently passed by Congress and signed 17% Somewhat support 18% 23% 16% 13% into law? PROBE: And would you say your 15% Somewhat oppose 14% 10% 18% 13% strongly support/oppose, or just somewhat? Strongly oppose 39% 31% 39% 46% 48% Don't Know / Undecided (not 16% 20% 15% 13% 12% read) Total 504 162 112 133 89 Do you support or oppose the tax law 39% 27% 28% 25% Support 31% recently passed by Congress and signed 53% 41% 58% 60% 63% Oppose into law? PROBE: And would you say your Don't Know / Undecided (not 16% 20% 15% 13% 12% strongly support/oppose, or just somewhat? read) Total 504 162 112 133 89 Do you think the new changes to the tax 34% 45% 28% 31% 27% Help code will help the economy, hurt the 37% 27% 42% 44% 40% Hurt economy, or not make much of a Not much difference 20% 21% 18% 18% 24% difference? Don't Know / Refused 9% 7% 12% 7% 9% 89 Total 504 162 112 133



**OVERAL** L **INCOME RANGES REGIONS** Western Outer Boston / \$25k to < \$75k to < / Central Southeas **Boston** Inner Overall < \$25k \$75k \$150k \$150k + MA t MA Suburbs Suburbs UNWEIGHTED COUNT Unweighted count 504 137 162 104 121 77 179 127 21% 20% 13% TRUMP EFFECT ON: Journalism and the Good 20% 13% 21% 24% 25% 25% media Bad 63% 78% 61% 56% 71% 61% 53% 60% 75% Not much difference 9% 6% 9% 11% 7% 12% 12% 9% 4% 1% Combo / depends (not read) 4% 1% 5% 4% 2% 1% 7% 6% 8% Don't Know / Refused 4% 2% 4% 5% 0% 1% 3% 5% 504 144 95 124 167 133 Total 41 156 80 Do you support or oppose the tax law Strongly support 13% 6% 12% 16% 16% 16% 13% 13% 9% recently passed by Congress and signed 8% Somewhat support 18% 14% 15% 21% 17% 23% 20% 21% into law? PROBE: And would you say your 14% 14% 7% 16% 14% 19% 12% 15% 15% Somewhat oppose strongly support/oppose, or just somewhat? Strongly oppose 39% 44% 42% 39% 37% 34% 35% 37% 50% Don't Know / Undecided (not 16% 29% 14% 10% 10% 14% 17% 14% 19% read) Total 504 41 144 156 95 124 80 167 133 20% 27% 37% 33% 39% 34% 34% 17% Do you support or oppose the tax law 31% Support recently passed by Congress and signed 53% 51% 59% 54% 56% 46% 50% 52% 64% Oppose into law? PROBE: And would you say your Don't Know / Undecided (not 16% 29% 14% 10% 10% 14% 17% 14% 19% strongly support/oppose, or just somewhat? read) Total 504 41 144 156 95 124 80 167 133 Do you think the new changes to the tax 34% 19% 30% 42% 37% 39% 35% 41% 21% Help code will help the economy, hurt the 41% 34% 27% 36% 47% Hurt 37% 41% 36% 34% economy, or not make much of a Not much difference 20% 29% 21% 18% 23% 24% 27% 16% 17% difference? Don't Know / Refused 9% 10% 8% 6% 4% 2% 11% 8% 15% Total 504 144 156 95 124 80 167 133 41

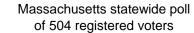


		1	Ī	l	FAV -	l	l	
		OVERAL	FAV -	FAV -	WARRE	FAV-	DIRECT	ION OF
		L	TRUMP	BAKER	N	HEALEY	STA	
			Total	Total	Total	Total	Right	Wrong
		Overall	favorable	favorable	favorable	favorable	direction	track
UNWEIGHTED COUNT	Unweighted count	504	131	347	281	229	360	102
TRUMP EFFECT ON: Journalism and the	Good	20%	49%	17%	8%	15%	16%	37%
media	Bad	63%	35%	67%	77%	75%	69%	45%
	Not much difference	9%	8%	9%	6%	6%	8%	9%
	Combo / depends (not read)	4%	5%	3%	3%	2%	4%	5%
	Don't Know / Refused	4%	3%	4%	6%	3%	4%	4%
	Total	504	141	335	272	204	365	96
Do you support or oppose the tax law recently passed by Congress and signed	Strongly support	13%	39%	12%	1%	6%	9%	27%
	Somewhat support	18%	38%	17%	5%	14%	17%	26%
into law? PROBE: And would you say your	Somewhat oppose	14%	3%	17%	16%	15%	17%	8%
strongly support/oppose, or just somewhat?	Strongly oppose	39%	7%	37%	62%	54%	43%	26%
	Don't Know / Undecided (not	16%	12%	17%	17%	12%	15%	13%
	read)							
	Total	504	141	335	272	204	365	96
Do you support or oppose the tax law	Support	31%	78%	30%	6%	20%	25%	53%
recently passed by Congress and signed	Oppose	53%	10%	53%	77%	68%	59%	34%
into law? PROBE: And would you say your	Don't Know / Undecided (not	16%	12%	17%	17%	12%	15%	13%
strongly support/oppose, or just somewhat?	read)							
	Total	504	141	335	272	204	365	96
Do you think the new changes to the tax	Help	34%	83%	34%	10%	23%	28%	56%
code will help the economy, hurt the	Hurt	37%	3%	36%	59%	47%	41%	27%
oconomy, or not make much of a	Not much difference	20%	10%	21%	19%	22%	21%	16%
difference ?	Don't Know / Refused	9%	3%	9%	12%	8%	10%	1%
Ē	Total	504	141	335	272	204	365	96






					1	
		OVERAL	BAKE	R JOB	TRUM	P JOB
		L	APPR	OVAL	APPR	OVAL
				Disappro		Disappro
		Overall	Approve	ve	Approve	ve
UNWEIGHTED COUNT	Unweighted count	504	371	68	142	337
TRUMP EFFECT ON: Journalism and the	Good	20%	19%	32%	47%	8%
media	Bad	63%	63%	61%	35%	78%
	Not much difference	9%	10%	4%	9%	7%
	Combo / depends (not read)	4%	4%	2%	5%	3%
	Don't Know / Refused	4%	5%	1%	4%	4%
	Total	504	371	68	148	329
Do you support or oppose the tax law recently passed by Congress and signed into law? PROBE: And would you say your strongly support/oppose, or just somewhat?	Strongly support	13%	13%	20%	38%	2%
	Somewhat support	18%	19%	20%	42%	7%
	Somewhat oppose	14%	15%	4%	3%	19%
strongly support/oppose, or just somewhat:	Strongly oppose	39%	36%	50%	4%	58%
	Don't Know / Undecided (not read)	16%	17%	5%	13%	15%
	Total	504	371	68	148	329
Do you support or oppose the tax law	Support	31%	32%	41%	79%	8%
recently passed by Congress and signed	Oppose	53%	51%	54%	7%	77%
into law? PROBE: And would you say your strongly support/oppose, or just somewhat?	Don't Know / Undecided (not read)	16%	17%	5%	13%	15%
	Total	504	371	68	148	329
Do you think the new changes to the tax	Help	34%	37%	38%	84%	11%
code will help the economy, hurt the	Hurt	37%	34%	46%	3%	55%
economy, or not make much of a	Not much difference	20%	21%	11%	11%	23%
fference?	Don't Know / Refused	9%	9%	5%	3%	11%
	Total	504	371	68	148	329



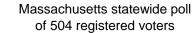


		OVERAL L		REGISTF	ATION	PARTY AND GENDER				
					Unenroll					Independ
		Overall	Democra t	Republic an	ed / Other	t men	t women	Republic	Independ ent men	ent women
UNWEIGHTED COUNT	Unweighted count	504	179	61	264	78	101	61	126	138
Do you think the next tax law will mostly help		64%	81%	31%	59%	76%	85%	31%	50%	68%
READ AND ROTATE, or everyone about the	The middle class	10%	5%	8%	14%	4%	6%	8%	19%	10%
same?	The lower class	1%	3%	0%	1%	4%	2%	0%	0%	2%
	Everyone about the same	19%	4%	58%	20%	6%	3%	58%	26%	14%
	Don't Know / Refused	6%	7%	3%	6%	10%	4%	3%	5%	6%
	Total	504	173	55	276	76	96	55	134	142
Now that the new tax law is in place, do you	Go up	34%	41%	25%	31%	35%	46%	25%	23%	40%
think your federal taxes will READ AND	Go down	23%	21%	31%	23%	23%	19%	31%	30%	17%
	Stay about the same	33%	26%	37%	36%	29%	23%	37%	44%	30%
	Don't Know / Refused	10%	12%	7%	9%	13%	12%	7%	4%	14%
	Total	504	173	55	276	76	96	55	134	142





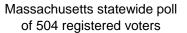
		OVERAL L	GEN	DER		AGE CAT	EGORIES	
		Overall	Male	Female	18 to 29	30 to 44	45 to 59	60+
UNWEIGHTED COUNT	Unweighted count	504	243	261	79	106	162	157
Do you think the next tax law will mostly help	The upper class	64%	55%	72%	75%	62%	62%	59%
READ AND ROTATE, or everyone about the	The middle class	10%	13%	8%	12%	8%	10%	13%
same?	The lower class	1%	1%	2%	2%	3%	0%	2%
	Everyone about the same	19%	24%	13%	6%	21%	21%	22%
	Don't Know / Refused	6%	6%	5%	6%	7%	7%	4%
	Total	504	243	261	87	130	146	140
Now that the new tax law is in place, do you	Go up	34%	27%	41%	47%	28%	35%	31%
think your federal taxes will READ AND	Go down	23%	27%	20%	12%	37%	22%	19%
ROTATE?	Stay about the same	33%	40%	26%	29%	31%	32%	38%
<u></u>	Don't Know / Refused	10%	6%	13%	13%	4%	11%	12%
	Total	504	243	261	87	130	146	140






		OVERAL L	AGE AND GENDER		RACE			
		Overall	Men age 18-49	Women age 18- 49	Men age 50+	Women age 50+	White / Caucasia n	All others
UNWEIGHTED COUNT	Unweighted count	504	117	112	126	149	411	71
Do you think the next tax law will mostly help	The upper class	64%	57%	74%	54%	69%	62%	77%
READ AND ROTATE, or everyone about the	The middle class	10%	15%	6%	11%	10%	12%	6%
same?	The lower class	1%	2%	2%	0%	2%	1%	4%
	Everyone about the same	19%	22%	11%	27%	16%	21%	4%
	Don't Know / Refused	6%	5%	7%	8%	3%	5%	8%
	Total	504	126	128	117	133	406	83
Now that the new tax law is in place, do you	Go up	34%	30%	41%	24%	41%	32%	44%
think your federal taxes will READ AND ROTATE?	Go down	23%	34%	21%	20%	18%	24%	21%
	Stay about the same	33%	34%	26%	47%	27%	36%	16%
	Don't Know / Refused	10%	3%	12%	9%	14%	7%	19%
	Total	504	126	128	117	133	406	83






		OVERAL		EDUCATION	ON LEVEL	
		Overall	High School or less	Some college,	College graduate (BA/BS)	
UNWEIGHTED COUNT	Unweighted count	504			` ,	
Do you think the next tax law will mostly help READ AND ROTATE, or everyone about the same?	ŭ	64%	57%	65%	68%	71%
	The middle class	10%	17%	6%	9%	6%
	The lower class	1%	3%	1%	0%	1%
	Everyone about the same	19%	20%	17%	19%	17%
	Don't Know / Refused	6%	3%	10%	4%	4%
	Total	504	162	112	133	89
Now that the new tax law is in place, do you think your federal taxes will READ AND ROTATE?	Go up	34%	34%	38%	32%	32%
	Go down	23%	24%	18%	25%	25%
	Stay about the same	33%	29%	30%	37%	39%
	Don't Know / Refused	10%	13%	13%	7%	4%
	Total	504	162	112	133	89





		OVERAL L	INCOME RANGES				REGIONS			
		Overall	< \$25k	\$25k to < \$75k	\$75k to < \$150k	\$150k +	Western / Central MA	Southeas t MA	Outer Boston Suburbs	Boston / Inner Suburbs
UNWEIGHTED COUNT	Unweighted count	504	32	137	162	104	121	77	179	127
Do you think the next tax law will mostly help READ AND ROTATE, or everyone about the same?		64%	79%	72%	60%	59%	56%	63%	59%	76%
	The middle class	10%	4%	12%	12%	12%	14%	8%	13%	5%
	The lower class	1%	0%	1%	0%	1%	1%	0%	2%	3%
	Everyone about the same	19%	10%	12%	23%	26%	27%	20%	19%	9%
	Don't Know / Refused	6%	6%	4%	5%	2%	2%	8%	6%	7%
	Total	504	41	144	156	95	124	80	167	133
Now that the new tax law is in place, do you	Go up	34%	37%	40%	30%	26%	38%	37%	29%	35%
think your federal taxes will READ AND ROTATE?	Go down	23%	12%	21%	24%	35%	24%	20%	21%	27%
	Stay about the same	33%	40%	29%	38%	35%	33%	37%	35%	28%
	Don't Know / Refused	10%	11%	10%	8%	4%	6%	6%	15%	9%
	Total	504	41	144	156	95	124	80	167	133





		OVERAL L	FAV - TRUMP	FAV - BAKER	FAV - WARRE N	FAV- HEALEY	DIRECT STA	
			Total	Total	Total	Total	Right	Wrong
		Overall				favorable		track
UNWEIGHTED COUNT	Unweighted count	504		347	281	229	360	102
Do you think the next tax law will mostly help	The upper class	64%	19%	64%	86%	79%	69%	41%
READ AND ROTATE, or everyone about the	The middle class	10%	24%	10%	4%	6%	8%	21%
same?	The lower class	1%	1%	1%	1%	0%	2%	1%
	Everyone about the same	19%	52%	19%	2%	11%	16%	33%
	Don't Know / Refused	6%	5%	6%	7%	4%	6%	3%
	Total	504	141	335	272	204	365	96
Now that the new tax law is in place, do you think your federal taxes will READ AND ROTATE?	Go up	34%	15%	35%	45%	39%	35%	29%
	Go down	23%	40%	23%	14%	18%	22%	30%
	Stay about the same	33%	39%	34%	28%	35%	32%	40%
	Don't Know / Refused	10%	7%	7%	13%	8%	10%	1%
	Total	504	141	335	272	204	365	96



## Massachusetts statewide poll of 504 registered voters

		OVERAL L		R JOB OVAL	TRUMP JOB APPROVAL	
		Overall	Approve	Disappro ve	Approve	Disappro ve
UNWEIGHTED COUNT	Unweighted count	504	371	68	142	337
Do you think the next tax law will mostly help READ AND ROTATE, or everyone about the same?	The upper class	64%	63%	63%	20%	84%
	The middle class	10%	10%	12%	24%	4%
	The lower class	1%	1%	0%	1%	2%
	Everyone about the same	19%	21%	19%	51%	4%
	Don't Know / Refused	6%	6%	5%	4%	6%
	Total	504	371	68	148	329
Now that the new tax law is in place, do you	Go up	34%	34%	39%	16%	42%
think your federal taxes will READ AND ROTATE?	Go down	23%	24%	24%	37%	18%
	Stay about the same	33%	36%	28%	41%	28%
	Don't Know / Refused	10%	7%	10%	5%	11%
	Total	504	371	68	148	329