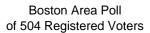


Field Dates: March 16-18, 2015	

		OVERAL L	DADT	/ REGISTE	PATION	CEN	DER		AGE CAT	EGORIES	
				Republic	Unenroll ed /						
		Overall	t	an	Other	Male	Female	18 to 29	30 to 44	45 to 59	60+
UNWEIGHTED COUNT	Unweighted count	504	239			263	241	64	109		147
Favorables - Charlie Baker	Favorable	63%	55%	84%	68%	67%	59%	54%	62%	61%	70%
	Unfavorable	14%	19%	2%	10%	12%	15%	21%	16%	13%	9%
	Heard of / Undecided	22%	25%	11%	21%	19%	25%	24%	21%	25%	19%
	Never heard of	1%	2%	0%	1%	1%	1%	1%	1%	1%	1%
	Refused	%	0%	3%	0%	1%	0%	0%	0%		1%
	Total	504	232	42	230	238	266	81	128	139	156
Favorables - Marty Walsh	Favorable	65%	68%	61%	63%	61%	68%	60%	60%	69%	67%
	Unfavorable	10%	11%	17%	7%	11%	8%	10%	7%	10%	11%
	Heard of / Undecided	22%	19%	18%	27%	22%	23%	25%	29%	18%	19%
	Never heard of	3%	3%	3%	3%	6%	0%	5%	4%	2%	2%
	Refused	%	0%	0%	%	%	0%	0%	0%	0%	%
	Total	504	232	42	230	238	266	81	128	139	156
Favorables - Boston 2024	Favorable	19%	22%	6%	17%	19%	18%	30%	15%	15%	19%
	Unfavorable	34%	32%	34%	35%	36%	32%	22%	31%	41%	35%
	Heard of / Undecided	19%	18%	23%	19%	19%	19%	16%	23%	18%	18%
	Never heard of	29%	27%	37%	29%	26%	31%	32%	31%	26%	28%
	Refused	%	%	0%	%	%	%	0%	0%	1%	0%
	Total	504	232	42	230	238	266	81	128	139	156
Favorables - No Boston Olympics	Favorable	34%	34%	30%	34%	36%	32%	21%	35%	40%	34%
	Unfavorable	29%	32%	19%	29%	27%	32%	44%	23%	29%	27%
	Heard of / Undecided	22%	21%	33%	20%	21%	22%	18%	27%	18%	22%
	Never heard of	15%	14%	14%	17%	16%	14%	16%	15%	13%	16%
	Refused	%	0%	3%	0%	1%	0%	0%	0%	0%	1%
	Total	504	232	42	230	238	266		128	139	156
Favorables - Deval Patrick	Favorable	56%	75%	27%	41%	52%	58%	65%	60%		52%
	Unfavorable	34%	19%	61%	45%	36%	32%	26%	30%		37%
	Heard of / Undecided	9%	6%	12%	11%		10%	6%	9%		11%
	Never heard of	2%	1%		2%	3%	0%	2%	1%		%
	Refused	%	0%	0%	%	%	0%	1%	0%		0%
	Total	504	232	42	230		266		128		156





			Ī				Ī	
		OVERAL						
		L		AGE AND	GENDER		RA	CE
		Overall	Men age 18-49	Women age 18- 49	Men age 50+	Women age 50+	White / Caucasia n	All others
UNWEIGHTED COUNT	Unweighted count	504	128	90		151	394	
Favorables - Charlie Baker	Favorable	63%	64%	53%	70%	65%	67%	47%
· averagies · Grianne Baile.	Unfavorable	14%	15%	18%	9%	12%	12%	20%
	Heard of / Undecided	22%	19%	28%	18%	22%	20%	31%
	Never heard of	1%	1%	1%	2%	1%	1%	
	Refused	%	0%	0%	1%	0%	%	
	Total	504	117	125	121	141	377	105
Favorables - Marty Walsh	Favorable	65%	59%	65%	63%	72%	68%	
	Unfavorable	10%	11%	7%	11%	10%	8%	
	Heard of / Undecided	22%	22%	28%	21%	19%	22%	22%
	Never heard of	3%	8%	0%	5%	0%	2%	8%
	Refused	%	0%	0%	%	0%	%	0%
	Total	504	117	125	121	141	377	105
Favorables - Boston 2024	Favorable	19%	15%	24%	23%	13%		21%
	Unfavorable	34%	31%	28%	40%	35%	37%	13%
	Heard of / Undecided	19%	22%	17%	17%	20%	18%	25%
	Never heard of	29%	31%	32%	20%	31%	27%	41%
	Refused	%	%	0%	0%	%	%	0%
	Total	504	117	125	121	141	377	105
Favorables - No Boston Olympics	Favorable	34%	34%	28%	37%	35%	35%	22%
	Unfavorable	29%	24%	40%	29%	25%	28%	40%
	Heard of / Undecided	22%	23%	21%	18%	23%	21%	24%
	Never heard of	15%	18%	12%	14%	16%	16%	14%
	Refused	%	0%	0%	1%	0%	%	0%
	Total	504	117	125	121	141	377	105
Favorables - Deval Patrick	Favorable	56%	55%	63%	50%	54%	53%	69%
-avolables - Deval Fallick	Unfavorable	34%	35%	28%	38%	36%	36%	21%
	Heard of / Undecided	9%	7%	9%	8%	10%	10%	5%
	Never heard of	2%	2%	0%	4%	0%	1%	4%
	Refused	%	%	0%	0%	0%	%	0%
	Total	504	117	125	121	141	377	105



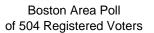
		OVERAL L		INCOME	RANGES			EDUCATI	ON LEVEL	
		Overall	Less than \$25k	\$25-\$75k	\$75- \$150k	More than \$150k	High School or less	Some college, no degree		Advance d degree
UNWEIGHTED COUNT	Unweighted count	504	39	103	167	99	95	98	173	135
Favorables - Charlie Baker	Favorable	63%	48%	64%	67%	64%	69%	69%	60%	58%
	Unfavorable	14%	21%	18%	14%	9%	9%	12%	15%	16%
	Heard of / Undecided	22%	30%	17%	18%	27%	18%	18%	24%	26%
	Never heard of	1%	1%	1%	0%	0%	5%	1%	0%	1%
	Refused	%	0%	1%	0%	0%	0%	0%	1%	0%
	Total	504	41	100	167	88	92	101	180	128
Favorables - Marty Walsh	Favorable	65%	75%	65%	69%	63%	63%	66%	64%	67%
	Unfavorable	10%	4%	12%	10%	13%	9%	12%	10%	8%
	Heard of / Undecided	22%	18%	18%	19%	21%	25%	17%	24%	22%
	Never heard of	3%	3%	5%	2%	3%	3%	5%	1%	3%
	Refused	%	0%	0%	0%	0%	0%	0%	%	0%
	Total	504	41	100	167	88	92	101	180	128
Favorables - Boston 2024	Favorable	19%	15%	17%	19%	20%	22%	23%	16%	17%
	Unfavorable	34%	11%	29%	32%	47%	27%	26%	35%	43%
	Heard of / Undecided	19%	14%	23%	24%	11%	12%	16%	23%	22%
	Never heard of	29%	61%	31%	25%	21%	40%	36%	27%	18%
	Refused	%	0%	0%	0%	1%	0%	0%	0%	1%
	Total	504	41	100	167	88	92	101	180	128
Favorables - No Boston Olympics	Favorable	34%	19%	28%	34%	40%	39%	24%	34%	37%
	Unfavorable	29%	32%	31%	33%	34%	22%	37%	28%	31%
	Heard of / Undecided	22%	21%	26%	21%	12%	14%	19%	29%	19%
	Never heard of	15%	28%	15%	12%	13%	25%	19%	9%	12%
	Refused	%	0%	1%	0%	0%	0%	0%	1%	0%
	Total	504	41	100	167	88	92	101	180	128
Favorables - Deval Patrick	Favorable	56%	63%	55%	52%	52%	53%	45%	57%	64%
	Unfavorable	34%	16%	36%	36%	43%	39%	44%	32%	25%
	Heard of / Undecided	9%	21%	7%	10%	4%	8%	8%	10%	8%
	Never heard of	2%	0%	2%	2%	1%	0%	3%	1%	2%
	Refused	%	0%	0%	%	0%	0%	0%	0%	%
	Total	504	41	100	167	88	92	101	180	128



		OVERAL L	CITY OF	BOSTON	C'BR	RKLINE, IDGE, LLE')	FAV - BAKER	FAV - WALSH	FAV - BOSTON 2024	FAV - NO BOS O'PICS
		Overall	City of Boston	Outside of Boston	Boston core	Outside of core area	Total favorable	Total favorable	Total favorable	Total favorable
UNWEIGHTED COUNT	Unweighted count	504	229		280	224	321	335	89	
Favorables - Charlie Baker	Favorable	63%	56%	66%	56%	68%	100%	71%	73%	68%
	Unfavorable	14%	17%	12%	17%	11%	0%	12%	11%	14%
	Heard of / Undecided	22%	25%	21%	25%	19%	0%	16%	15%	17%
	Never heard of	1%	2%	1%	2%	%	0%	%	1%	2%
	Refused	%	0%	%	0%	%	0%	0%	0%	0%
	Total	504	153	351	217	287	317	327	94	169
Favorables - Marty Walsh	Favorable	65%	63%	66%	66%	64%	73%	100%	70%	70%
	Unfavorable	10%	16%	7%	14%	7%	6%	0%	9%	12%
	Heard of / Undecided	22%	18%	24%	19%	25%	17%	0%	19%	15%
	Never heard of	3%	2%	3%	1%	4%	3%	0%	1%	3%
	Refused	%	%	0%	%	0%	%	0%	0%	%
	Total	504	153	351	217	287	317	327	94	169
Favorables - Boston 2024	Favorable	19%	20%	18%	21%	17%	21%	20%	100%	10%
	Unfavorable	34%	31%	35%	34%	33%	33%	33%	0%	61%
	Heard of / Undecided	19%	18%	19%	18%	20%	17%	19%	0%	6%
	Never heard of	29%	31%	28%	27%	30%	28%	28%	0%	22%
	Refused	%	1%	0%	%	0%	%	%	0%	%
	Total	504	153	351	217	287	317	327	94	169
Favorables - No Boston Olympics	Favorable	34%	38%	32%	39%	30%	36%	36%	17%	100%
	Unfavorable	29%	30%	29%	32%	28%	27%	30%	64%	0%
	Heard of / Undecided	22%	20%	22%	17%	25%	20%	21%	8%	0%
	Never heard of	15%	12%	16%	12%	17%	16%	12%	10%	0%
	Refused	%	0%	%	0%	%	0%	0%	0%	0%
	Total	504	153	351	217	287	317	327	94	169
Favorables - Deval Patrick	Favorable	56%	63%	52%	61%	51%	48%	60%	73%	49%
	Unfavorable	34%	29%	36%	27%	40%	45%	32%	25%	39%
	Heard of / Undecided	9%	6%	10%	9%	8%	5%	6%	3%	9%
	Never heard of	2%	2%	2%	3%	1%	1%	1%	0%	2%
	Refused	%	%	0%	%	0%	0%	%	0%	0%
	Total	504	153	351	217	287	317	327	94	169



		OVERAL		PORT			BAKER H	IANDLING		LSH ING OF
		L		IPICS?	MBTA F	RATING		ИВТА		OW
		Overall	Support	Oppose	Excellent / good	Fair / poor	Approve	Disappro ve	Approve	Disappro ve
UNWEIGHTED COUNT	Unweighted count	504	174		Ŭ	400		144	161	56
Favorables - Charlie Baker	Favorable	63%	63%	64%	68%	61%	79%	37%	67%	
Taveragies Ghanie Zaite.	Unfavorable	14%	14%	15%		14%	5%	35%	10%	
	Heard of / Undecided	22%	21%			24%		26%	21%	
	Never heard of	1%	2%	%		1%		2%	2%	
	Refused	%	1%			0%		0%	0%	
	Total	504	180	259	82	387	300	142	105	41
Favorables - Marty Walsh	Favorable	65%	70%	61%	61%	67%	70%	60%	77%	32%
-	Unfavorable	10%	8%	12%	13%	9%	8%	15%	8%	34%
	Heard of / Undecided	22%	17%	25%	19%	22%	18%	22%	13%	31%
	Never heard of	3%	4%	2%	7%	2%	3%	3%	2%	2%
	Refused	%	0%	%	0%	%	0%	0%	0%	0%
	Total	504	180	259	82	387	300	142	105	41
Favorables - Boston 2024	Favorable	19%	46%	2%	20%	19%	21%	17%	20%	22%
	Unfavorable	34%	4%	60%	22%	37%	32%	35%	30%	30%
	Heard of / Undecided	19%	18%	11%	16%	20%	19%	16%	16%	20%
	Never heard of	29%	31%	27%	42%	24%	28%	32%	33%	28%
	Refused	%	0%	%	1%	%	%	0%	1%	0%
	Total	504	180	259	82	387	300	142	105	41
Favorables - No Boston Olympics	Favorable	34%	17%	51%	24%	37%	35%	33%	44%	22%
	Unfavorable	29%	46%	22%	27%	29%		34%	24%	
	Heard of / Undecided	22%	19%	12%	19%	22%	21%	20%	17%	
	Never heard of	15%	17%	14%	28%	12%	15%	13%	14%	
	Refused	%	1%			0%	, ,	0%	0%	
	Total	504	180		-	387	300	142	105	
Favorables - Deval Patrick	Favorable	56%	68%	45%	57%	56%	44%	76%	59%	72%
	Unfavorable	34%	24%	43%	24%	35%	47%	12%	33%	
	Heard of / Undecided	9%	7%	10%	13%	7%		10%	5%	
	Never heard of	2%	1%	2%	6%	1%		1%	2%	
	Refused	%	0%	%		%		%	%	
	Total	504	180	259	82	387	300	142	105	41






		OVERAL L	OWN	CAR?	PAR	( CAR
		Overall	Yes	No	On the street	Off street
UNWEIGHTED COUNT	Unweighted count	504	415	85	76	336
Favorables - Charlie Baker	Favorable	63%	65%	52%	56%	67%
	Unfavorable	14%	12%	24%	13%	12%
	Heard of / Undecided	22%	22%	22%	31%	20%
	Never heard of	1%	1%	3%	0%	1%
	Refused	%	%	0%	0%	%
	Total	504	419	81	60	354
Favorables - Marty Walsh	Favorable	65%	65%	63%	54%	67%
	Unfavorable	10%	9%	15%	14%	8%
	Heard of / Undecided	22%	23%	19%	21%	24%
	Never heard of	3%	3%	3%	11%	1%
	Refused	%	%	0%	0%	%
	Total	504	419	81	60	354
Favorables - Boston 2024	Favorable	19%	18%	21%	20%	18%
	Unfavorable	34%	35%	27%	37%	34%
	Heard of / Undecided	19%	20%	17%	17%	20%
	Never heard of	29%	27%	34%	27%	27%
	Refused	%	%	1%	0%	%
	Total	504	419	81	60	354
Favorables - No Boston Olympics	Favorable	34%	33%	35%	43%	32%
	Unfavorable	29%	31%	21%	36%	31%
	Heard of / Undecided	22%	21%	23%	8%	23%
	Never heard of	15%	14%	20%	13%	14%
	Refused	%	%	0%	0%	%
	Total	504	419	81	60	354
Favorables - Deval Patrick	Favorable	56%	55%	58%	56%	55%
	Unfavorable	34%	35%	29%	29%	36%
	Heard of / Undecided	9%	9%	8%	13%	8%
	Never heard of	2%	1%	4%	3%	1%
	Refused	%	0%	1%	0%	0%
	Total	504	419	81	60	354



		OVERAL L	PARTY	REGISTR	RATION	GEN	DER		AGE CAT	EGORIES	
		Overall	Democra t	Republic an	Unenroll ed / Other	Male	Female	18 to 29	30 to 44	45 to 59	60+
UNWEIGHTED COUNT	Unweighted count	504	239	36	229	263	241	64	109	184	147
Do you support or oppose the idea of	Support	36%	41%	14%	34%	38%	34%	54%	33%	27%	36%
bringing the Olympic Games to the Boston	Oppose	52%	45%	60%	57%	52%	51%	40%	49%	61%	51%
region in 2024?	Don't Know / Refused	13%	14%	25%	9%	10%	15%	6%	18%	12%	13%
	Total	504	232	42	230	238	266	81	128	139	156
Which do you think is more likely?	will focus our leaders attention on the need to improve our transportation network	46%	49%	28%	47%	49%	44%	60%	50%	38%	43%
	will distract our leaders attention away from the things we need to do to improve our transportation network	45%	45%	59%	43%	42%	48%	37%	39%	53%	48%
	Don't Know / Refused	8%	7%	12%	10%	9%	8%	4%	11%	9%	9%
	Total	504	232	42	230	238	266	81	128	139	156
Which do you think is more likely?	The games will be paid for with private money	29%	32%	9%	29%	25%	32%	36%	26%	25%	31%
	Taxpayer funds will be required to pay for the games	65%	60%	84%	66%	69%	60%	53%	67%	72%	63%
	Don't Know / Refused	7%	8%	7%	6%	5%	8%	11%	7%	4%	7%
	Total	504	232	42	230	238	266	81	128	139	156
Deval Patrick is now working as a global	Approve	42%	50%	27%	37%	44%	41%	49%	50%	37%	38%
ambassador for Boston 2024 Do you	Disapprove	42%	37%	58%	44%	43%	41%	30%	38%	46%	48%
approve or disapprove of him working for this group?	Don't Know/Refused	16%	12%	15%	19%	14%	18%	21%	12%	18%	14%
	Total	504	232	42	230	238	266	81	128	139	156
Overall, how would you rate the condition of	Excellent	1%	1%	0%	2%	2%	%	3%	1%	1%	1%
the MBTA system?	Good	15%	14%	12%	17%	15%	15%	24%	9%	13%	18%
	Fair	42%	44%	37%	40%	40%	43%	41%	46%	42%	38%
	Poor	35%	36%	38%	34%	38%	33%	29%	32%	43%	34%
	Don't Know / Refused	7%	6%	12%	7%	4%	9%	4%	11%	1%	10%
	Total	504	232	42	230	238	266	81	128	139	156





		OVERAL L		AGE AND	GENDER		R <i>A</i>	CE
		Overall	Men age 18-49	Women age 18- 49	Men age 50+	Women age 50+	White / Caucasia n	All others
UNWEIGHTED COUNT	Unweighted count	504	128	90	135	151	394	86
Do you support or oppose the idea of	Support	36%	45%	37%	32%	31%	34%	49%
bringing the Olympic Games to the Boston	Oppose	52%	47%	47%	57%	54%	54%	35%
region in 2024?	Don't Know / Refused	13%	8%	16%	12%	15%	12%	16%
	Total	504	117	125	121	141	377	105
Which do you think is more likely?	will focus our leaders attention on the need to improve our transportation network	46%	57%	48%	42%	39%		60%
	will distract our leaders attention away from the things we need to do to improve our transportation network	45%	34%	45%	50%	51%	47%	35%
	Don't Know / Refused	8%	9%	7%	9%	10%	9%	6%
	Total	504	117	125	121	141	377	105
Which do you think is more likely?	The games will be paid for with private money	29%	24%	32%	26%	31%	28%	36%
	Taxpayer funds will be required to pay for the games	65%	68%	60%	71%	61%	65%	56%
	Don't Know / Refused	7%	8%	8%	3%	8%	7%	8%
	Total	504	117	125	121	141	377	105
Deval Patrick is now working as a global	Approve	42%	49%	48%	39%	35%	42%	48%
ambassador for Boston 2024 Do you approve or disapprove of him working for this	Disapprove	42%	36%	35%	49%	47%	43%	33%
group?	Don't Know/Refused	16%	15%	18%	12%	18%	15%	19%
	Total	504	117	125	121	141	377	105
Overall, how would you rate the condition of	Excellent	1%	3%	0%	1%		1%	
the MBTA system?	Good	15%	13%	16%	18%	15%	16%	
	Fair	42%	43%	45%	38%	40%	42%	41%
	Poor	35%	35%	30%	41%	35%	36%	32%
	Don't Know / Refused	7%	6%	9%	2%	10%	6%	9%
	Total	504	117	125	121	141	377	105



		OVERAL L		INCOME	RANGES			EDUCATION	ON LEVEL	-
		Overall	Less than \$25k	\$25-\$75k	\$75- \$150k	More than \$150k	High School or less	Some college, no degree		Advance d degree
UNWEIGHTED COUNT	Unweighted count	504	39		167	99	95	98		
Do you support or oppose the idea of	Support	36%	54%	37%	29%	41%	39%	46%	32%	30%
bringing the Olympic Games to the Boston	Oppose	52%	34%	49%	56%	52%	50%	48%	53%	52%
region in 2024?	Don't Know / Refused	13%	12%	14%	15%	7%	11%	6%	14%	18%
	Total	504	41	100	167	88	92	101	180	128
Which do you think is more likely?	will focus our leaders attention on the need to improve our transportation network	46%	79%	48%	45%	46%	39%	54%	50%	41%
	will distract our leaders attention away from the things we need to do to improve our transportation network	45%	20%	49%	50%	41%	49%	34%	47%	49%
	Don't Know / Refused	8%	1%	4%	5%	13%	12%	12%	4%	10%
	Total	504	41	100	167	88	92	101	180	128
Which do you think is more likely?	The games will be paid for with private money	29%	33%	32%	26%	25%	41%	30%	28%	20%
	Taxpayer funds will be required to pay for the games	65%	55%	62%	69%	71%	52%	61%	66%	74%
	Don't Know / Refused	7%	12%	6%	6%	3%	7%	9%	6%	6%
	Total	504	41	100	167	88		101	180	
Deval Patrick is now working as a global	Approve	42%	31%		43%	46%	32%	41%	49%	
ambassador for Boston 2024 Do you	Disapprove	42%	40%	43%	44%	45%	54%	42%	35%	43%
approve or disapprove of him working for this group?	Don't Know/Refused	16%	29%	16%	13%	9%	14%	17%	16%	16%
group.	Total	504	41	100	167	88	92	101	180	128
Overall, how would you rate the condition of	Excellent	1%	3%	1%	2%	1%	3%	1%	1%	0%
e MBTA system?	Good	15%	29%		16%	13%	15%	17%	17%	12%
	Fair	42%	37%	39%	41%	41%	35%	45%	43%	41%
	Poor	35%	24%	31%	37%	40%	38%	29%		
	Don't Know / Refused	7%	8%	12%	5%	5%	8%	8%	7%	
	Total	504	41	100	167	88	92	101	180	128




		OVERAL L	CITY OF	BOSTON	(BOS, B C'BR S'VII	- ,	FAV - BAKER	FAV - WALSH	FAV - BOSTON 2024	FAV - NO BOS O'PICS
		Overall	City of Boston	Outside of Boston	Boston core	Outside of core area	Total favorable	Total favorable	Total favorable	Total favorable
UNWEIGHTED COUNT	Unweighted count	504	229	275	280	224	321	335	89	193
Do you support or oppose the idea of	Support	36%	41%	33%	41%	31%	35%	39%	88%	18%
bringing the Olympic Games to the Boston	Oppose	52%	47%	53%	48%	54%	52%	48%	6%	79%
region in 2024?	Don't Know / Refused	13%	12%	13%	10%	15%	12%	13%	5%	3%
	Total	504	153	351	217	287	317	327	94	169
Which do you think is more likely?	will focus our leaders attention on the need to improve our transportation network	46%	48%	46%	47%	46%	47%	50%	81%	30%
	will distract our leaders attention away from the things we need to do to improve our transportation network	45%	43%	46%	44%	47%	45%	44%	14%	60%
	Don't Know / Refused	8%	10%	8%	10%	7%	9%	6%	6%	10%
	Total	504	153	351	217	287	317	327	94	169
Which do you think is more likely?	The games will be paid for with private money	29%	30%	28%	28%	29%	28%	31%	46%	23%
	Taxpayer funds will be required to pay for the games	65%	62%	66%	64%	65%	66%	63%	42%	76%
	Don't Know / Refused	7%	8%	6%	8%	6%	6%	7%	12%	
	Total	504	153		217	287	317	327	94	
Deval Patrick is now working as a global	Approve	42%	46%		44%	41%	40%	45%	76%	
ambassador for Boston 2024 Do you approve or disapprove of him working for this	Disapprove	42%	41%		39%	44%	47%	40%		
group?	Don't Know/Refused	16%	14%		16%	15%	13%	15%	12%	12%
	Total	504	153		217	287	317	327	94	
Overall, how would you rate the condition of	Excellent	1%	2%		2%	1%	1%	%	1%	
the MBTA system?	Good	15%	13%	16%	14%	16%	17%	15%	16%	
	Fair	42%	40%	43%	42%	42%	42%	43%	49%	
	Poor	35%	40%	33%	38%	33%	32%	36%	30%	
	Don't Know / Refused	7%	5%	7%	5%	8%	8%	6%	3%	
	Total	504	153	351	217	287	317	327	94	169



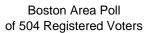
Field Dates: March 16-18, 2015	

		OVERAL L	BOS	PORT TON PICS?	MBTA F	RATING		IANDLING MBTA	WAI HANDL SNO	ING OF
		Overall	Support	Oppose	Excellent / good	Fair / poor	Approve	Disappro ve	Approve	Disappro ve
UNWEIGHTED COUNT	Unweighted count	504	174	270	76	400	302	144	161	56
Do you support or oppose the idea of	Support	36%	100%	0%	46%	35%	35%	36%	45%	36%
bringing the Olympic Games to the Boston	Oppose	52%	0%	100%	50%	52%	53%	53%	43%	56%
region in 2024?	Don't Know / Refused	13%	0%	0%	4%	13%	12%	11%	12%	8%
	Total	504	180	259	82	387	300	142	105	41
Which do you think is more likely?	will focus our leaders attention on the need to improve our transportation network	46%	81%	20%	58%	45%	48%	46%	51%	43%
	will distract our leaders attention away from the things we need to do to improve our transportation network	45%	10%	74%	36%	47%	44%	50%	40%	51%
	Don't Know / Refused	8%	9%	6%	6%	8%	8%	4%	9%	6%
	Total	504	180	259	82	387	300	142	105	41
Which do you think is more likely?	The games will be paid for with private money	29%	50%	15%	36%	28%	31%	29%	33%	20%
	Taxpayer funds will be required to pay for the games	65%	38%	83%	49%	67%	64%	65%	59%	69%
	Don't Know / Refused	7%	12%	2%	15%	5%	5%	6%	8%	11%
	Total	504	180	259	82	387	300	142	105	41
Deval Patrick is now working as a global	Approve	42%	74%	21%	47%	43%	42%	41%	45%	47%
ambassador for Boston 2024 Do you	Disapprove	42%	12%	66%	32%	43%	45%	38%	41%	41%
approve or disapprove of him working for this group?	Don't Know/Refused	16%	14%	13%	21%	14%	13%	21%	14%	12%
group:	Total	504	180	259	82	387	300	142	105	41
Overall, how would you rate the condition of	Excellent	1%	1%	2%	7%	0%	1%	1%	2%	3%
the MBTA system?	Good	15%	20%	14%	93%	0%	15%	16%	13%	13%
	Fair	42%	48%	36%	0%	54%	44%	40%	39%	36%
	Poor	35%	28%	41%	0%	46%	33%	40%	41%	39%
	Don't Know / Refused	7%	3%	7%	0%	0%	7%	4%	5%	8%
	Total	504	180	259	82	387	300	142	105	41



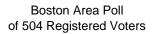


		OVERAL L	OWN	CAR?	PARK	CAR
		Overall	Yes	No	On the street	Off street
UNWEIGHTED COUNT	Unweighted count	504	415	85	76	336
Do you support or oppose the idea of	Support	36%	34%	44%	40%	34%
bringing the Olympic Games to the Boston	Oppose	52%	52%	46%	50%	53%
region in 2024?	Don't Know / Refused	13%	13%	11%	9%	14%
	Total	504	419	81	60	354
Which do you think is more likely?	will focus our leaders attention on the need to improve our transportation network	46%	45%	55%	45%	44%
	will distract our leaders attention away from the things we need to do to improve our transportation network	45%	48%	33%	45%	48%
	Don't Know / Refused	8%	8%	12%	11%	7%
	Total	504	419	81	60	354
Which do you think is more likely?	The games will be paid for with private money	29%	26%	44%	23%	26%
	Taxpayer funds will be required to pay for the games	65%	68%	47%	69%	68%
	Don't Know / Refused	7%	6%	8%	8%	6%
	Total	504	419	81	60	354
Deval Patrick is now working as a global	Approve	42%	41%	47%	34%	43%
ambassador for Boston 2024 Do you	Disapprove	42%	42%	40%	42%	43%
approve or disapprove of him working for this group?	Don't Know/Refused	16%	16%	13%	25%	14%
group:	Total	504	419	81	60	354
Overall, how would you rate the condition of	Excellent	1%	1%	3%	4%	0%
the MBTA system?	Good	15%	13%	26%	8%	14%
	Fair	42%	42%	42%	41%	41%
	Poor	35%	37%	28%	38%	36%
	Don't Know / Refused	7%	8%	2%	9%	8%
	Total	504	419	81	60	354






			Ī					Ī			
		OVERAL	DADTV	' REGISTR	ATION	GEN	DED		ACE CAT	EGORIES	
			FARIT	REGISTA		GEN	DEN		AGE CAT	EGORIES	
		Overall	Democra t	Republic an	Unenroll ed / Other	Male	Female	18 to 29	30 to 44	45 to 59	60+
UNWEIGHTED COUNT	Unweighted count	504	239	36	229	263	241	64			147
Do you approve or disapprove of the way	Approve	60%	47%	81%	69%	63%	57%	55%	55%	64%	62%
Governor Charlie Baker's is handling the	Disapprove	28%	41%	10%	19%	25%	31%	32%	34%	25%	24%
situation with the MBTA during the recent snow storms?	Don't Know / Refused	12%	12%	9%	12%	12%	12%	14%	10%	11%	14%
SHOW Storms!	Total	504	232	42	230	238	266	81	128	139	156
How much of a priority do you think	Major priority	86%	88%	75%	85%	85%	86%	91%	84%	83%	86%
hould be for the Baker administration going	Minor priority	11%	10%	22%	10%	12%	10%	5%	11%	14%	11%
	Not a priority	2%	1%	3%	3%	1%	3%	4%	2%	1%	1%
ioiwaiu:	Don't Know / Refused	1%	1%	0%	2%	1%	2%	0%	2%	1%	2%
	Total	504	232	42	230	238	266	81	128	139	156
Who would you say is most responsible for	Governor Charlie Baker	3%	5%	0%	2%	2%	4%	7%	1%	3%	2%
the troubles with the MBTA this winter?	MBTA General Manager Beverly Scott	22%	17%	43%	23%	18%	25%	27%	23%	15%	24%
	Boston Mayor Marty Walsh	3%	3%	6%	2%	2%	3%	3%	4%	2%	1%
	The Massachusetts State Legislature	30%	33%	14%	31%	32%	28%	28%	27%	37%	28%
	Previous Massachusetts governors	23%	21%	24%	25%	26%	21%	15%	28%	24%	22%
	Someone else (not read)	10%	11%	10%	8%	10%	10%	8%	8%	9%	12%
	Don't know / Refused	10%	11%	3%	9%	10%	9%	10%	8%	9%	11%
	Total	504	232	42	230	238	266	81	128	139	156






		OVERAL L		AGE AND	GENDER		RA	(CE
		Overall	Men age 18-49	Women age 18- 49	Men age 50+	Women age 50+	White / Caucasia n	All others
UNWEIGHTED COUNT	Unweighted count	504	128	90	135	151	394	86
Do you approve or disapprove of the way	Approve	60%	61%	51%	65%	61%	64%	41%
Governor Charlie Baker's is handling the	Disapprove	28%	27%	34%	22%	29%	23%	50%
situation with the MBTA during the recent snow storms?	Don't Know / Refused	12%	11%	14%	13%	10%	13%	9%
SHOW Storms:	Total	504	117	125	121	141	377	105
How much of a priority do you think	Major priority	86%	87%	86%	84%	85%	85%	85%
addressing the problems with the MBTA should be for the Baker administration going forward?	Minor priority	11%	10%	9%	15%	11%	11%	11%
	Not a priority	2%	1%	4%	1%	2%	2%	4%
ioi wai u :	Don't Know / Refused	1%	2%	1%	1%	2%	2%	1%
	Total	504	117	125	121	141	377	105
Who would you say is most responsible for	Governor Charlie Baker	3%	4%	4%	1%	4%	2%	7%
the troubles with the MBTA this winter?	MBTA General Manager Beverly Scott	22%	19%	28%	17%	23%	23%	15%
	Boston Mayor Marty Walsh	3%	3%	4%	2%	2%	1%	8%
	The Massachusetts State Legislature	30%	26%	28%	38%	29%	33%	22%
	Previous Massachusetts governors	23%	29%	19%	22%	22%	23%	20%
	Someone else (not read)	10%	10%	9%	9%	10%	10%	11%
	Don't know / Refused	10%	9%	8%	11%	10%	8%	16%
	Total	504	117	125	121	141	377	105






		OVERAL L		INCOME	RANGES			EDUCATION	ON LEVEL	-
		Overall	Less than \$25k	\$25-\$75k	\$75- \$150k	More than \$150k	High School or less	Some college, no degree	U	Advance d degree
UNWEIGHTED COUNT	Unweighted count	504	39	103	167	99	95	98	173	135
Do you approve or disapprove of the way	Approve	60%	61%	54%	69%	57%	69%	68%	59%	48%
Governor Charlie Baker's is handling the	Disapprove	28%	33%	35%	24%	27%	18%	23%	29%	39%
situation with the MBTA during the recent snow storms?	Don't Know / Refused	12%	6%	11%	7%	16%	13%	9%	11%	13%
SHOW Stofffis:	Total	504	41	100	167	88	92	101	180	128
How much of a priority do you think addressing the problems with the MBTA	Major priority	86%	87%	84%	85%	90%	81%	76%	87%	95%
	Minor priority	11%	9%	12%	13%	9%	14%	18%	11%	4%
should be for the Baker administration going forward?	Not a priority	2%	1%	4%	1%	0%	4%	3%	2%	0%
ioi wai u :	Don't Know / Refused	1%	3%	%	1%	2%	1%	3%	1%	2%
	Total	504	41	100	167	88	92	101	180	128
Who would you say is most responsible for	Governor Charlie Baker	3%	3%	7%	3%	3%	3%	2%	4%	3%
the troubles with the MBTA this winter?	MBTA General Manager Beverly Scott	22%	31%	27%	21%	15%	28%	31%	21%	12%
	Boston Mayor Marty Walsh	3%	3%	4%	2%	0%	2%	7%	2%	0%
	The Massachusetts State Legislature	30%	22%	20%	31%	43%	22%	19%	33%	41%
	Previous Massachusetts governors	23%	9%	22%	27%	26%	20%	21%	23%	26%
	Someone else (not read)	10%	16%	10%	9%	9%	10%	9%	12%	7%
	Don't know / Refused	10%	15%	10%	7%	4%	15%	11%	6%	10%
	Total	504	41	100	167	88	92	101	180	128



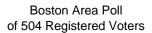


		OVERAL L	CITY OF	BOSTON	(BOS, B C'BRI S'VII	DGE,	FAV - BAKER	FAV - WALSH	FAV - BOSTON 2024	FAV - NO BOS O'PICS
		Overall	City of Boston	Outside of Boston	Boston core	Outside of core area	Total favorable	Total favorable	Total favorable	Total favorable
UNWEIGHTED COUNT	Unweighted count	504	229	275	280	224	321	335	89	193
Do you approve or disapprove of the way	Approve	60%	48%	65%	48%	68%	74%	65%	66%	62%
Governor Charlie Baker's is handling the	Disapprove	28%	40%	23%	42%	18%	17%	26%	25%	28%
situation with the MBTA during the recent snow storms?	Don't Know / Refused	12%	12%	12%	10%	14%	9%	9%	9%	10%
SHOW Storms:	Total	504	153	351	217	287	317	327	94	169
How much of a priority do you think	Major priority	86%	85%	86%	87%	85%	85%	89%	85%	89%
addressing the problems with the MBTA	Minor priority	11%	10%	11%	9%	12%	12%	9%	13%	9%
should be for the Baker administration going forward?	Not a priority	2%	3%	1%	3%	1%	1%	%	1%	0%
ioiwaia:	Don't Know / Refused	1%	1%	1%	1%	2%	2%	2%	0%	1%
	Total	504	153	351	217	287	317	327	94	169
Who would you say is most responsible for	Governor Charlie Baker	3%	5%	2%	4%	3%	1%	2%	1%	3%
the troubles with the MBTA this winter?	MBTA General Manager Beverly Scott	22%	16%	24%	13%	28%	27%	23%	25%	25%
	Boston Mayor Marty Walsh	3%	4%	2%	3%	2%	2%	1%	2%	%
	The Massachusetts State Legislature	30%	30%	30%	34%	27%	25%	33%	33%	30%
	Previous Massachusetts governors	23%	23%	23%	25%	22%	27%	23%	18%	29%
	Someone else (not read)	10%	11%	9%	11%	9%	11%	11%	14%	8%
	Don't know / Refused	10%	11%	9%	10%	9%	7%	7%	8%	5%
	Total	504	153	351	217	287	317	327	94	169






		OVERAL L	SUPF BOS OLYM	TON	МВТА Г	RATING		IANDLING MBTA	HANDL	LSH ING OF OW
		Overall	Support	Oppose	Excellent / good	Fair / poor	Approve	Disappro ve	Approve	Disappro ve
UNWEIGHTED COUNT	Unweighted count	504	174	270	76	400	302	144	161	56
Do you approve or disapprove of the way	Approve	60%	59%	61%	59%	60%	100%	0%	60%	22%
Governor Charlie Baker's is handling the	Disapprove	28%	29%	29%	29%	29%	0%	100%	29%	71%
situation with the MBTA during the recent snow storms?	Don't Know / Refused	12%	12%	10%	12%	11%	0%	0%	11%	7%
SHOW Storms!	Total	504	180	259	82	387	300	142	105	41
How much of a priority do you think	Major priority	86%	86%	85%	80%	88%	84%	89%	85%	84%
addressing the problems with the MBTA	Minor priority	11%	12%	12%	17%	9%	13%	8%	11%	10%
should be for the Baker administration going forward?	Not a priority	2%	1%	2%	2%	1%	1%	3%	2%	6%
loi wai d :	Don't Know / Refused	1%	1%	1%	2%	1%	2%	0%	2%	0%
	Total	504	180	259	82	387	300	142	105	41
Who would you say is most responsible for	Governor Charlie Baker	3%	3%	4%	2%	4%	2%	7%	3%	7%
the troubles with the MBTA this winter?	MBTA General Manager Beverly Scott	22%	23%	22%	12%	24%	29%	10%	20%	7%
	Boston Mayor Marty Walsh	3%	2%	3%	5%	2%	2%	4%	0%	12%
	The Massachusetts State Legislature	30%	29%	33%	28%	32%	25%	44%	30%	28%
	Previous Massachusetts governors	23%	17%	26%	23%	24%	28%	17%	26%	19%
	Someone else (not read)	10%	13%	7%	14%	8%	6%	10%	10%	14%
	Don't know / Refused	10%	12%	7%	16%	6%	9%	7%	11%	12%
	Total	504	180	259	82	387	300	142	105	41





		OVERAL L	OWN	CAR?	PAR	( CAR
		Overall	Yes	No	On the	Off street
UNWEIGHTED COUNT	Unweighted count	504	415	85	76	336
Do you approve or disapprove of the way	Approve	60%	60%	60%	47%	62%
Governor Charlie Baker's is handling the	Disapprove	28%	27%	34%	37%	26%
situation with the MBTA during the recent	Don't Know / Refused	12%	13%	5%	17%	13%
snow storms?	Total	504	419	81	60	354
How much of a priority do you think	Major priority	86%	87%	78%	82%	89%
addressing the problems with the MBTA	Minor priority	11%	10%	17%	11%	10%
should be for the Baker administration going forward?	Not a priority	2%	1%	3%	8%	%
ioiwaiu?	Don't Know / Refused	1%	1%	3%	0%	1%
	Total	504	419	81	60	354
Who would you say is most responsible for	Governor Charlie Baker	3%	3%	4%	2%	3%
the troubles with the MBTA this winter?	MBTA General Manager Beverly Scott	22%	22%	19%	15%	23%
	Boston Mayor Marty Walsh	3%	2%	6%	2%	2%
	The Massachusetts State Legislature	30%	32%	21%	37%	32%
	Previous Massachusetts governors	23%	22%	24%	23%	23%
	Someone else (not read)	10%	10%	8%	12%	9%
	Don't know / Refused	10%	8%	18%	8%	8%
	Total	504	419	81	60	354






		0/504									
		OVERAL	DADTV	' REGISTR	ATION	GEN	DED		AGE CAT	EGORIES	
			TAKIT	REGIOTIV	ATION	OLIV	DEIX		AGE OAT	LOOKILO	
			Democra	Republic	Unenroll ed /						
		Overall	t	an	Other	Male	Female	18 to 29	30 to 44	45 to 59	60+
UNWEIGHTED COUNT	Unweighted count	504	239	36	229	263	241	64	109	184	147
Do you approve or disapprove of Boston	Approve	69%	65%	79%	72%	64%	73%	56%	77%	68%	70%
	Disapprove	27%	29%	21%	24%	31%	23%	36%	23%	28%	22%
	Don't Know/Refused	5%	6%	0%	4%	5%	5%	8%	0%	5%	9%
	Total	153	89	9	55	71	81	32	46	37	38
How well would you say the City of Boston did	Excellent	9%	9%	9%	8%	12%	6%	7%	13%	6%	7%
at clearing snow off public streets?	Good	32%	31%	39%	32%	27%	37%	22%	38%	32%	33%
	Fair	33%	34%	40%	32%	28%	38%	36%	29%	31%	39%
	Poor	25%	25%	12%	27%	32%	19%	33%	18%	31%	20%
	Don't Know/Refused	1%	1%	0%	1%	2%	0%	2%	2%	0%	0%
	Total	153	89	9	55	71	81	32	46	37	38
If a Boston resident digs their car out of the		70%	75%	46%	66%	61%	78%	72%	74%	67%	66%
snow on a public street, should they be able to	No they should not	26%	22%	54%	26%	36%	17%	24%	24%	27%	28%
ut something in the space to save it for their	Don't Know/Refused	4%	3%	0%	8%	3%	6%	4%	1%	7%	6%
own use, or not?	Total	153	89	9	55	71	81	32	46	37	38




## Boston Area Poll of 504 Registered Voters

		OVERAL L		AGE AND	GENDER		RACE		
		Overall	Men age 18-49	Women age 18- 49	Men age 50+	Women age 50+	White / Caucasia n	All others	
UNWEIGHTED COUNT	Unweighted count	504	128	90	135	151	394	86	
Do you approve or disapprove of Boston	Approve	69%	60%	74%	70%	71%	77%	58%	
Mayor Marty Walsh's handling of the recent	Disapprove	27%	34%	23%	26%	23%	17%	38%	
snow storms?	Don't Know/Refused	5%	6%	4%	4%	6%	6%	4%	
	Total	153	42	46	29	35	81	65	
How well would you say the City of Boston did	Excellent	9%	15%	7%	7%	5%	8%	10%	
at clearing snow off public streets?	Good	32%	22%	40%	33%	33%	44%	18%	
	Fair	33%	26%	32%	30%	46%	31%	36%	
	Poor	25%	33%	21%	30%	16%	16%	34%	
	Don't Know/Refused	1%	4%	0%	0%	0%	1%	1%	
	Total	153	42	46	29	35	81	65	
If a Boston resident digs their car out of the	Yes they should	70%	60%	85%	63%	68%	63%	77%	
snow on a public street, should they be able to	No they should not	26%	38%	10%	33%	26%	29%	22%	
put something in the space to save it for their	Don't Know/Refused	4%	2%	6%	4%	6%	7%	1%	
own use, or not?	Total	153	42	46	29	35	81	65	






		OVERAL L		INCOME	RANGES			EDUCATI	ON LEVEL	
		Overall	Less than \$25k	\$25-\$75k	\$75- \$150k	More than \$150k	High School or less	Some college, no degree	College graduate (BA/BS)	Advance d degree
UNWEIGHTED COUNT	Unweighted count	504	39	103	167	99	95	98	173	135
Do you approve or disapprove of Boston	Approve	69%	63%	63%	76%	71%	74%	72%	63%	70%
Mayor Marty Walsh's handling of the recent	Disapprove	27%	37%	32%	22%	22%	22%	25%	32%	24%
now storms?	Don't Know/Refused	5%	0%	5%	2%	7%	4%	4%	5%	6%
	Total	153	13	41	47	28	30	30	55	36
How well would you say the City of Boston did	Excellent	9%	16%	7%	4%	10%	17%	14%	2%	8%
at clearing snow off public streets?	Good	32%	24%	31%	41%	33%	24%	42%	23%	45%
	Fair	33%	23%	43%	23%	38%	31%	21%	45%	29%
	Poor	25%	37%	19%	30%	17%	28%	23%	30%	14%
	Don't Know/Refused	1%	0%	0%	2%	2%	0%	0%	0%	4%
	Total	153	13	41	47	28	30	30	55	36
If a Boston resident digs their car out of the		70%	81%	78%	66%	53%	71%	77%	75%	56%
snow on a public street, should they be able to	No they should not	26%	19%	18%	30%	38%	26%	23%	20%	35%
ut something in the space to save it for their	Don't Know/Refused	4%	0%	3%	4%	8%	3%	0%	5%	9%
own use, or not?	Total	153	13	41	47	28	30	30	55	36





		OVERAL L	CITY OF	BOSTON	(BOS, BI C'BRI S'VIL	DGE,	FAV - BAKER	FAV - WALSH	FAV - BOSTON 2024	FAV - NO BOS O'PICS
		Overall	City of Boston	Outside of Boston	Boston core	Outside of core area	Total favorable	Total favorable	Total favorable	Total favorable
UNWEIGHTED COUNT	Unweighted count	504	229	275	280	224	321	335	89	193
	Approve	69%	69%	0%	69%	0%	82%	84%	70%	79%
Mayor Marty Walsh's handling of the recent	Disapprove	27%	27%	0%	27%	0%	16%	14%	30%	15%
now storms?	Don't Know/Refused	5%	5%	0%	5%	0%	3%	3%	0%	6%
	Total	153	153	0	153	0	85	96	30	59
How well would you say the City of Boston did	Excellent	9%	9%	0%	9%	0%	11%	9%	19%	9%
at clearing snow off public streets?	Good	32%	32%	0%	32%	0%	41%	44%	21%	40%
	Fair	33%	33%	0%	33%	0%	31%	30%	38%	32%
	Poor	25%	25%	0%	25%	0%	16%	15%	22%	16%
	Don't Know/Refused	1%	1%	0%	1%	0%	1%	2%	0%	3%
	Total	153	153	0	153	0	85	96	30	59
If a Boston resident digs their car out of the		70%	70%	0%	70%	0%	70%	73%	89%	67%
snow on a public street, should they be able to	No they should not	26%	26%	0%	26%	0%	28%	22%	11%	26%
ut something in the space to save it for their	Don't Know/Refused	4%	4%	0%	4%	0%	2%	5%	0%	6%
own use, or not?	Total	153	153	0	153	0	85	96	30	59






		OVERAL L	SUPF BOS OLYM	TON	МВТА Б	RATING		BAKER HANDLING OF MBTA				LSH .ING OF OW
		Overall	Support	Oppose	Excellent / good	Fair / poor	Approve	Disappro ve	Approve	Disappro ve		
UNWEIGHTED COUNT	Unweighted count	504	174	270	76	400	302	144	161	56		
Do you approve or disapprove of Boston	Approve	69%	74%	63%	71%	69%	86%	49%	100%	0%		
Mayor Marty Walsh's handling of the recent	Disapprove	27%	23%	32%	29%	25%	12%	47%	0%	100%		
snow storms?	Don't Know/Refused	5%	3%	5%	0%	6%	2%	3%	0%	0%		
	Total	153	63	72	23	121	74	61	105	41		
How well would you say the City of Boston did	Excellent	9%	14%	6%	23%	6%	14%	4%	12%	2%		
at clearing snow off public streets?	Good	32%	29%	32%	37%	32%	40%	23%	46%	1%		
	Fair	33%	35%	32%	14%	37%	28%	39%	35%	24%		
	Poor	25%	21%	30%	26%	23%	17%	34%	6%	73%		
	Don't Know/Refused	1%	2%	1%	0%	1%	1%	0%	1%	0%		
	Total	153	63	72	23	121	74	61	105	41		
If a Boston resident digs their car out of the snow on a public street, should they be able to put something in the space to save it for their own use, or not?		70%	75%	66%	73%	68%	73%	67%	72%	69%		
	No they should not	26%	24%	26%	23%	27%	26%	28%	24%	29%		
	Don't Know/Refused	4%	1%	8%	5%	5%	1%	6%	3%	1%		
	Total	153	63	72	23	121	74	61	105	41		



## Boston Area Poll of 504 Registered Voters

		OVERAL L	OWN	OWN CAR?		( CAR
		Overall	Yes	No	On the street	Off street
UNWEIGHTED COUNT	Unweighted count	504	415	85	76	336
Do you approve or disapprove of Boston Mayor Marty Walsh's handling of the recent snow storms?	Approve	69%	69%	68%	74%	66%
	Disapprove	27%	26%	27%	20%	29%
	Don't Know/Refused	5%	5%	4%	6%	5%
	Total	153	114	37	37	76
How well would you say the City of Boston did	Excellent	9%	6%	14%	12%	2%
at clearing snow off public streets?	Good	32%	34%	28%	28%	37%
	Fair	33%	36%	26%	39%	35%
	Poor	25%	23%	32%	20%	24%
	Don't Know/Refused	1%	1%	0%	0%	2%
	Total	153	114	37	37	76
If a Boston resident digs their car out of the		70%	71%	67%	79%	67%
snow on a public street, should they be able to	No they should not	26%	24%	31%	15%	28%
put something in the space to save it for their own use, or not?	Don't Know/Refused	4%	5%	2%	5%	5%
own use, or not!	Total	153	114	37	37	76

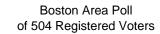




Field Dates: March 16-18, 2015


AGE CATEGORIES

		OVERAL									
		L	PARTY	REGISTF	RATION	GEN	DER		AGE CAT	EGORIES	
		O II	Democra	Republic	Unenroll ed /	Mala	Famala	40.45.00	00.15.44	45.45.50	00.
UNWEIGHTED COUNT	Il Invesighted count	Overall	t 239	an 36	Other 229	Male 263	Female 241	18 to 29 64	30 to 44 109	45 to 59 184	60+ 147
	Unweighted count	504			_						
news about the trial of admitted marathon bomber Dzokhar Tsarnaev?	Very closely	23%	24%		21%	25%	20%	16%			28%
	Somewhat closely	54%	48%		57%	49%	57%	55%		54%	48%
	Not too closely	17%	20%			17%	17%	19%		15%	15%
	Not at all closely	7%	8%			8%	5%	10%			9%
	Don't Know/Refused	0%	0%		0%	0%	0%	0%		0%	0%
	Total	504	232		230	238	266	81	128		156
the death penalty, or sentenced to life in	Death penalty	38%	32%		41%	48%	29%	32%		35%	39%
	Life in prison	49%	55%	33%	46%	38%	59%	55%	45%	49%	49%
prison without the possibility of parole?	Neither/depends	7%	6%	7%	8%	9%	5%	5%	7%	7%	7%
	Don't Know/Refused	6%	7%	6%	5%	6%	7%	7%	5%	9%	4%
	Total	504	232	42	230	238	266	81	128	139	156
Do you have your own car, or not?	Yes, have a car	83%	83%	86%	83%	81%	85%	84%	83%	85%	81%
	No, do not have a car	16%	17%	12%	16%	18%	15%	15%	17%	13%	19%
	Don't Know/Refused	1%	0%	2%	1%	1%	%	1%	1%	1%	0%
	Total	504	232	42	230	238	266	81	128	139	156
Do you typically park your car	On the street	14%	17%	9%	13%	17%	12%	24%	21%	12%	6%
	In a parking lot or garage	23%	24%	35%	19%	26%	20%	11%	16%	30%	29%
	In a driveway	60%	57%	50%	65%	56%	64%	63%	60%	57%	62%
	Somewhere else	2%	1%	6%	1%	1%	2%	0%	2%	1%	2%
	Don't Know/Refused	1%	1%	0%	2%	1%	1%	2%	2%	0%	1%
	Total	419	192	36	191	193	226	68	106	118	126






		I	1				ſ	
		OVERAL						
		L		AGE AND	GENDER		RA	CE
				Women			White /	
			Men age	age 18-	Men age	Women	Caucasia	
	I	Overall	18-49	49	50+	age 50+	n	All others
UNWEIGHTED COUNT	Unweighted count	504	128	90	135	151	394	86
How closely, if at all, have you been following	Very closely	23%	23%	14%	28%	26%	24%	
news about the trial of admitted marathon bomber Dzokhar Tsarnaev?	Somewhat closely	54%	48%	62%	50%	53%	57%	42%
bomber bzoknar i samaev?	Not too closely	17%	19%	21%	15%	14%	14%	26%
	Not at all closely	7%	10%	3%	7%	7%	5%	13%
	Don't Know/Refused	0%	0%	0%	0%	0%	0%	0%
	Total	504	117	125	121	141	377	105
Do you think [Tsarnaev] should be given	Death penalty	38%	45%	33%	51%	25%	41%	25%
the death penalty, or sentenced to life in	Life in prison	49%	38%	55%	38%	62%	46%	64%
prison without the possibility of parole?	Neither/depends	7%	12%	4%	6%	7%	6%	7%
	Don't Know/Refused	6%	5%	7%	6%	6%	7%	4%
	Total	504	117	125	121	141	377	105
Do you have your own car, or not?	Yes, have a car	83%	76%	92%	86%	79%	88%	65%
	No, do not have a car	16%	22%	8%	14%	20%	12%	34%
	Don't Know/Refused	1%	2%	0%	0%	1%	1%	1%
	Total	504	117	125	121	141	377	105
Do you typically park your car	On the street	14%	23%	17%	11%	7%	11%	29%
	In a parking lot or garage	23%	18%	15%	32%	26%	24%	22%
	In a driveway	60%	57%	65%	55%	63%	63%	46%
	Somewhere else	2%	1%	2%	1%	2%	2%	2%
	Don't Know/Refused	1%	1%	2%	0%	1%	1%	0%
	Total	419	89	115	104	111	331	68






		OVERAL L		INCOME	RANGES			EDUCATI	ON LEVEL	
		Overall	Less than \$25k	\$25-\$75k	\$75- \$150k	More than \$150k	High School or less	_	College graduate (BA/BS)	Advance
UNWEIGHTED COUNT	Unweighted count	504	\$25K 39		\$150K	\$150K		degree 98	,	d degree 135
How closely, if at all, have you been following	Very closely	23%	13%	34%	22%	25%		29%	17%	25%
news about the trial of admitted marathon	Somewhat closely	54%	62%	41%	60%	54%	52%	52%		55%
bomber Dzokhar Tsarnaev?	Not too closely	17%	7%	17%	15%	16%				
	Not at all closely	7%	19%	7%	4%	5%	10%	8%	8%	2%
	Don't Know/Refused	0%	0%	0%	0%	0%	0%	0%	0%	0%
	Total	504	41	100	167	88	92	101	180	128
Do you think [Tsarnaev] should be given	Death penalty	38%	31%	30%	41%	36%	52%	43%	40%	20%
the death penalty, or sentenced to life in	Life in prison	49%	50%	60%	50%	50%	38%	45%	46%	65%
prison without the possibility of parole?	Neither/depends	7%	9%	7%	4%	7%	3%	7%	6%	11%
	Don't Know/Refused	6%	10%	3%	4%	7%	7%	4%	8%	5%
	Total	504	41	100	167	88	92	101	180	128
Do you have your own car, or not?	Yes, have a car	83%	63%	76%	92%	94%	76%	76%	87%	89%
	No, do not have a car	16%	37%	23%	8%	6%	23%	22%	13%	11%
	Don't Know/Refused	1%	0%	1%	0%	0%	1%	2%	0%	0%
	Total	504	41	100	167	88	92	101	180	128
Do you typically park your car	On the street	14%	13%	15%	15%	17%	18%	13%	15%	11%
	In a parking lot or garage	23%	24%	19%	16%	32%	18%	22%	24%	25%
	In a driveway	60%	63%	57%	69%	49%	60%	65%	57%	61%
	Somewhere else	2%	0%	6%	0%	1%	4%	0%	3%	0%
	Don't Know/Refused	1%	0%	2%	0%	0%	0%	0%	1%	2%
	Total	419	26	77	153	83	70	77	156	113



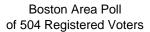


		OVERAL L	OVERAL L CITY OF BOSTON		(BOS, BRKLINE, C'BRIDGE, S'VILLE')		FAV - BAKER	FAV - WALSH	FAV - BOSTON 2024	FAV - NO BOS O'PICS
		Overall	City of Boston	Outside of Boston	Boston core	Outside of core area	Total favorable	Total favorable	Total favorable	Total favorable
UNWEIGHTED COUNT	Unweighted count	504	229	275	280	224	321	335	89	193
How closely, if at all, have you been following	Very closely	23%	25%	21%	24%	22%	27%	27%	28%	26%
news about the trial of admitted marathon	Somewhat closely	54%	47%	56%	47%	58%	54%	53%	49%	51%
bomber Dzokhar Tsarnaev?	Not too closely	17%	16%	18%	18%	17%	15%	16%	16%	18%
	Not at all closely	7%	11%	5%	11%	4%	4%	4%	7%	5%
	Don't Know/Refused	0%	0%	0%	0%	0%	0%	0%	0%	0%
	Total	504	153	351	217	287	317	327	94	169
Do you think [Tsarnaev] should be given	Death penalty	38%	27%	43%	31%	43%	43%	37%	36%	42%
the death penalty, or sentenced to life in	Life in prison	49%	62%	43%	59%	42%	44%	52%	48%	47%
prison without the possibility of parole?	Neither/depends	7%	8%	6%	6%	7%	6%	5%	3%	6%
	Don't Know/Refused	6%	3%	8%	4%	8%	7%	6%	13%	5%
	Total	504	153	351	217	287	317	327	94	169
Do you have your own car, or not?	Yes, have a car	83%	74%	87%	74%	90%	86%	84%	82%	83%
	No, do not have a car	16%	24%	12%	25%	9%	13%	16%	18%	17%
	Don't Know/Refused	1%	1%	1%	1%	1%	1%	1%	0%	%
	Total	504	153	351	217	287	317	327	94	169
Do you typically park your car	On the street	14%	33%	8%	31%	4%	12%	12%	16%	18%
	In a parking lot or garage	23%	20%	24%	21%	24%	20%	21%	20%	16%
	In a driveway	60%	43%	67%	46%	69%	64%	64%	63%	62%
	Somewhere else	2%	4%	1%	3%	1%	2%	1%	2%	1%
	Don't Know/Refused	1%	0%	1%	0%	2%	1%	2%	0%	2%
	Total	419	114	305	160	258	274	273	77	140





		OVERAL L	SUPPORT BOSTON OLYMPICS?		MBTA RATING		BAKER HANDLING OF MBTA		HANDL	LSH ING OF OW
		Overall	Support	Oppose	Excellent / good	Fair /	Approve	Disappro ve	Approve	Disappro ve
UNWEIGHTED COUNT	Unweighted count	504	174		Ü	400		144	161	56
How closely, if at all, have you been following	Very closely	23%	25%	22%	16%	25%	24%	20%	30%	
news about the trial of admitted marathon	Somewhat closely	54%	47%	58%	58%	52%	58%	48%	46%	50%
oomber Dzokhar Tsarnaev?	Not too closely	17%	18%	15%	21%	16%	14%	22%	15%	17%
	Not at all closely	7%	10%	5%	5%	7%	4%	10%	9%	17%
	Don't Know/Refused	0%	0%	0%	0%	0%	0%	0%	0%	0%
	Total	504	180	259	82	387	300	142	105	41
Do you think [Tsarnaev] should be given	Death penalty	38%	39%	38%	26%	41%	47%	24%	30%	22%
the death penalty, or sentenced to life in	Life in prison	49%	49%	50%	59%	47%	42%	66%	60%	66%
prison without the possibility of parole?	Neither/depends	7%	5%	7%	6%	6%	6%	6%	7%	9%
	Don't Know/Refused	6%	7%	5%	9%	5%	5%	4%	3%	3%
	Total	504	180	259	82	387	300	142	105	41
Do you have your own car, or not?	Yes, have a car	83%	80%	85%	71%	85%	83%	80%	75%	73%
	No, do not have a car	16%	20%	14%	28%	15%	16%	20%	24%	25%
	Don't Know/Refused	1%	%	1%	1%	1%	1%	1%	1%	2%
	Total	504	180	259	82	387	300	142	105	41
Do you typically park your car	On the street	14%	17%	14%	13%	15%	11%	19%	35%	25%
	In a parking lot or garage	23%	20%	23%	21%	23%	22%	25%	18%	24%
	In a driveway	60%	61%		64%	60%	64%	55%	42%	
	Somewhere else	2%	3%	1%	2%	2%	1%	1%	4%	
	Don't Know/Refused	1%	0%	1%	0%	1%	1%	0%	0%	0%
	Total	419	143	219	58	328	250	114	78	29





		OVERAL L	OWN	CAR?	PAR	( CAR
					On the	
		Overall	Yes	No	street	Off street
UNWEIGHTED COUNT	Unweighted count	504	415	85	76	336
How closely, if at all, have you been following	Very closely	23%	23%	24%	24%	22%
news about the trial of admitted marathon	Somewhat closely	54%	56%	39%	54%	57%
bomber Dzokhar Tsarnaev?	Not too closely	17%	16%	21%	17%	16%
	Not at all closely	7%	5%	15%	4%	5%
	Don't Know/Refused	0%	0%	0%	0%	0%
	Total	504	419	81	60	354
Do you think [Tsarnaev] should be given the death penalty, or sentenced to life in	Death penalty	38%	39%	33%	30%	41%
	Life in prison	49%	48%	58%	58%	46%
prison without the possibility of parole?	Neither/depends	7%	7%	6%	6%	6%
	Don't Know/Refused	6%	7%	3%	6%	6%
	Total	504	419	81	60	354
Do you have your own car, or not?	Yes, have a car	83%	100%	0%	100%	100%
	No, do not have a car	16%	0%	100%	0%	0%
	Don't Know/Refused	1%	0%	0%	0%	0%
	Total	504	419	81	60	354
Do you typically park your car	On the street	14%	14%	0%	100%	0%
	In a parking lot or garage	23%	23%	0%	0%	27%
	In a driveway	60%	60%	0%	0%	71%
	Somewhere else	2%	2%	0%	0%	2%
	Don't Know/Refused	1%	1%	0%	0%	0%
	Total	419	419	0	60	354

